

Contact: AARON LEAVITT Aaron.Leavitt@valpo.edu **Office:** 219.464.6953 **Cell:** 219.476.6680 www.valpoathletics.com Valpo Sports Media Relations Athletics-Recreation Center 1009 Union Street Valparaiso IN 46383

### 2013-14 Schedule and Results

| 2010      |   |                 |
|-----------|---|-----------------|
| Date      | Opponent                                    | Time/Result     |
| Oct. 26   | Hillsdale (exhibition)                      | W 69-60         |
| Nov. 2    | <b>Robert Morris (exhibition)</b>           | W 90-82         |
| Nov. 8    | Murray State                                | W 77-74         |
| Nov. 10   | North Park                                  | W 113-50        |
| Nov. 13   | at #/RV Illinois                            | L 64-52         |
| Nov. 17   | at Ohio !                                   | L 76-72         |
| Nov. 20   | at Evansville !                             | L 100-92        |
| Nov. 23   | James Madison                               | W 81-49         |
| Nov. 26   | UCF   | W 85-70         |
| Nov. 29   | Mercer !                                    | L 117-108 (3ot) |
| Nov. 30   | Cincinnati Christian !                      | W 94-58         |
| Dec. 4    | at Ball State                               | W 69-50         |
| Dec. 7    | Saint Louis                                 | L 67-65         |
| Dec. 14   | Loyola Marymount                            | W 80-73         |
| Dec. 21   | vs. Southeastern #                          | 5:30 p.m.       |
| Dec. 22   | at UCF #                                    | 1:30 p.m.       |
| Dec. 29   | at East Tennessee State                     | 3 p.m.          |
| Jan. 2    | UIC *                                       | 7:05 p.m.       |
| Jan. 4    | at Oakland *                                | 5 p.m.          |
| Jan. 10   | Wright State *                              | 8 p.m.          |
| Jan. 15   | at Detroit *                                | 6 p.m.          |
| Jan. 18   | Milwaukee *                                 | 1 p.m.          |
| Jan. 23   | at Youngstown State *                       | 6:05 p.m.       |
| Jan. 25   | at Cleveland State *                        | 1 p.m.          |
| Jan. 29   | Green Bay *                                 | 7:05 p.m.       |
| Feb. 1    | at UIC *                                    | 3 p.m.          |
| Feb. 7    | Detroit *                                   | 8 p.m.          |
| Feb. 9    | Oakland *                                   | 1:35 p.m.       |
| Feb. 15   | at Milwaukee *                              | TBD             |
| Feb. 20   | at Green Bay *                              | 7 p.m.          |
| Feb. 22   | Youngstown State *                          | 7:05 p.m.       |
| Feb. 25   | at Wright State *                           | 6 p.m.          |
| Mar. 1    | Cleveland State *                           | 1:35 p.m.       |
| Mar. 4-11 | Horizon League Championsh<br>(campus sites) | ip              |

All times Central. Home games in bold and played at Athletics-Recreation Center. ! – Ohio Classic (Campus sites) # - at Jackson Hewitt UCF Holiday Classic (Orlando, Fla.) \* - indicates Horizon League game

### Valparaiso (7-5, 0-0 Horizon) Games #13/14 Saturday, Dec. 21 - 5:30 p.m. CT - vs. Southeastern (9-2, 1-1 The Sun) Sunday, Dec. 22 - 1:30 p.m. - at UCF (6-3, 0-0 American) CFE Arena (10,000) - Orlando, Fla.

**Next Up in Crusader Basketball:** Valparaiso flies down to Orlando this weekend to take part in the Jackson Hewitt UCF Holiday Classic. The Crusaders will face off against Southeastern University Saturday evening at 5:30 p.m. CT before taking on the host Knights Sunday afternoon at 1:30 p.m.

**Last Time Out:** Facing a 10-point halftime deficit, the Valparaiso men's basketball team had little trouble rallying for a victory, taking the lead less than eight minutes into the second half and going on to an 80-73 victory over Loyola Marymount last Saturday afternoon at the ARC. The Crusaders were led by the second 30-point effort of the season from freshman Alec Peters.

**Following the Crusaders:** *Audio* - Valpo Sports Radio Network (WVUR, 95.1 FM, Valparaiso; WEFM, 95.9 FM, Michigan City; WJOB, 1230 AM, Hammond [Saturday only]) - Todd Ickow (PxP) and Aaron Leavitt(Color) *Video* - ESPN3.com [Sunday only]

Links for the audio and video, as well as live stats, will be available at ValpoAthletics.com.

**Head Coach Bryce Drew:** Bryce Drew (55-25) is in his third season at the helm of the Valparaiso men's basketball program in 2013-14. Over his first two-plus seasons, Drew has led the Crusaders to 55 victories, including a school-record 26 last season, as well as two Horizon League regular season titles and one tournament championship. The 2012 HL Coach of the Year, Drew ascended to the head coaching position on May 17, 2011 after spending six seasons as an assistant and associate head coach with the Crusaders.

**Series Notes:** Saturday marks the Crusaders' first-ever meeting against Southeastern, while Sunday's game is the fifth time Valpo will square off against UCF on the hardwood. The Crusaders own a 3-1 lead in the all-time series against the Knights, including an 85-70 victory at the ARC earlier this year. Five different Crusaders scored in double figures in that victory, led by 16 points from Alec Peters.



@ ValpoBasketball #ValpoGameday #GoValpo



Valpo Men's Basketball



Contact: AARON LEAVITT Aaron.Leavitt@valpo.edu Office: 219.464.6953 Cell: 219.476.6680 www.valpoathletics.com Valpo Sports Media Relations Athletics-Recreation Center 1009 Union Street Valparaiso IN 46383

### @ValpoBasketball...

...and the @HorizonLeague

- @ValpoBasketball has won the #HLMBB regular season title each of the last two years and claimed the tournament title last year.

- The Crusaders were picked to finish in sixth place in the league standings in 2013-14 in preseason polling.

- After having a pair of All-League honorees the last two years, Valpo was one of just two teams not to have a preseason All-League choice.

#### ...looking back at last year

- @ValpoBasketball won its first #HLMBB tournament championship last year and returned to the NCAA Tournament for the first time since 2004.

- The Crusaders claimed their second straight Horizon League regular season title in 2012-13, going 13-3 in league play.

- Valpo earned a 14 seed in the Midwest Region of the NCAA Tournament, falling to Michigan State in second round action, 65-54.

- The Crusaders set new program records for total wins (26), home wins (16) and Division I true road wins (10) last year.

Ryan Broekhoff was a First Team All-League and All-Region honoree, while Kevin Van Wijk earned Second Team honors both places.
LaVonte Dority was tabbed the Horizon League's Sixth Man of the Year.

#### ...looking ahead

@ValpoBasketball will take a break for the Christmas holiday before returning to the court next Sunday at East Tennessee State.
The Crusaders will then open the 2014 calendar year on Thursday, Jan. 2 with the #HLMBB opener at the ARC against UIC.

#### ...away from home

- @ValpoBasketball is coming off a season in which it went 10-5 in true road games - the program's first .500 season on the road since 2001-02.

- The Crusaders earned their first road win of the season in their last trip, winning at Ball State back on Dec. 4.

- The game at Ball State was Valpo's only game away from home over the span of a month.

- Saturday's game vs. Southeastern is Valpo's first neutral-site regular-season game since beating Eastern Michigan on Dec. 20, 2010.

### **30** Points, Part II

- Freshman forward Alec Peters scored 30 points for the second time this season last time out in the @ValpoBasketball win over LMU.

- Peters matched the Valpo Division I freshman scoring record he tied earlier this season, originally set by Raitis Grafs in 1999-2000.

- Peters is one of just five Crusaders (Bryce Drew, Dan Oppland, Brandon Wood, Cory Johnson) to score 30+ points multiple times in their career over the last 18 years.

- Peters is the first of that group of five to do so as a freshman.

### **Return Trip**

- Sunday's @ValpoBasketball game at UCF closes out an in-season home-and-home series against the Knights.

- The Crusaders took the first game this season, 85-70, at the ARC.

- This marks Valpo's first non-conference home-and-home series within the same season since a similar series with UCF in 2008-09.

- The home team won both matchups between the two squads that season.

#### **10 More Years**

- @ValpoBasketball announced this week that it had reached an agreement with Bryce Drew on a new, 10-year contract.

- The deal would keep Drew as the Crusaders' head coach through the 2022-23 campaign.

- Drew is one of just three coaches in #HLMBB history to win regular season titles in each of their first two seasons as a head coach.

- Drew currently sits as the fourth-winningest coach in #HLMBB history in terms of career winning percentage as well.

### **Come-From-Behind Win**

- @ValpoBasketball trailed by as many as 12 points and was down 10 at halftime before defeating Loyola Marymount last time out.

- The 12-point deficit was the largest overcome by the Crusaders since coming back from 13 down vs. Youngstown State in last year's regular season finale.

- The 10-point deficit at halftime was the most Valpo has trailed at the half in a win since being down 18 at halftime at Detroit last season.

### **Triple-Overtime Classic**

@ValpoBasketball matched the longest game in program history, going triple-overtime earlier this year in its 117-108 loss to Mercer.
The Crusaders had two previous triple-overtime games in program history: 1/28/85 vs. SW Missouri St. and 3/7/94 vs. Western Illinois.
Valpo won both its previous 3OT games, with the win over WIU coming in the Mid-Con championship game.

### **High-Scoring Affair**

- The 117-108 loss to Mercer marked a number of scoring milestones @ValpoBasketball fans haven't seen for a while.

- It was the first time both teams have reached triple figures in a Valpo game since a 103-102 win at Oakland on 12/21/10.

- It marked the most points by the Crusaders against a D-I opponent since a 118-83 victory over Chicago State on 3/3/96.

- It matched the most combined points in a Valpo game since a 121-104 victory over Wheaton on 3/1/69.

- The 108 points was the most by the Crusaders in a loss since falling at Ball State, 117-116, on 2/19/64.

### **Power Conference Win**

- @ValpoBasketball led start-to-finish in its win earlier this season over UCF, the Crusaders' first meeting against a school from the newly-formed American Athletic Conference.

- The American is currently ranked sixth in the KenPom rankings, ahead of the SEC.

- Valpo's last win over a power-conference team came at Washington in March of 2008 in the opening round of the CBI.

### Fastest to #50

- With the win over North Park, head coach Bryce Drew won his 50th game at @ValpoBasketball, needing just 70 games to get there.



Contact: AARON LEAVITT Aaron.Leavitt@valpo.edu Office: 219.464.6953 Cell: 219.476.6680 www.valpoathletics.com Valpo Sports Media Relations Athletics-Recreation Center 1009 Union Street Valparaiso IN 46383

| Horizon League Standings   |            |             |            |             |  |  |
|----------------------------|------------|-------------|------------|-------------|--|--|
| (through games of Dec. 18) |            |             |            |             |  |  |
| Horizon Overall            |            |             |            |             |  |  |
| <u>Team</u>                | <u>W-L</u> | <u>Pct.</u> | <u>W-L</u> | <u>Pct.</u> |  |  |
| Milwaukee                  | 0-0        | .000        | 9-3        | .750        |  |  |
| Green Bay                  | 0-0        | .000        | 6-3        | .667        |  |  |
| Valparaiso                 | 0-0        | .000        | 7-5        | .583        |  |  |
| Youngstown State           | 0-0        | .000        | 7-5        | .583        |  |  |
| Cleveland State            | 0-0        | .000        | 6-5        | .545        |  |  |
| Detroit                    | 0-0        | .000        | 5-7        | .417        |  |  |
| Wright State               | 0-0        | .000        | 5-7        | .417        |  |  |
| UIC                        | 0-0        | .000        | 4-6        | .400        |  |  |
| Oakland                    | 0-0        | .000        | 3-9        | .250        |  |  |

## Around the Horizon League

**Thursday, December 19** Eastern Illinois at Wright State, 6 p.m.

Friday, December 20

UIC at UC Riverside, 9 p.m.

### Saturday, December 21

Eastern Michigan at Oakland, noon Youngstown State at St. John's, 1 p.m. Fairfield at Green Bay, 1 p.m. Cleveland State at Toledo, 1 p.m. Milwaukee vs. Northwestern, 4 p.m. *Valparaiso vs. Southeastern, 5:30 p.m.* UMKC at Wright State, 6 p.m.

### Sunday, December 22

Robert Morris at Oakland, noon Detroit at Bowling Green, 1 p.m. *Valparaiso at UCF*, 1:30 p.m. Milwaukee vs. Alabama State, 3 p.m.

### Monday, December 23

LaRoche at Cleveland State, 2 p.m. UIC at Colorado State, 8 p.m.

\* - indicates Horizon League game

- Drew is the ninth coach in @ValpoBasketball history to lead the Crusaders to at least 50 victories.

- Drew became the quickest Crusader coach to 50 wins, surpassing Loren Ellis and Gene Bartow, both of whom earned it in their 79th game.

### Change to the Lineup

- @ValpoBasketball started its third different lineup of the year vs. LMU, going with Gueye, Peters, Coleman, Yeo and Dority.

- Yeo's start against the Lions was the first of his career, as he became the fourth freshman to start a game this year.

- Adekoya and Williams joined Peters, Dority and Gueye in the lineup in the six games prior to the LMU game.

- That lineup was the first 3-freshmen lineup since since Dec. 9, 2009 at Purdue (Broekhoff, Kenney, Kurth).

- The Crusaders had used a starting lineup of Dority, Coleman, Peters, Capobianco and Gueye in their first five games.

- That starting five had started just five games combined in a Valpo uniform prior to this season - Dority 4 and Capobianco 1.

### **Freshmen Getting Minutes**

- Valpo's five freshmen have combined for 45.2% of the Crusaders' total minutes played so far this season.

- Four of the five (Jubril Adekoya, Alec Peters, Lexus Williams, Clay Yeo) are averaging at least 16 minutes per game.

- The freshmen combined for just 78 minutes against Loyola Marymount last time out.

### **Connecting From Inside**

@ValpoBasketball has ranked among the top-5 in the nation in 2-point pct. each of the last 3 years, hitting above 55% all 3 years.
The Crusaders have ranked in the top-5 in the nation in 2-point pct. despite not having a starter taller than 6'8" during that stretch.
Valpo is shooting at a 54.9% clip from inside the arc through this season's first 12 games, hitting less than 50% just four times.

### Looking to Reload

@ValpoBasketball enters this season with eight newcomers after losing seven players, including six seniors, from last year's team.
In all, only 22.8% of the scoring, 27.3% of the rebounding and 24.2% of the minutes played from last year's squad return in 2013-14.
Only four players on this year's roster have played for the Crusaders, all of whom started playing for Valpo just last year.

- The 8 newcomers include 5 freshmen and 3 transfers - one eligible immediately, one eligible after sitting out and one eligible in December. - This marks the first time in the last three seasons that the Crusaders have had a true freshman play for them.

### **Media Relations Information**

Requests to cover home men's basketball games should be made through Aaron Leavitt, Assistant Director of Athletics for Media Relations, by contacting 219.464.6953 or Aaron.Leavitt@valpo.edu . Press row seating is available at the ARC for working media only. Updated statistics and notes from both schools will be available in the media room.

During the week, all player and coach interview requests should be directed to Aaron Leavitt. Media planning to attend practice should call ahead to confirm practice time. Game-day interviews prior to the contest are not permitted. Coach Drew and requested players will be available following the game in the media room.



Contact: AARON LEAVITT Aaron.Leavitt@valpo.edu Office: 219.464.6953 Cell: 219.476.6680 www.valpoathletics.com Valpo Sports Media Relations Athletics-Recreation Center 1009 Union Street Valparaiso IN 46383

### In the Crusaders' Future...

- Valpo inked a pair of Canadian guards to National Letters of Intent during the early signing period.

- Max Joseph and Tevonn Walker are currently teammates at Vanier College in the St. Laurent borough of Montreal, Quebec.

- Walker was a First Team All-RSEQ All-Star last season after averaging 16.4 ppg, while Joseph is in his first year at the school.

- Walker has been ranked among the top-10 nationally in his class by Hoopstars Canada and North Pole Hoops, while Joseph has been ranked 22nd by NPH.

#### **@SEUAthletics**

- Southeastern is currently 9-2 on the season, most recently earning a 96-89 victory over Milligan Wednesday evening.

- An up-tempo squad, the Fire enter this weekend averaging 91.2 points per game for the season.

- Senior guard Dwayne Johnson leads SEU in both scoring (21.0 ppg) and assists (5.7 apg), but missed the last game.

### @UCF\_MBasketball

- UCF enters this weekend at 6-3 on the season, with a game against Rio Grande on Saturday afternoon prior to Sunday's matchup with Valpo.

- The Knights stomped Jacksonville last time out, 104-64, led by 23 points from Tristan Spurlock.

- Calvin Newell leads four UCF players in double figures, averaging 16.6 ppg.

### **Bryce Drew**

- Bryce Drew is in his third season as head coach of @ValpoBasketball and is in his ninth season overall on the coaching staff.

- Last season, Drew guided Valpo to its second straight regular season title, its first tournament title and a school record 26 wins.

- Drew was named #HLMBB Coach of the Year in 2011-12 in his first season as head coach.

- Drew was the first Crusader men's basketball Coach of the Year since 2001-02, when dad Homer won the honor in the Mid-Con.

- Drew led the Crusaders to 22 wins and the Horizon League regular season title in his first year at the helm.

- Prior to coaching, Drew spent seven seasons playing professionally, including six seasons in the NBA.

- Drew was a two-time Mid-Con MVP in his playing days with Valparaiso, helping the team to three NCAA tournament appearances. - Drew hit "The Shot", a buzzer-beating 3-pointer in the first round of the 1998 NCAA tournament, to lift the Crusaders over Ole Miss. - "The Shot" was named one of the top-35 All-Time Madness Moments by the NCAA as part of the celebration of 75 Years of March Madness.

### #DrewFamilyDynasty

- Bryce is the third member of the Drew family to serve as head coach of @ValpoBasketball.

- Father Homer was head coach from 1988-2002, and then returned to lead Valpo from 2003-11.

- Brother Scott (current head coach of @BaylorMBB) led the Crusaders during the 2002-03 season after nine seasons as an assistant under Homer. - A Drew has been at the helm of the Crusaders for the last 25 years. #DrewFamilyDynasty - The Drew family has combined to lead @ValpoBasketball to 446

victories and 11 postseason appearances. #DrewFamilyDynasty - Overall, the trio of Drews owns 901 collegiate victories over a combined 45+ seasons of head coaching. #DrewFamilyDynasty

### #CoachesWhoCanPlay

- @ValpoBasketball boasts one of the nation's highest-scoring staffs, as a trio of coaches combined for 4,211 points during their D-I careers.

- The Crusaders' coaching staff ranks fifth in the nation for most points scored on the Division I level as players.

- Head coach Bryce Drew scored 2,142 points during his four-year career with the Crusaders.

- Assistant coach Roger Powell Jr. tallied 1,178 points during his four-year career with Illinois.

- Assistant coach Matt Lottich poured in 891 points over his fouryear career at Stanford.

- Assistant coach Luke Gore also played collegiately at NAIA Bethel [Tenn.] College.

### **LaVonte Dority**

- Dority was named the Horizon League Sixth Man of the Year last year. - Dority scored all 10 of his points as Valpo rallied in the second half last time out in the win over LMU.

- Dority tied for game-high honors against Saint Louis with 21 points, including the game-tying layup with 3.8 seconds to play.

- Dority played 52 minutes in the 30T game vs. Mercer, setting new career highs with 31 points (7-14 FG; 14-15 FT), 5 rebounds and 6 assists.

- Dority scored a team-high 20 points at Ohio.

- Dority went 7-of-8 from the floor, including five 3-pointers, for a career-best 21 points against North Park.

- Dority appeared in each of Valpo's last 25 games after becoming eligible last season, averaging 8.6 ppg, third-most on the team.

- Dority scored in double figures nine times and led Valpo in scoring on three occasions.

- Dority was named Horizon League Newcomer of the Week following a 20-point game at Missouri State in his Crusader debut.

- Dority transferred to Valpo from South Florida, where he appeared in 35 games, at the semester break in 2011-12.

### **Bobby Capobianco**

- Capobianco tallied 14 points and eight rebounds Dec. 7 against Saint Louis.

- Capobianco played 38 minutes off the bench in the 3OT game vs. Mercer, posting his first double-double with a career-high 23 points and 10 rebounds.

- Capobianco totaled 14 points, 9 rebounds, 3 blocks and 3 steals in the Crusaders' home win over UCF.

- Capobianco enters his senior year after averaging 5.9 points and 4.5 rebounds per game last year in his first season as a Crusader.

- Capobianco traveled with an Athletes in Action squad to Jamaica this past summer.

- Capobianco shot at a 55.1% clip from the field and scored in double figures six times last season.

- Capobianco was twice named Horizon League Newcomer of the Week.

- Capobianco approached a triple-double off the bench (10 pts/9 reb/9 ast) against UIC, becoming first player in NCAA to post that stat line off the bench in nearly 5 years.



Contact: AARON LEAVITT Aaron.Leavitt@valpo.edu Office: 219.464.6953 Cell: 219.476.6680 www.valpoathletics.com Valpo Sports Media Relations Athletics-Recreation Center 1009 Union Street Valparaiso IN 46383

- Capobianco played his first two seasons at Indiana and sat out the 2011-12 season after transferring to Valpo.

### Jordan Coleman

- Coleman scored 10 of his 12 points after halftime as the Crusaders rallied for a win over LMU last time out.

- Coleman scored in double figures each of Valpo's first seven games, ending the streak with a 15-point effort in the win over UCF. - Coleman came off the bench for the first time this year vs. JMU and went 6-of-7 from the floor, matching his career high with 16 points.

- Coleman led Valpo at Illinois with 15 points and eight rebounds.

- Coleman set a new career high with 16 points in season-opening win over Murray State, including a perfect 8-of-8 effort from the foul line.

- Coleman appeared in 29 games off the bench in his first season as

a Crusader, averaging 14.9 minutes and 4.4 points per game. - Coleman scored a season-high 15 points in his Crusader debut against Georgia Southern.

- Coleman was an All-Conference selection for SWIC during the 2011-12 season, finishing second on the team with 10.2 ppg.

- Coleman started his collegiate career as a freshman at Hawai'i.

### Vashil Fernandez

- Fernandez posted his first career double-double in the win over CCU, tallying 11 points and a career-best 12 rebounds.

- Fernandez led Valpo with eight rebounds and matched his career high with four blocked shots against North Park.

- Fernandez went 5-of-7 from the floor in a 14-point, 7-rebound effort off the bench in Valpo's season-opening victory over Murray State. - Fernandez played for Jamaica in its first-ever appearance at the FIBA Americas Championship in September.

- Fernandez appeared in four games, including a victory over Argentina, the world's third-ranked team.

- Fernandez also traveled with an Athletes in Action squad to New Zealand this past August.

- Fernandez made 27 appearances off the bench last season in his first season of action, totaling 30 points and 38 rebounds.

- Fernandez made his senior international debut in the summer of 2012 for Jamaica at the FIBA Centrobasket tournament.

- Fernandez helped Jamaica to a 3rd place finish, its best ever at Centrobasket.

### Moussa Gueye

- Gueye registered a career-high 13 rebounds to go with six points and four blocked shots Dec. 7 against Saint Louis.

- Gueye scored in double figures for the first time in his career with 10 points in the win over Cincinnati Christian.

- Gueye ripped down 11 rebounds in Valpo's win over James Madison.

- Gueye chipped in six points, four rebounds and a season-best four blocked shots at Evansville.

- Gueye is eligible to play immediately at Valpo as a fifth-year senior after earning his bachelor's degree from Alabama.

- Gueye started 27 games as a junior last season for the Crimson Tide, helping Alabama to 23 wins and a spot in the NIT quarterfinals.

- Gueye averaged 3.9 rebounds and 1.4 blocks per game, and posted

1.9 blocks per game within SEC play, ranking third in the league.

- Gueye appeared in 12 games for Alabama as a sophomore in 2011-

12 after recovering from an offseason injury.

- Gueye, a consensus pick as one of the top JuCo centers in the nation, was Conference Freshman of the Year at Lake Land [III.] College in 2009-10.

### **David Chadwick**

- Chadwick paced the Crusaders in scoring after missing four games, scoring 14 points on 6-of-9 shooting in the win over CCU.

- Chadwick scored nine points off the bench in the win over North Park.
- Chadwick made his regular season Crusader debut against Murray State, picking up an assist in four minutes of play.
- Chadwick is eligible to play this season after sitting out last year as
- a transfer from Rice, and has two seasons of eligibility remaining.

- Chadwick traveled with an Athletes in Action squad on a tour of Lithuania this past summer.

- Chadwick appeared in 52 games over his two seasons at Rice.

- Chadwick was a starter at Hargrave Military Academy for a squad which reached the #1 ranking nationally.

### Jubril Adekoya

- Adekoya set a new career high with 12 points and also led the Crusaders with eight boards in the win at Ball State.

- Adekoya tallied seven points and eight rebounds in the win over Cincinnati Christian.

- Adekoya hit all four of his field goal attempts from inside the arc in an eight-point effort in the home win over UCF.

- Adekoya played 14 second-half minutes at Evansville, registering four points, three rebounds and a Valpo-season best six assists.

- Adekoya knocked down all four of his field goal attempts for 11 points in win over North Park.

- Adekoya was a Third Team All-State honoree as a senior at Andrew [III.] H.S.

- Adekoya finished his career with the Thunderbolts as the program's all-time leading scorer and rebounds.

### Nick Davidson

- Davidson tallied seven points, including his first career 3-pointer, and handed out five assists in the win over Cincinnati Christian.

- Davidson debuted for Valpo against North Park, scoring five points and grabbing three rebounds.

- Davidson was named Area Player of the Year by both the NWI Times and the Post-Tribune as a senior.

- Davidson helped Andrean [Ind.] H.S. to the regional title in 2013 as a senior.

### **Alec Peters**

- Peters matched his career high with 30 points in the win over LMU last time out.

- Peters went 9-16 from the floor, including 4-7 from 3-point range, and 8-9 from the foul line.

- Peters was named #HLMBB Player of the Week by College Sports Madness and Freshman of the Week for the third time by the HL.

- Peters hit all five of his field goal attempts vs. CCU for 13 points in just 16 minutes.

- Peters totaled 22 points, nine rebounds and five assists in 49 minutes in the triple-overtime game against Mercer.

- Peters scored 30 points at Evansville, including seven 3-pointers.



## 2013-14 Crusader

# Men's Basketball Game Notes

Contact: AARON LEAVITT Aaron.Leavitt@valpo.edu **Office:** 219.464.6953 **Cell:** 219.476.6680 www.valpoathletics.com Valpo Sports Media Relations Athletics-Recreation Center 1009 Union Street Valparaiso IN 46383

- The 30 points was the most by a Crusader freshman since Raitis Grafs scored 30 against Belmont in January of 2000.

- Peters earned his second #HLMBB Freshman of the Week honor of the season for his efforts against Evansville and JMU.

- Peters posted his first career double-double at Ohio, going for 16 points and 13 rebounds.

- Peters was named #HLMBB Freshman of the Week following the opening weekend of play.

- Peters went for 12 points and tied for team-high honors with eight rebounds in the win over

Murray State to open the season.

Peters finished fifth in Illinois Mr. Basketball voting as a senior at Washington H.S.
Peters was a two-time First Team All-State honoree and led the Panthers to a spot in the regional finals as a senior.

### Lexus Williams

- Williams was named #HLMBB Freshman of the Week Dec. 2.

Williams tallied 11 points, eight rebounds, four assists and three steals in the win over CCU.
Williams set a new career high with 15 points in 51 minutes against Mercer, all of which came in the first half.

- Williams scored nine points in the first six minutes in the win over UCF, ending the night with 10 points and four assists.

- Williams earned his first career start against JMU, scoring 12 points on 5-of-7 shooting and also tallying four steals.

Williams played 29 minutes at Evansville off the bench, registering eight points and four assists.Williams dished out four assists without a turnover and also tallied a team-high four steals

in the win over North Park.

- Williams scored eight points in his Crusader debut, the season-opening win over Murray State. - Williams was an All-Conference honoree at Marist [III.] H.S. as a senior.

- Williams led Marist to regional final during his final season after helping program capture the regional championship as a junior.

| Val  | po V       | Vhen  |
|--|------------|---|
| Playing at home                            | 6-2        | Outrebounding opponents                           |
| Playing on the road                        | 1-3        | Outrebounded by opponents                         |
| Playing at a neutral site                  | 0-0        |   |
| Playing at night (5 p.m. or later local)   | 4-4        | Better FG% than opponents                         |
| Playing during the day (noon-4:59 p.m.)    | 4-4<br>3-1 | Worse FG% than opponents                          |
| Thaying during the day (noon-4.57 p.m.)    | 5-1        | Better FT% than opponents                         |
| Leading at halftime                        | 6-1        | Worse FT% than opponents                          |
| Tied at halftime                           | 0-0        |   |
| Trailing at halftime                       | 1-4        | Fewer turnovers than opponents                    |
| Playing overtime                           | 0-1        | More turnovers than opponents                     |
| Playing in November                        | 5-4        | Cooring 90 on more points                         |
| Playing in December                        | 2-1        | Scoring 80 or more points<br>Scoring 70-79 points |
| Playing in January                         | 0-0        | Scoring 60-69 points                              |
| Playing in February                        | 0-0        | Scoring less than 60 points                       |
| Playing in March                           | 0-0        | C 1   |
|  |            | Opponents score 80 or more points                 |
| Playing on Sunday                          | 1-1        | Opponents score 70-79 points                      |
| Playing on Monday                          | 0-0<br>1-0 | Opponents score 60-69 points                      |
| Playing on Tuesday<br>Playing on Wednesday | 1-0        | Opponents score less than 60 points               |
| Playing on Thursday                        | 0-0        | Game decided by 5 points or less                  |
| Playing on Friday                          | 1-1        | Game decided by 6-10 points                       |
| Playing on Saturday                        | 3-1        | Game decided by 11-15 points                      |
|  |            | Game decided by more than 15 points               |

### **Superlatives**

### **Double-Digit Scoring:**

Valpo - 42. (Dority - 10; Coleman - 8; Peters - 8; Capobianco - 4; Williams - 4; Adekoya - 2; Fernandez - 2; Yeo - 2; Chadwick - 1; Gueye - 1) Opponents - 39.

#### **Double-Digit Rebounding:**

Valpo - 5. (Gueye - 2; Capobianco - 1; Fernandez - 1; Peters - 1) Opponents - 2.

#### **Double Doubles:**

Valpo - 3. (Capobianco - 1; Fernandez - 1; Peters - 1) Opponents - 2.

### Dunks:

Valpo - 25. (Coleman - 10; Fernandez - 6; Gueye - 5; Yeo - 2; Adekoya - 1; Capobianco - 1) Opponents - 23.

### Clay Yeo

1-2

1-1

4-0

|     | - Yeo earned his first career start last time out |
|-----|---|
|     | against LMU.                                      |
| 7-2 | - Yeo tallied nine points and six rebounds off    |
| )-3 | the bench in the win at Ball State.               |
|     | - Yeo played a team-high 30 minutes in the win    |
| 5-3 | over CCU, totaling 11 points and five assists.    |
| 1-2 | - Yeo went 6-of-8 from the floor for 15 points    |
|     | and also handed out a team-best five assists      |
| 4-3 | in win over North Park.                           |
| 3-2 |   |
|     | - Yeo contributed five points, three rebounds     |
| 3-0 | and a team-best three assists in his debut        |
| 3-5 | against Murray State.                             |
|     | - Yeo was named an Indiana All-Star as a se-      |
| 5-2 | nior after earning Junior All-Star recognition    |
| 1-1 | the previous season.                              |
| 1-1 | - Yeo led Triton [Ind.] H.S. to the 1A state      |
| )-1 | championship game as a senior.                    |
|     |   |
| )-2 | Keith Carter                                      |
| 3-1 | - Carter is eligible to play this weekend for     |
| )-2 |   |
| 1-0 | the Crusaders and will have three seasons of      |
| +-0 | eligibility at Valpo.                             |
| 1.0 | - Carter transferred to Valpo from Saint Louis    |
| 1-2 | at the semester break last season.                |

at the semester break last season. - Carter was runner-up for Illinois Mr. Basket-

ball 2012 at Proviso East H.S. to Jabari Parker, who now plays for Duke.



Contact: AARON LEAVITT Aaron.Leavitt@valpo.edu **Office:** 219.464.6953 **Cell:** 219.476.6680 www.valpoathletics.com Valpo Sports Media Relations Athletics-Recreation Center 1009 Union Street Valparaiso IN 46383

## 2013-14 Valparaiso Men's Basketball Roster

| #  | Name                    | Pos. | Ht.  | Wt. | Yr.                        | Hometown/High School [Prev. School]                                       |
|----|-------------------------|------|------|-----|----------------------------|---|
| 0  | Keith Carter            | G    | 6-0  | 185 | So.*                       | Maywood, Ill./Proviso East [Saint Louis]                                  |
| 2  | Jordan Coleman          | G    | 6-5  | 190 | Sr.                        | North Hollywood, Calif./Calabasas [Southwestern Illinois College/Hawai'i] |
| 4  | LaVonte Dority          | G    | 6-1  | 200 | Sr.                        | Chicago, Ill./Foreman [USF]   |
| 5  | <b>Bobby Capobianco</b> | F    | 6-10 | 235 | $5^{\text{th}}/\text{Sr.}$ | Loveland, Ohio/Loveland [Indiana]   |
| 10 | Moussa Gueye            | С    | 7-0  | 270 | $5^{\text{th}}/\text{Sr.}$ | Thies, Senegal/[Alabama/Lake Lane (Ill.) College]                         |
| 11 | Clay Yeo                | G/F  | 6-4  | 180 | Fr.                        | Bourbon, Ind./Triton  |
| 14 | Vashil Fernandez        | F    | 6-10 | 245 | Jr.                        | Kingston, Jamaica/Princeton Day [Md.] Academy                             |
| 15 | Lexus Williams          | G    | 5-11 | 155 | Fr.                        | Chicago, Ill./Marist  |
| 22 | Nick Davidson           | G    | 6-3  | 200 | Fr.                        | Merrillville, Ind./Andrean  |
| 23 | Jubril Adekoya          | F    | 6-7  | 225 | Fr.                        | Tinley Park, Ill./Andrew  |
| 25 | Alec Peters             | F    | 6-8  | 225 | Fr.                        | Washington, Ill./Washington   |
| 32 | <b>David Chadwick</b>   | F    | 6-9  | 220 | Sr./Jr.                    | Charlotte, N.C./Hargrave Military Academy [Rice]                          |
|    | E. Victor Nickerson     | G/F  | 6-7  | 195 | Jr.^                       | Atlanta, Ga./Norcross [Charlotte]   |

\* - must sit out first semester of 2013-14 season due to NCAA transfer regulations; will have three seasons of eligibility remaining
 ^ - must sit out entire 2013-14 season due to NCAA transfer regulations; will have two seasons of eligibility remaining

### **Coaching Staff**

Head Coach: **Bryce Drew** (Valparaiso, 1998) – 3<sup>rd</sup> season Assistant Coaches: **Roger Powell Jr.** – 3<sup>rd</sup> season; **Luke Gore** – 12<sup>th</sup> season; **Matt Lottich** – 1<sup>st</sup> season Director of Basketball Operations: **Will Phipps** – 3<sup>rd</sup> season Graduate Assistant/Strength Coach: **Derek Bol** - 2<sup>nd</sup> season <u>Graduate Manager: **Ben Boggs**</u> - 1<sup>st</sup> season

## Valpo All-Time Versus UCF

| Date          | Site                     | W/L   | Score |
|---------------|--------------------------|-------|-------|
| Jan. 5, 1990  | Orlando, Fla.            | W     | 90-89 |
| Nov. 18, 2008 | Valparaiso, Ind.         | W     | 69-52 |
| Dec. 22, 2008 | Orlando, Fla.            | L     | 85-60 |
| Nov. 26, 2013 | Valparaiso, Ind.         | W     | 85-70 |
| All           | -time series: Valpo lead | s 3-1 |       |
|               | At Valpo: Valpo leads 2- |       |       |
|               | At UCF: Tied 1-1         | -     |       |
|               |                          |       |       |
|               |                          |       |       |
|               |                          |       |       |
|               |                          |       |       |
|               |                          |       |       |
|               |                          |       |       |
|               |                          |       |       |
|               |                          |       |       |
|               |                          |       |       |
|               |                          |       |       |
|               |                          |       |       |
|               |                          |       |       |

### Pronunciation Guide

Jubril Adekoya: juh-BRILL add-uh-KOY-uh LaVonte Dority: la-VON-tay Vashil Fernandez: va-SHEEL Moussa Gueye: MOO-suh GAY Clay Yeo: YO

## Among the Horizon League Leaders

| Individua               | al Leaders (within | n top 5) |       |
|-------------------------|--------------------|----------|-------|
| Bobby Capobianco        | Field Goal Pct.    | 5th      | .588  |
| Moussa Gueye            | Blocked Shots      | 2nd      | 2.2   |
| Alec Peters             | 3-Pt./Game         | 3rd      | 2.3   |
| Alec Peters             | 3-Point Pct.       | 5th      | .466  |
| Lexus Williams          | Steals             | t-5th    | 1.5   |
| Team 1                  | Leaders (within t  | op 3)    |       |
| Scoring Offense         |                    | 1st      | 82.3  |
| Scoring Margin          |                    | 1st      | +11.7 |
| Field Goal Pct.         |                    | 1st      | .492  |
| 3-Point Pct.            |                    | 1st      | .383  |
| Rebounding Offense      |                    | 1st      | 39.7  |
| Rebounding Defense      |                    | 1st      | 32.2  |
| Rebounding Margin       |                    | 1st      | +7.5  |
| Free Throw Pct.         |                    | 2nd      | .751  |
| Field Goal Pct. Defense |                    | 2nd      | .391  |
| 3-Point Pct. Defense    |                    | 3rd      | .319  |
| Blocked Shots           |                    | 3rd      | 4.8   |
| Assists                 |                    | 3rd      | 14.7  |
|                         |                    |          |       |



Contact: AARON LEAVITT Aaron.Leavitt@valpo.edu Office: 219.464.6953 Cell: 219.476.6680 www.valpoathletics.com Valpo Sports Media Relations Athletics-Recreation Center 1009 Union Street Valparaiso IN 46383



## Bryce Drew Head Coach 3rd Season 55-25 overall and at Valpo Valparaiso, 1998

Bryce Drew was named head coach of the Valparaiso men's basketball program in May of 2011.

Drew guided the Crusaders to their second straight Horizon League regular season title during the 2012-2013 season and also led Valpo to its first Horizon League Championship crown, returning the Crusaders to the NCAA Tournament for the first time since 2004 - the program's 12th postseason berth in the last 18 seasons. Along the way, Valpo won a school-record 26 games, including a

record 16 victories at the ARC and a Division I-best 10 true road victories. Drew guided four players this season who earned postseason honors from the Horizon League, including a pair of All-Region honorees in Ryan Broekhoff and Kevin Van Wijk.

Drew led Valpo to 22 victories in his rookie season at the helm of the program, including a 14-4 mark in Horizon League play to capture the league regular season title by two games. He also guided the Crusaders to the Postseason NIT. Drew was honored as the Horizon League Coach of the Year for his efforts on the bench, while he coached two First Team All-League selections in Van Wijk and Broekhoff, the latter of whom was named the league Player of the Year and an Honorable Mention All-American.

Drew, the most decorated player in Crusader men's basketball history, spent the six seasons prior to his hiring as head coach as a member of the Valparaiso coaching staff, including the previous five years as associate head coach. Drew, who helped guide Valpo through their transition into a top-ten league in the Horizon League, became just the fourth new head coach of the Crusader men's basketball program in the last 31 years.

Drew joined the Valparaiso coaching staff prior to the 2005-2006 season, and over his six seasons on the bench as an assistant/associate helped lead the Crusaders to 102 victories. With Drew on the staff, Valpo moved into the Horizon League in 2007-2008 and returned to the postseason with a trip to the College Basketball Invitational, where it won its first-round game at Washington. In his final season as associate head coach, he helped guide the Crusaders to 23 wins and a postseason berth in the CollegeInsider.com Tournament while receiving votes in the ESPN/USA Today Top 25 Coaches Poll for four consecutive weeks.

Drew has coached 13 players who have gone on to play professional basketball overseas. He has helped coach Valparaiso as it has led the Horizon League in scoring twice, while the program also set the Horizon League single-season record for 3-pointers made (330) during the 2007-2008 season. Drew was recognized among the league's and nation's top assistant coaches by Hoop Scoop and Jeff Goodman of FoxSports.com and also has been named among the Top Recruiters of Chicago by the Chicago Sun-Times.

As a student-athlete, Drew cemented himself as the best player in Valparaiso men's basketball history. Drew, who arrived at Valpo after earning Indiana Mr. Basketball honors and being named Indiana Gatorade Player of the Year in 1994, began his career by garnering Mid-Continent Conference Newcomer of the Year and Mid-Con Tournament MVP honors as a freshman. Drew, a four time All-Conference honoree, shined during the conference tournaments, earning All-Tournament Team honors each of his four seasons and picking up three Mid-Continent Conference Tournament MVP awards. He was also twice decorated as Mid-Con Most Valuable Player, one of only four players to be so honored twice in their career. Drew's career culminated as a senior by being named a Third Team All-American by the Basketball Times.

Drew led the Crusaders to four Mid-Continent Conference regular season championships, four tournament titles and three trips to the NCAA Tournament. Drew, the career leader in points (2,142), three-point field goals (364) and assists (626) at Valpo, etched his name into the American consciousness in 1998 when he hit "The Shot" in the first round of the NCAA Tournament to beat Ole Miss. The play, in which Drew caught a tip pass from teammate Bill Jenkins off a full-court feed from Jamie Sykes, won Drew an ESPY award and gave Valpo its first NCAA Tournament win in school history, propelling the Crusaders to the Sweet Sixteen.

Drew also excelled internationally during his time on the court with the Crusaders, playing for the gold-medal winning Team USA at the World University Games in 1997. Following his collegiate career, Drew again made school history when the Houston Rockets drafted him with the 16th pick in the 1998 NBA Draft, the first time a Crusader had been chosen in the first round. Drew's NBA career lasted six seasons with the Rockets, Chicago Bulls, and Charlotte and New Orleans Hornets, with his best season coming in 2000-2001 when he started 41 games for the Bulls, averaging 6.3 points and 3.9 assists per game. A prolific shooter, Drew set a Hornet record when he connected on nine consecutive three-point attempts. He competed in the postseason twice as a pro, with Houston in 1999 and with Charlotte in 2002.

Over the course of his NBA career, Drew scored over 1,000 points and made 37% of his three-point attempts. In 1999, he was honored by the NBA with the Henry P. Iba Citizen Athlete Award for sportsmanship. Drew played alongside 12 NBA All-Stars during his time in the NBA, including three players who were named among the Top 50 NBA Players of All Time. He also played under a quintet of head coaches who have combined for five NBA Championship rings. Following his six seasons in the NBA, Drew played professionally overseas for a season, playing for Reggio Calabria (Italian Serie A) and Pamesa Valencia (Spanish Liga ACB) before returning to the States to join the Crusader coaching staff.

Drew is twice a member of the Valparaiso University Hall of Fame, as he was inducted as an individual in 2003 and as part of the 1997-1998 Sweet Sixteen team in 2009. He also has been honored as one of the 150 most influential people in Valparaiso University's 150 years.

Drew graduated from Valparaiso in 1998 with a bachelor's degree in sports management and a minor in business. He and his wife Tara reside in Valparaiso.



Contact: AARON LEAVITT Aaron.Leavitt@valpo.edu Office: 219.464.6953 Cell: 219.476.6680 www.valpoathletics.com

Valpo Sports Media Relations Athletics-Recreation Center 1009 Union Street Valparaiso IN 46383

# **#2 Jordan Coleman** Guard \* 6'5" \* 190 lbs. \* Senior North Hollywood, Calif. \* Calabasas [Southwestern Illinois College/Hawai'i]



**2013-14:** Set new career high in season opener, pouring in team-high 16 points in win over Murray State Nov. 8 ... output against Racers was highlighted by 8-of-8 effort from foul line ... also matched career best with eight rebounds ... scored 14 points in Nov. 10 win over North Park, while also adding four rebounds,

three assists, two steals and two blocked shots ... led Crusaders with 15 points and eight rebounds at Illinois Nov. 13 ... went 9-of-10 from the free throw line en route to 11 points and seven rebounds at Ohio Nov. 17 ... scored 12 points at Evansville Nov. 20 ... matched career best with 16 points on 6-of-7 shooting from the field in win over James Madison Nov. 23 ... also set new career high with four assists against the Dukes ... scored 15 points, including 7-of-8 from the foul line, to help in win against UCF Nov. 26 ... played just eight minutes due to injury Nov. 29 against Mercer, missing Nov. 30 game versus Cincinnati Christian ... returned to lineup Dec. 4 at Ball State with nine points and seven rebounds ... scored 10 of his 12 points in Dec. 14 come-from-behind win over Loyola Marymount in the second half.

**2012-13:** Made his debut as a junior for the Crusaders ... appeared in 29 games off the bench for Valpo, averaging 14.9 minutes and 4.4 points per game ... debuted against Georgia Southern Nov. 19, scoring 15 points in 24 minutes ... connected on all four of his 3-point attempts against the Eagles ... also grabbed five rebounds in the season-opening win ... made first five triples of his Crsuader career ... played a season-high 27 minutes at Nebraska, scoring six points and recording six rebounds ... scored eight points in back-to-back games Nov. 18 at Kent State and Nov. 23 vs. Chicago State ... tallie season-best four steals Dec. 22 in win over Purdue Calumet ... scored 10 points in win at Murray State Dec. 29 ... approached a double-double in Horizon League victory over Cleveland State Jan. 4, ending the night with nine points and a season-best eight rebounds ... scored eight points at Youngstown State Jan. 30 ... recorded nine points and four rebounds, including three offensive, in victory against UIC Feb. 5.

Southwestern Illinois College: Played in 27 games as a sophomore at Southwestern Illinois Junior College last year ... an All-Conference honoree ... helped team to 21 victories ... finished second on the team with 10.2 points per game ... also averaged three rebounds and three assists per game.

Hawai'i: Appeared in two games off the bench for the Warriors in the 2010-2011 season.

**Prep:** Played at Calabasas High School (Calif.) ... averaged 19.8 points and 5.5 rebounds per game during senior season ... first-team All-California Interscholastic Federation honoree ... named Player of the Year by the Ventura County Coaches Association ... also named league MVP, as well as team MVP.

**Personal:** Jordan is the son of Jennifer Duren Coleman and Hugh and Tanya Coleman ... major is physical education ... born September 19, 1992.

### CAREER HIGHS (at Valpo)

|          | · · /                          |
|----------|--------------------------------|
| Points   | 16, twice (M.R. 11/23/13)      |
| Rebounds | 8, three times (M.R. 11/13/13) |
| Assists  | 4, James Madison (11/23/13)    |
| Steals   | 4, Purdue Calumet (12/22/12)   |
| Blocks   | 2, three times (M.R. 11/10/13) |
| FG Made  | 6, James Madison (11/23/13)    |
| 3PT Made | 4, Georgia Southern (11/9/12)  |
| FT Made  | 9, at Ohio (11/17/13)          |

| Points   | 16, twice (M.R. 11/23/13)   |
|----------|-----------------------------|
| Rebounds | 8, twice (M.R. 11/13/13)    |
| Assists  | 4, James Madison (11/23/13) |
| Steals   | 2, twice (M.R. 11/23/13)    |
| Blocks   | 2, North Park (11/10/13)    |
| FG Made  | 6, James Madison (11/23/13) |
| 3PT Made | 2, twice (M.R. 11/20/13)    |
| FT Made  | 9, at Ohio (11/17/13)       |



Contact: AARON LEAVITT Aaron.Leavitt@valpo.edu

Office: 219.464.6953 Cell: 219.476.6680 www.valpoathletics.com Valpo Sports Media Relations Athletics-Recreation Center 1009 Union Street Valparaiso IN 46383

# **#4 LaVonte Dority** Guard \* 6'1" \* 200 lbs. \* Senior Chicago, III. \* Foreman [USF]

2013-14: Opened season with nine-point effort in win over Murray State Nov. 8 ... scored driving layup with less than nine seconds to play to secure the victory over the Racers ... nearly perfect from the floor in Nov. 10 win over North Park, going 7-of-8 from the field, including 5-of-6 from beyond the arc for a career-high 21 points ... scored 12 points at Illinois Nov. 13 ... hit six shots from the floor and 6-of-7 from the foul line for teamhigh 20 points Nov. 17 at Ohio ... scored 17 points on 6-of-10 shooting at Evansville Nov. 20, to go with three



rebounds and three assists ... recorded 15 points and also tallied three rebounds and five assists, while also setting a new career high with three steals in Nov. 23 win over James Madison ... went perfect 7-of-7 from foul line in 12-point effort in Nov. 26 win over UCF ... set new career best with 31 points in triple-overtime game against Mercer Nov. 29 in 52 minutes of action ... tied career high with seven made field goals and smashed career best with 14 free throws against the Bears ... also set career bests with five rebounds and six assists versus Mercer ... led Crusaders with 16 points, including three 3-pointers, in Dec. 4 win at Ball State ... matched game high with 21 points on careerbest nine baskets against Saint Louis Dec. 7 ... scored 15 of his points in the second half, including game-tying layup with 3.8 seconds to play before SLU buzzer-beater ... scored all 10 of his points in the second half of come-from-behind win over Loyola Marymount Dec. 14.

2012-13: Became eligible to play for the Crusaders in Dec. 15 game at Missouri State ... appeared in each of the final 25 games of the season, making four starts ... named Horizon League Sixth Man of the Year ... earned team's Homer W. Drew Sr. Memorial Award, awarded to the team's most improved player ... averaged 8.6 points per game, third-best on the team ... scored in double figures on nine occasions and led Valpo in scoring three times, all in his first four games as a Crusader ... shot 82.7% from the free throw line on the season ... opened Crusader career with 20 point effort in win at Missouri State Dec. 15 ... connected on three 3-pointers against the Bears and also went 9-of-10 from the foul line ... named Horizon League co-Newcomer of the Week following his impressive debut ... followed with 14 points at Oakland two nights later ... scored 19 points, including a 10-of-12 mark from the free throw line, in victory over Purdue Calumet Dec. 22 ... hit all eight of his free throw attempts in 10-point effort versus Loyola Jan. 2... made a mark in his return to Chicago, scoring 18 points on 6-of-11 shooting, including three triples, in win at UIC Jan. 9 ... scored 13 points each in league games at Youngstown State (Jan. 30) and at home against UIC (Feb. 5) ... handed out season-high five assists in win over Milwaukee Feb. 1 ... tallied 12 points in front of national TV audience in BracketBusters victory against Eastern Kentucky Feb. 23 ... named the Male Newcomer of the Year for Valpo Athletics by Valparaiso's Student-Athlete Advisory Committee.

South Florida: Played in nine games, including seven starting assignments, in 2011-2012 before deciding to transfer ... averaged three points per game ... shot 45.5 percent from three-point range ... six-point, three-rebound effort against Florida Southern (Nov. 16) ... scored career-high eight points in 16 minutes against Georgia Southern (Nov. 23) ... appeared in 26 games off the bench for the Bulls as a freshman ... tallied season-high seven points against Liberty (Nov. 23) ... hauled in three rebounds against Texas Tech (Nov. 27) ... handed out four assists against Notre Dame (Feb. 12).

Prep: A product of Edwin G. Foreman High School in Chicago ... averaged 20 points, six assists and 4.8 rebounds ... earned First Team All-City honors, as well as All-Conference and All-State accolades ... helped the Hornets

| CAREE    | R HIGHS (at Valpo)             | finish 19-7 i |
|----------|--------------------------------|---------------|
| Points   | 31, Mercer (11/29/13)          | rated by      |
| Rebounds | 5, Mercer (11/29/13)           | point guard   |
| Assists  | 6, Mercer (11/29/13)           | AAU with Il   |
| Steals   | 3, James Madison (11/23/13)    |               |
| Blocks   | 1, three times (M.R. 12/14/13) | Personal: L   |
| FG Made  | 9, Saint Louis (12/7/13)       | James and T   |
| 3PT Made | 5, North Park (11/10/13)       | munication    |
| FT Made  | 14, Mercer (11/29/13)          |               |

| nish 19-7 in the Chicago Public League   |     |
|--|-----|
| ę ę                                      |     |
| .rated by ESPN as one of the top 50      | Poi |
| oint guards in the country played        | Reh |
| AU with Illinois Heat and Chicago Elite. |     |
| a to whit minors from and cineago Ente.  | Ass |
|  | Ste |
| ersonal: LaVonte is the son of Lorenzo   | Blo |
| ames and Toya Dority major is com-       | FG  |

**3P** FT

Toya Dority ... major is com-... born October 28, 1991.

| 2013-14 | SEASON | HIGHS |
|---------|--------|-------|
|---------|--------|-------|

| ints   | 31, Mercer (11/29/13)          |
|--------|--------------------------------|
| bounds | 5, Mercer (11/29/13)           |
| sists  | 6, Mercer (11/29/13)           |
| eals   | 3, James Madison (11/23/13)    |
| ocks   | 1, Loyola Marymount (12/14/13) |
| - Made | 9, Saint Louis (12/7/13)       |
| T Made | 5, North Park (11/10/13)       |
| Made   | 14, Mercer (11/29/13)          |
|        |                                |



Contact: AARON LEAVITT Aaron.Leavitt@valpo.edu Office: 219.464.6953 Cell: 219.476.6680 www.valpoathletics.com

Valpo Sports Media Relations Athletics-Recreation Center 1009 Union Street Valparaiso IN 46383

# **#5 Bobby Capobianco** Forward \* 6'10" \* 235 lbs. \* 5th/Senior Loveland, Ohio \* Loveland [Indiana]

**2013-14:** Opened season with nine-point, four-rebound effort in win over Murray State Nov. 8 ... matched career best with a pair of 3-point makes against the Racers ... went 5-of-6 from the floor for 12 points to go with four rebounds Nov. 10 in victory over North Park ... hit a pair of 3-pointers to score six points at Illinois Nov. 13 ... perfect 4-for-4 from the floor for nine points at Evansville Nov. 20 ... set a number of season highs off the bench in the win over UCF Nov. 26 ... scored 14 points on 5-of-6 shooting against the Knights while also

tallying nine rebounds, three blocks and three steals ... the three blocked shots was also a new career best ... picked up first career doubledouble while playing 38 minutes off the bench in triple-overtime game versus Mercer Nov. 29 ... scored career-high 23 points, 18 of which came after halftime, and pulled down 10 rebounds against the Bears ... set new career highs with eight baskets and seven free throws ... made all three of his field goal attempts in 8-point, 4-assist effort in just 12 minutes against Cincinnati Christian Nov. 30 ... registered 14 points and eight rebounds in Dec. 7 game against Saint Louis.

Summer of 2013: Traveled with Athletes in Action squad on trip to Jamaica.

**2012-13:** Played in 30 games in his first season as a Crusader, making one start ... averaged 5.9 points and 4.5 rebounds per game ... connected on 55.1% of his field goal attempts ... scored in double figures on six occasions ... posted double-double in his Valpo debut, scoring 10 points and grabbing a season-high 11 rebounds in win over Chicago State Nov. 23 ... became first Crusader to debut with a double-double since 2005 ... scored 10 points apiece in wins over Missouri State (Dec. 15) and IUPUI (Dec. 20) ... nearly tallied a double-double at Oakland Dec. 17, scoring nine points - including a pair of 3-pointers - and pulling down nine rebounds ... tallied eight points and nine rebounds in Horizon League win over Milwaukee Feb. 1 ... approached a triple-double in league win against UIC Feb. 5, finishing the night with 10 points, nine rebounds and nine assists ... nine assists marked by far a season-high ... became first player in NCAA to post that stat line off the bench in nearly five years ... followed up with 13 points in just 13 minutes at Cleveland State Feb. 9 ... named Horizon League co-Newcomer of the Week Feb. 11 following his previous two games ... totaled 16 points on 7-of-8 shooting to go with seven rebounds in regular season.

**2011-12:** Sat out season in accordance with NCAA transfer regulations ... retains two years of eligibility ... spent summer of 2012 traveling with U.S. Eagles men's basketball team on a tour of East Asia, averaging 17 points and nine rebounds per game.

**Indiana:** Appeared in 57 games over two seasons with the Hoosiers ... made five starts for IU as a freshman ... totaled 96 points and 112 rebounds over his two years ... set a career high as a freshman with eight points against Northwestern ... pulled down 10 rebounds in win over George Mason ... an All-Big Ten Academic Team selection

**Prep:** A four-year letterwinner with the Tigers ... earned a top-100 ranking in the Class of 2009 from ESPN.com ... finished prep career as Loveland's all-time leading scorer, rebounder and shot blocker ... named league Player of the Year as a senior ... averaged a double-double in each of his final three seasons ... played in the Ohio North/South All-Star game ... also chosen to participate in the NBA Players

### CAREER HIGHS (at Valpo)

| •••••    |                                |
|----------|--------------------------------|
| Points   | 23, Mercer (11/29/13)          |
| Rebounds | 11, Chicago State (11/23/12)   |
| Assists  | 9, UIC (2/5/13)                |
| Steals   | 3, twice (M.R. 11/26/13)       |
| Blocks   | 3, UCF (11/26/13)              |
| FG Made  | 8, Mercer (11/29/13)           |
| 3PT Made | 2, three times (M.R. 11/13/13) |
| FT Made  | 7, Mercer (11/29/13)           |

Association camp ... played AAU for prestigious Indiana Elite program, which was the national runner-up in 2008.

**Personal:** Bobby is the son of Bob and Barbara Capobianco ... graduated with a bachelor's degree in sports media journalism from Valparaiso ... working towards his master's degree in sports media ... born October 22, 1990.

| 2013-14 | SEASON | HIGHS |
|---------|--------|-------|
|---------|--------|-------|

| Points   | 23, Mercer (11/29/13)              |
|----------|------------------------------------|
| Rebounds | 10, Mercer (11/29/13)              |
| Assists  | 4, Cincinnati Christian (11/30/13) |
| Steals   | 3, UCF (11/26/13)                  |
| Blocks   | 3, UCF (11/26/13)                  |
| FG Made  | 8, Mercer (11/29/13)               |
| 3PT Made | 2, twice (M.R. 11/13/13)           |
| FT Made  | 7, Mercer (11/29/13)               |



Contact: AARON LEAVITT Aaron.Leavitt@valpo.edu Office: 219.464.6953 Cell: 219.476.6680 www.valpoathletics.com Valpo Sports Media Relations Athletics-Recreation Center 1009 Union Street Valparaiso IN 46383

# **#10 Moussa Gueye** Center \* 7'0" \* 270 lbs. \* 5th/Senior Thies, Senegal \* SEED Academy [Alabama/Lake Land (III.) College]



**2013-14:** Eligible to play immediately for Valparaiso as a graduate transfer ... has one season of eligibility remaining ... made Crusader debut Nov. 8 in the starting lineup against Murray State, tallying four points, six rebounds and two blocked shots ... scored nine points, grabbed four rebounds and blocked three shots

in just 15 minutes of action Nov. 10 in win over North Park ... followed with another three-block effort at Illinois Nov. 13, also coming up with a pair of steals ... went for seven points and five rebounds, along with two blocked shots, Nov. 17 at Ohio ... set new Crusader high with four blocked shots and also added six points and four rebounds at Evansville Nov. 20 ... pulled down 11 rebounds in win over James Madison Nov. 23, the first double-figure rebounding effort of his career ... scored eight points in win over UCF Nov. 26 ... posted six points and six rebounds before fouling out Nov. 29 against Mercer ... scored a career-high 10 points in victory against Cincinnati Christian on Nov. 30 ... blocked three shots in win at Ball State Dec. 4 ... tallied six points, tied season high with four blocked shots and set new career best with 13 rebounds versus Saint Louis Dec. 7 ... registered six points, eight rebounds and two blocks in win Dec. 14 over Loyola Marymount ... six of his eight boards against the Lions came on the offensive end.

**Alabama:** Started 27 of 36 games in his junior season of eligibility for the Crimson Tide in 2012-13 ... helped Alabama to 23 wins and a spot in the NIT quarterfinals ... averaged 3.9 rebounds and 1.4 blocks per game ... posted 1.9 blocks per game within SEC play, ranking third in the league ... blocked a season-best five shots against Kentucky ... pulled down career-high nine rebounds apiece against Lamar and Oakland ... appeared in 12 games, starting three times, in 2011-12 as a redshirt sophomore after recovering from an offseason injury ... blocked a career-best six shots in his first career start against Tennessee.

Lake Land [III.] College: Missed entire 2010-11 season due to injury ... rated as a four-star recruit by Rivals.com and a consensus pick as one of the top junior college centers in the nation ... named conference Freshman of the Year in his first season in 2009-10, averaging 10.3 points, 8.7 rebounds and 3.5 blocks per game.

**Personal:** Moussa is the son of the late Alioune Gueye and Lissoune Ly Sall ... working towards his master's degree in sports administration.

| Points          | 10, Cincinnati Christian (11/30/13) |
|-----------------|-------------------------------------|
| Rebounds        | 13, Saint Louis (12/7/13)           |
| Assists         | 2, twice (M.R. 12/7/13)             |
| Steals          | 2, three times (M.R. 11/26/13)      |
| Blocks          | 4, twice (M.R. 12/7/13)             |
| FG Made         | 4, North Park (11/10/13)            |
| <b>3PT Made</b> |                                     |
| FT Made         | 4, twice (M.R. 11/30/13)            |
|                 |                                     |



Contact: AARON LEAVITT Aaron.Leavitt@valpo.edu **Office:** 219.464.6953 **Cell:** 219.476.6680 www.valpoathletics.com

Valpo Sports Media Relations Athletics-Recreation Center 1009 Union Street Valparaiso IN 46383

# **#11 Clay Yeo** Guard/Forward \* 6'4" \* 180 lbs. \* Freshman Bourbon, Ind. \* Triton

**2013-14:** Debuted for the Crusaders Nov. 8 against Murray State, helping Valpo to win with five points, three rebounds and team-high three assists ... poured in 15 points on 6-of-8 shooting in Nov. 10 win over North Park ... also led Crusaders against the Vikings with five assists while committing just one turnover ... scored three points and grabbed four rebounds Nov. 13 at Illinois ... helped key second-half run to give Crusaders a late lead Nov. 17 at Ohio ... ended night with seven points ... went 4-of-5 from the field, including



three 3-pointers, for 11 points in team-high 30 minutes Nov. 30 in win over Cincinnati Christian ... also dished out five assists without committing a turnover in the win over the Eagles ... tallied nine points and sxi rebounds in Dec. 4 win at Ball State ... earned first career start in Dec. 14 win over Loyola Marymount.

**Prep:** A four-year letterwinner for the Trojans ... helped Triton to a berth in the Indiana 1A state championship game as a senior, tallying 26 points and six rebounds in the title game ... named an Indiana All-Star as a senior after earning a spot on the state's Junior All-Star team the previous year ... Third Team All-State honoree by the Associated Press as a senior ... also helped Triton to state title game as a sophomore ... a four-time All-Conference honoree ... ended his career as Triton's all-time leading scorer ... also earned letters in golf, tennis, track and field and volleyball ... earned a sectional championship in the high jump ... played AAU basketball for MBA Select.

Personal: Clay is the son of Russ and Jenifer Yeo ... major is sports management ... born October 9, 1994.

| 3PT Made<br>FT Made | 3, Cincinnati Christian (11/30/13)<br>3, Murray St. (11/8/13) |
|---------------------|---|
| FG Made             | 6, North Park (11/10/13)                                      |
| Blocks              | 1, Cincinnati Christian (11/30/13)                            |
| Steals              | 1, four times (M.R. 12/14/13)                                 |
| Assists             | 5, twice (M.R. 11/30/13)                                      |
| Rebounds            | 6, at Ball St. (12/4/13)                                      |
| Points              | 15, North Park (11/10/13)                                     |



Contact: AARON LEAVITT Aaron.Leavitt@valpo.edu Office: 219.464.6953 Cell: 219.476.6680 www.valpoathletics.com Valpo Sports Media Relations Athletics-Recreation Center 1009 Union Street Valparaiso IN 46383

# **#14 Vashil Fernandez** Forward \* 6'10" \* 245 lbs. \* Junior Kingston, Jamaica \* Princeton Day [Md.] Academy



**2013-14:** Set new career high with 14 points and also grabbed seven rebounds off the bench in seasonopening win over Murray State Nov. 8 ... went 5-of-7 from the floor, including a pair of dunks ... pulled down eight rebounds and matched career high with four blocked shots Nov. 10 in win over North Park ... secured five rebounds Nov. 13 at Illinois ... made four free throws and also grabbed five rebounds in 13 minutes at Ohio Nov. 17 ... picked up first career double-double in Nov. 30 win over Cincinnati Christian ... scored 11

points, including a career-best five free throws, and recorded a career-high 12 rebounds in the winning effort ... came up with a pair of huge baskets in second half of come-from-behind win over Loyola Marymount Dec. 14 ... had a dunk to give Valpo a three-point lead with eight minutes to play, and a second-chance hook shot to make it a five-point lead with six minutes.

**Summer of 2013:** Traveled with an Athletes in Action team to New Zealand in August ... played for Jamaica in its first-ever appearance at the FIBA Americas Championship in September ... appeared in four games for Jamaica ... picked up a blocked shot in win over Argentina, the world's third-ranked team ... grabbed two rebounds against eventual champions Mexico.

**2012-13:** Made 27 appearances off the bench in his first year playing for the Crusaders ... scored 30 points and grabbed 38 rebounds on the season ... averaged one blocked shot per 11 minutes of playing time ... opened Crusader career with five points, including a pair of dunks, and three rebounds in win over Georgia Southern Nov. 9 ... blocked season-high four shots in front of a national TV audience against Northern Illinois Nov. 13 ... blocked two shots in win at Kent State Nov. 18 ... grabbed five rebounds at Saint Louis Dec. 2 ... set season high with six rebounds in victory over Purdue Calumet Dec. 22, a mark he would match in just 10 minutes in BracketBusters win over Eastern Kentucky Feb. 23 ... combined to go 5-of-7 from the floor, including three dunks, in wins over Milwaukee Jan. 12 and Feb. 1 ... blocked two shots apiece in back-to-back league games against Milwaukee and UIC in early February ... named to the NABC Honors Court ... member of Horizon League Academic Honor Roll.

**Summer of 2012:** Made his senior international debut for Jamaica at the 2012 FIBA Men's Central American and Caribbean Basketball Championship (Centrobasket) ... debuted in win over U.S. Virgin Islands, grabbing a rebound in two minutes of action ... played three minutes and pulled down a board in bronze medal win against Panama, Jamaica's top-ever finish at the tournament.

2011-12: Sat out his first season at Valparaiso.

**Prep:** Concluded high school career at Princeton Day Academy in Maryland ... came on strong later in the season, posting a doubledouble over the second half of the year while also registering nearly five blocks per game ... helped Princeton Day to National Christian Schools Athletics Association (NCSAA) regional title ... previously played at Calabar H.S. in Jamaica ... averaged nearly a triple-double in points, rebounds and blocked shots ... led conference during 2009-2010 season in both rebounds and blocked shots ... one of the founding players of the Jamaica Basketball Academy ... academically, ranked first in class in both 2008-2009 and 2009-2010.

|                 | CAREER HIGHS                        | <b>Personal:</b> Vashil is the son of Sophia Gr | 201      | 3-14 SEASON HIGHS                   |
|-----------------|-------------------------------------|---|----------|-------------------------------------|
| Points          | 14, Murray St. (11/8/13)            | January 16, 1992.                               | Points   | 14, Murray St. (11/8/13)            |
| Rebounds        | 12, Cincinnati Christian (11/30/13) | January 10, 1992.                               | Rebounds | 12, Cincinnati Christian (11/30/13) |
| Assists         | 1, six times (M.R. 11/26/13)        |   | Assists  | 1, twice (M.R. 11/26/13)            |
| Steals          | 1, four times (M.R. 12/14/13)       |   | Steals   | 1, twice (M.R. 12/14/13)            |
| Blocks          | 4, twice (M.R. 11/10/13)            |   | Blocks   | 4, North Park (11/10/13)            |
| FG Made         | 5, Murray St. (11/8/13)             |   | FG Made  | 5, Murray St. (11/8/13)             |
| <b>3PT Made</b> |                                     |   | 3PT Made |                                     |
| FT Made         | 5, Cincinnati Christian (11/30/13)  |   | FT Made  | 5, Cincinnati Christian (11/30/13)  |



Contact: AARON LEAVITT Aaron.Leavitt@valpo.edu Office: 219.464.6953 Cell: 219.476.6680 www.valpoathletics.com

Valpo Sports Media Relations Athletics-Recreation Center 1009 Union Street Valparaiso IN 46383

# **#15 Lexus Williams** Guard \* 5'11" \* 155 lbs. \* Freshman Chicago, III. \* Marist

**2013-14:** Debuted for the Crusaders, playing 21 minutes off the bench in win over Murray State Nov. 8 ... finished season opener with eight points ... scored six points, led Crusaders with four steals and dished out four assists without a turnover in Nov. 10 win over North Park ... scored five points and grabbed four rebounds Nov. 13 at Illinois ... also did not commit a turnover in 26 minutes of action ... scored eight points in 29 minutes off the bench Nov. 20 at Evansville, also adding four assists ... earned first career start against

James Madison on Nov. 23, responding with 12 points (5-7 FG, 2-3 3PT) and four steals ... scored nine points in first 6:07 en route to a 10point, four-assist effort in victory over UCF Nov. 26 ... set new career high in scoring in the first half alone Nov. 29 against Mercer, eventually playing 51 minutes in the triple-overtime game and scoring 15 points ... made it four straight games in double figures in win over Cincinnati Christian Nov. 30, scoring 11 points, grabbing career-best eight rebounds and also tallying four assists and three steals ... posted nine points and four rebounds in win at Ball State Dec. 4.

**Prep:** A four-year letterwinner for the Redhawks ... earned All-Conference honors as a senior ... led Marist to regional final during his final season after helping program capture the regional championship as a junior ... set program record for assists as a senior ... named SouthtownStar Boys Basketball Player of the Week in November of 2012 after averaging better than 26 points per game in leading Marist to the District 218 tournament title ... played AAU basketball for the D-Rose All-Stars for two years after previously playing with Ferrari.

Personal: Lexus is the son of Reggie and Annetta Williams ... major is accounting ... born May 23, 1995.

| Points   | 15, Mercer (11/29/13)              |
|----------|------------------------------------|
| Rebounds | 8, Cincinnati Christian (11/30/13) |
| Assists  | 4, four times (M.R. 11/30/13)      |
| Steals   | 4, twice (M.R. 11/23/13)           |
| Blocks   | 1, twice (M.R. 12/14/13)           |
| FG Made  | 6, Mercer (11/29/13)               |
| 3PT Made | 3, Mercer (11/29/13)               |
| FT Made  | 5, Cincinnati Christian (11/30/13) |



Contact: AARON LEAVITT Aaron.Leavitt@valpo.edu Office: 219.464.6953 Cell: 219.476.6680 www.valpoathletics.com Valpo Sports Media Relations Athletics-Recreation Center 1009 Union Street Valparaiso IN 46383

# **#22 Nick Davidson** Guard \* 6'3" \* 200 lbs. \* Freshman Merrillville, Ind. \* Andrean

**2013-14:** Made his Valpo debut in Nov. 10 win over North Park ... played 15 minutes off the bench in the win over the Vikings, scoring five points and also recording three rebounds and two assists ... first career basket cracked the century mark for the Crusaders in the win ... played final six minutes in win over James Madison Nov. 23 ... saw 16 minutes of action Nov. 30 against Cincinnati Christian in win, recording seven points and five assists ... hit first career 3-pointer and was a perfect 4-of-4 from the foul line ... converted 3-point play late in win over Ball State Dec. 4.

**Prep:** A four-year letterwinner for the 59ers ... named Player of the Year by both the NWI Times and the Post-Tribune as a senior ... helped squad capture regional title in 2013 ... First Team All-Area in each of his final two seasons ... named an Indiana Junior All-Star following his junior season ... a four-time First Team All-Conference honoree ... helped Andrean earn sectional championships in each of his four seasons ... played AAU basketball for Meanstreets Basketball, along with teammate Jubril Adekoya ... Meanstreets won a number of tournaments, including adidas Invitational and Nike Best of the Midwest Tournament.

Personal: Nick is the son of Greg Davidson and Kathy Korwek ... major is nursing ... born June 22, 1994.

| Points   | 7, Cincinnati Christian (11/30/13) |
|----------|------------------------------------|
| Rebounds | 3, North Park (11/10/13)           |
| Assists  | 5, Cincinnati Christian (11/30/13) |
| Steals   | 1, North Park (11/10/13)           |
| Blocks   |                                    |
| FG Made  | 2, North Park (11/10/13)           |
| 3PT Made | 1, Cincinnati Christian (11/30/13) |
| FT Made  | 4, Cincinnati Christian (11/30/13) |
|          |                                    |



Contact: AARON LEAVITT Aaron.Leavitt@valpo.edu Office: 219.464.6953 Cell: 219.476.6680 www.valpoathletics.com

Valpo Sports Media Relations Athletics-Recreation Center 1009 Union Street Valparaiso IN 46383

# **#23 Jubril Adekoya** Forward \* 6'7" \* 225 lbs. \* Freshman Tinley Park, III. \* Andrew

**2013-14:** Debuted Nov. 8 against Murray State, playing two minutes off the bench ... nailed all four of his field goal attempts in 11-point effort in win over North Park Nov. 10 ... scored a basket late in game Nov. 13 at Illinois ... played 14 of the final 15 minutes at Evansville Nov. 20, registering four points, three rebounds and six assists without committing a turnover ... Crusaders outscored the Aces by 16 points when Adekoya was in the game ... earned first career start Nov. 23 against James Madison, scoring eight points and pulling down



four rebounds ... tallied eight points and three rebounds in victory over UCF on Nov. 26 ... scored six points Nov. 29 versus Mercer ... tallied seven points and a career-best eight rebounds Nov. 30 in win over Cincinnati Christian ... posted a new career high with 12 points on 5-of-6 shooting at Ball State Dec. 4 ... also matched career high with a game-high eight rebounds in the win over the Cardinals ... registered seven points and three rebounds against Saint Louis Dec. 7 ... scored seven points and tallied two steals in Dec. 14 win over Loyola Marymount.

**Prep:** A four-year letterwinner for the Thunderbolts ... a Third Team All-State honoree as a senior ... two-time All-Area and three-time All-Conference honoree ... finished career as school's all-time leading scorer and rebounder ... also set program records for single-game and single-season rebound totals, as well as mark for most free throws in a game and most field goals in a career ... three-time First Team All-Tournament honoree at Kankakee Holiday Tournament, earning MVP honors in 2012 ... also earned two letters in track and field, setting freshman and sophomore distance records in the discus and shot put ... played AAU basketball for Meanstreets Basketball, along with teammate Nick Davidson ... Meanstreets won a number of tournaments, including adidas Invitational and Nike Best of the Midwest Tournament.

Personal: Jubril is the son of Ade and Sade Adekoya ... major is sports management with a business minor ... born December 30, 1994.

| Points   | 12, at Ball St. (12/4/13)      |
|----------|--------------------------------|
| Rebounds | 8, twice (M.R. 12/4/13)        |
| Assists  | 6, at Evansville (11/20/13)    |
| Steals   | 2, Loyola Marymount (12/14/13) |
| Blocks   |                                |
| FG Made  | 5, at Ball St. (12/4/13)       |
| 3PT Made | 1, North Park (11/10/13)       |
| FT Made  | 5, Loyola Marymount (12/14/13) |
|          |                                |



Contact: AARON LEAVITT Aaron.Leavitt@valpo.edu **Office:** 219.464.6953 **Cell:** 219.476.6680 www.valpoathletics.com Valpo Sports Media Relations Athletics-Recreation Center 1009 Union Street Valparaiso IN 46383

# **#25 Alec Peters** Forward \* 6'8" \* 225 lbs. \* Freshman Washington, III. \* Washington

**2013-14:** Debuted Nov. 8 against Murray State with 12 points and eight rebounds ... 12 points was most by a Crusader freshman in their debut since 2008 ... was also first Crusader to start season opener as a freshman since 2008 ... scored nine points and also recorded four rebounds and three assists in win over North Park Nov. 10 ... named Horizon League Freshman of the Week for the season's opening weekend ... scored seven points and grabbed three rebounds while not committing a turnover in 30 minutes of play at Illinois Nov. 13

... posted first career double-double with 16 points and game-high 13 rebounds at Ohio Nov. 17 ... also came up with three steals against the Bobcats ... smashed career high with 30 points Nov. 20 at Evansville, going 10-of-15 from the floor, including 7-of-11 from 3-point range ... first Crusader to connect on at least seven triples since Ryan Broekhoff at Milwaukee on Jan. 12, 2013 ... 30 points was most by a Crusader freshman since Raitis Grafs scored 30 against Belmont on Jan. 10, 2000, and most by any Horizon League freshman since Ray McCallum scored 31 at Eastern Michigan on Dec. 11, 2010 ... posted 15 points in Crusaders' win over James Madison Nov. 23 ... named HL Freshman of the Week for second time following Evansville/JMU games ... led way for Valpo with 16 points, including four 3-pointers, in Nov. 26 victory over UCF ... scored 13 of his 22 points Nov. 29 against Mercer in the three overtime periods ... ended the night 8-of-17 from the floor, coming up one rebound shy of a double-double with nine boards and also adding a career-high five assists ... hit all five of his field goal attempts, including a pair of 3-pointers, for 13 points in just 16 minutes Nov. 30 against Cincinnati Christian ... posted eight points and six rebounds Dec. 7 versus Saint Louis ... scored 30 points for the second time this season in Dec. 14 win over Loyola Marymount ... went 9-of-16 from the field, including 4-of-7 from 3-point range, and 8-of-9 from the foul line to finish with 30 points ... also tied for game-high honors with eight rebounds ... became just the fifth Crusader in the last 18 years to have multiple 30-point games in a career, and the first to do so as a freshman ... honored as College Sports Madness HL Player of the Week, as well as HL Freshman of the Week from the league office for the third time.

**Prep:** A four-year letterwinner for the Panthers ... finished fifth in Illinois Mr. Basketball voting as a senior ... led Washington to 28 wins and a spot in the regional finals in his final season ... a First Team All-State selection in each of his final two seasons ... also twice earned First Team All-Conference honors ... team led squad to title at State Farm Tournament of Champions as a senior, earning tournament MVP honors ... played AAU basketball for Peoria Irish ... also earned two letters in football.

Personal: Alec is the son of Jeff and Carrie Peters ... major is sports management ... born April 13, 1995.

| Points   | 30, twice (M.R. 12/14/13)      |
|----------|--------------------------------|
| Rebounds | 13, at Ohio (11/17/13)         |
| Assists  | 5, Mercer (11/29/13)           |
| Steals   | 3, at Ohio (11/17/13)          |
| Blocks   | 1, Saint Louis (12/7/13)       |
| FG Made  | 10, at Evansville (11/20/13)   |
| 3PT Made | 7, at Evansville (11/20/13)    |
| FT Made  | 8, Loyola Marymount (12/14/13) |



Contact: AARON LEAVITT Aaron.Leavitt@valpo.edu Office: 219.464.6953 Cell: 219.476.6680 www.valpoathletics.com

Valpo Sports Media Relations Athletics-Recreation Center 1009 Union Street Valparaiso IN 46383

# **#32 David Chadwick** Forward \* 6'9" \* 220 lbs. \* Senior/Junior Charlotte, N.C. \* Hargrave Military Academy [Rice]

**2013-14:** Made his Crusader debut off the bench versus Murray State Nov. 8 ... played four minutes, dishing out one assist ... scored first basket at Valpo against North Park Nov. 10, ending night with nine points and two rebounds in 19 minutes ... knocked down 3-pointer against the Vikings as well ... after missing four

games due to injury, returned to floor Nov. 30 against Cincinnati Christian ... led Crusaders in scoring against the Eagles, scoring 14 points on 6-of-9 shooting.

Summer of 2013: Traveled with Athletes in Action squad on tour of Lithuania.

2012-13: Sat out season due to NCAA transfer regulations ... retained two seasons of eligibility.

Rice: Appeared in 52 games over his two years with the Owls.

**Prep:** Spent post-graduate season playing at Hargrave Military Academy (Chatham, Va.) prior to arriving at Rice ... started for a Wildcats squad which reached the #1 ranking nationally, finished their season 24-1 and was semifinalists at the National Prep Championships ... played his high school basketball at Charlotte Latin School ... earned a spot on the North Carolina Independent School Athletic Association All-State Team as a senior ... also earned First Team All-County honors ... averaged 19 points, 12 rebounds and four blocks per game in his final season with the Hawks ... shot 53 percent from the floor.

**Personal:** David is the son of David and Marilynn Chadwick ... married his wife, Jessie, in June of 2013 ... major is business management ... born October 29, 1989.

| Points   | 14, Cincinnati Christian (11/30/13) |
|----------|-------------------------------------|
| Rebounds | 2, twice (M.R. 11/30/13)            |
| Assists  | 2, Cincinnati Christian (11/30/13)  |
| Steals   | 1, North Park (11/10/13)            |
| Blocks   | 1, North Park (11/10/13)            |
| FG Made  | 6, Cincinnati Christian (11/30/13)  |
| 3PT Made | 1, twice (M.R. 11/30/13)            |
| FT Made  | 1, Cincinnati Christian (11/30/13)  |



Contact: AARON LEAVITT Aaron.Leavitt@valpo.edu **Office:** 219.464.6953 **Cell:** 219.476.6680 www.valpoathletics.com Valpo Sports Media Relations Athletics-Recreation Center 1009 Union Street Valparaiso IN 46383

# **#0 Keith Carter** Guard \* 6'0" \* 185 lbs. \* Sophomore Maywood, III. \* Proviso East [Saint Louis]



Sat out first semester of 2013-14 season due to NCAA transfer regulations ... is eligible to play this weekend beginning with Saturday's game against Southeastern.


**2012-13 (Saint Louis):** Appeared in three games for the Billikens as a freshman while dealing with an injury ... scored six points in 21 minutes against Eastern Illinois and three points in 14 minutes versus USC Upstate ... also saw action against Santa Clara ... transferred to Valpo prior to the start of the spring semester.

**Prep:** A four-year letterwinner for the Pirates ... runner-up for Illinois Mr. Basketball 2012 ... a first-team All-State honoree from both the Associated Press and Chicago Tribune as a senior ... helped lead Proviso East to a runner-up finish in the 4A state championship and a 32-1 record during his final season ... averaged more than 20 points and five assists per game as a senior ... earned All-Conference honors his junior and sophomore seasons ... named MVP of the Proviso West Tournament his senior year after averaging more than 17 ppg during the four-game tourney ... played AAU basketball for Next Level Performance.

Personal: Keith is the son of Keith Carter Sr. and Rosalyn Martin ... major is sports management ... born April 26, 1994.

# E. Victor Nickerson

# Guard/Forward \* 6'7" \* 195 lbs. \* Junior Atlanta, Ga. \* Norcross [Charlotte]



Must sit out the 2013-14 season due to NCAA transfer regulations ... will have two seasons of eligiblity remaining.

**Charlotte:** Appeared in 30 games for the 49ers as a sophomore in 2012-13 ... made 15 starts ... averaged 5.8 points and 2.6 rebounds per game ... scored a career-high 18 points and grabbed a career-best nine rebounds at St. Bonaventure, one of five double-figure scoring efforts on the season ... played in 30 games as a freshman in 2011-12, averaging nearly 17 minutes per game.

**Prep:** A four-year letterwinner for the Blue Devils ... led Norcross to Georgia 5A state title as a senior ... an Honorable Mention All-State selection, as well as First Team All-Metro and First Team All-County honors ... led team with 15 points in state title game victory ... also helped squad to state championship as a freshman in 2008, as well as quarterfinal appearances as a sophomore and as a junior ... appeared in ESPN's Top 100 ranking of players in his class; was ranked as 17th-best small forward in the nation.

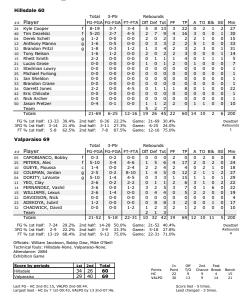
Personal: E. Victor is the son of Stephanie Nickerson ... major is digital media ... born October 27, 1992.



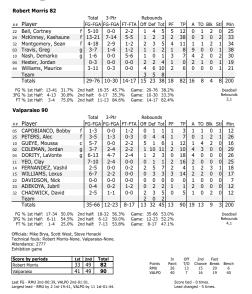
**Contact: AARON LEAVITT** Aaron.Leavitt@valpo.edu

Office: 219.464.6953 Cell: 219.476.6680 www.valpoathletics.com Valpo Sports Media Relations Athletics-Recreation Center 1009 Union Street Valparaiso IN 46383

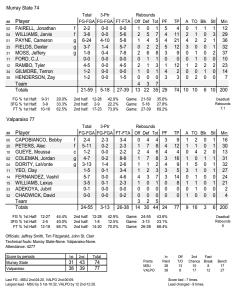
### Exhibition Game #1 Saturday, Oct. 26, 2013 Valparaiso 69, Hillsdale 60



### **Exhibition Game #2** Saturday, Nov. 2, 2013 Valparaiso 90, Robert Morris 82



### Game #1 Friday, Nov. 8, 2013 Valparaiso 77, Murray State 74



### Game #2 Sunday, Nov. 10, 2013 Valparaiso 113, North Park 50

|  |   |   | Total  | 3-Ptr   |  | Ret   | ound   | is .  |   |  |  |   |  |   |   |
|--|---|---|--|---|--|---|--|---|---|--|--|---|--|---|---|
| 12   | Player  |   | FG-FGA   | FG-FGA  | FT-FTA   | Off   | Def  |   | PF  | TP   | Α  | то  | Blk  | Sti   | Min   |
| 33   | Weaver, Aaron   | f   | 4-13   | 1-2   | 4-6  | 1   | 1  | 2   | 2   | 13   | 1  | 2   | 1  | 1   | 19  |
| 15   | Rummel, Nate  | с   | 0-1  | 0-0   | 0-2  | 1   | 3  | 4   | 2   | 0  | 0  | 1   | 0  | 0   | 19  |
| 34   | Burnett, Cameron  | g   | 0-1  | 0-1   | 0-0  | 1   | 0  | 1   | 0   | 0  | 2  | 0   | 0  | 1   | 11  |
| 21   | Hym, Ryan   | g   | 3-4  | 3-3   | 0-0  | 1   | 0  | - 1   | 2   | 9  | 1  | 2   | 0  | 0   | 17  |
| 24   | McGee, Reggie   | g   | 0-3  | 0-3   | 0-0  | 0   | 3  | 3   | 0   | 0  | 0  | 1   | 0  | 0   | 18  |
| 00   | Cobbs, T.J.   |   | 0-1  | 0-1   | 0-0  | 0   | 0  | 0   | 1   | 0  | 0  | 1   | 0  | 0   | 8   |
| 05   | Henry, Juwan  |   | 5-19   | 1-3   | 7-8  | 2   | 1  | 3   | 1   | 18   | 1  | 0   | 0  | 1   | 26  |
| 10   | Hart, Aidan   |   | 0-1  | 0-1   | 0-0  | 0   | 0  | 0   | 0   | 0  | 0  | 1   | 0  | 1   | 5   |
| 11   | Lee, JayQuan  |   | 3-5  | 0-0   | 0-0  | 1   | 3  | - 4   | 2   | 6  | 0  | 2   | 0  | 1   | 15  |
| 12   | Hutchinson, Michael   |   | 0-0  | 0-0   | 0-0  | 0   | 0  | 0   | 2   | 0  | 0  | 0   | 0  | 0   | 4   |
| 13   | McNamara, Matt  |   | 1-2  | 0-0   | 0-0  | 0   | 1  | -1  | 4   | 2  | 3  | 1   | 0  | 1   | 18  |
| 15   | Biko, Joe   |   | 0-0  | 0-0   | 0-0  | 0   | 0  | 0   |   | 0  | 0  | 0   | 0  | 0   | 7   |
| 23   | Wilson, Michael   |   | 0-3  | 0-2   | 0-0  | 0   | 0  | 0   | 1   | 0  | 0  | 1   | 0  | 0   | 7   |
| 25   | Gatz, Garrett   |   | 0-5  | 0-4   | 0-0  | 0   | 0  | 0   | 0   | 0  | 1  | 0   | 0  | 1   | 13  |
| 30   | Burt, Byron   |   | 0-2  | 0-1   | 0-0  | 0   | 0  | 0   | 4   | 0  | 0  | 1   | 1  | 0   | 7   |
| 32   | Kucera, Trent<br>Team   |   | 1-1  | 0-0   | 0-0  | 0   | 0  | 0   | 0   | 2  | 0  | 2   | 0  | 0   | 6   |
| _  | Totals  | _   | 17-61  | 5-21  | 11-16  | 4   | 13   | 24  | 22  | 50   | 9  | 17  | 2  | 7   | 200   |
|  | FG % 1st Half: 12-35 34.39  |   |  | 5-21<br>.26 19:   |  |   | 13<br>7-61   |   | 22  | 201  | 9  | 17  | 2  |   | 200   |
| Va   | lparaiso 113 • 2-0  |   |  |   |  |   |  |   |   |  |  |   |  |   |   |
|  |   |   | Total  | 3-Ptr   |  |   | ound   |   |   |  |  |   |  |   |   |
|  | Player  |   | FG-FGA   | FG-FGA  |  | Off   | Def  | Tot   |   | ТР   |  | то  |  | Stl   | Min   |
| 05   | Player<br>CAPOBIANCO, Bobby   | f   | FG-FGA<br>5-6  | FG-FGA<br>1-1   | 1-2  | Off   | Def<br>4   | Tot<br>4  | 0   | 12   | 2  | 1   | 0  | 0   | 17  |
| ##<br>05<br>25   | Player<br>CAPOBIANCO, Bobby<br>PETERS, Alec   | f   | FG-FGA<br>5-6<br>2-4   | FG-FGA<br>1-1<br>1-2  | 1-2<br>4-4   | 11O<br>0  | Def<br>4<br>4  | Tot<br>4<br>4   | 0   | 12<br>9  | 2<br>3   | 1   | 0  | 0   | 17<br>20  |
| 05<br>25   | Player<br>CAPOBIANCO, Bobby<br>PETERS, Alec<br>GUEYE, Moussa  | f   | FG-FGA<br>5-6<br>2-4<br>4-6  | FG-FGA<br>1-1<br>1-2<br>0-0   | 1-2<br>4-4<br>1-2  | 0ff<br>0<br>0   | Def<br>4<br>4<br>3   | Tot<br>4<br>4   | 0<br>0<br>4   | 12<br>9<br>9   | 2<br>3<br>0  | 1<br>1<br>1   | 003  | 010   | 17<br>20<br>15  |
| 05<br>25<br>10   | Player<br>CAPOBIANCO, Bobby<br>PETERS, Alec<br>GUEYE, Moussa<br>COLEMAN, Jordan   | f<br>c<br>g   | FG-FGA<br>5-6<br>2-4<br>4-6<br>5-8   | FG-FGA<br>1-1<br>1-2<br>0-0<br>0-1  | 1-2<br>4-4<br>1-2<br>4-4   | 0ff<br>0<br>1<br>2  | Def<br>4<br>3<br>2   | Tot<br>4<br>4<br>4  | 0<br>0<br>4<br>3  | 12<br>9<br>9<br>14   | 2<br>3<br>0<br>3   | 1<br>1<br>1   | 0<br>0<br>3<br>2   | 0<br>1<br>0<br>2  | 17<br>20<br>15<br>22  |
| 05<br>25<br>10<br>02<br>04   | Player<br>CAPOBIANCO, Bobby<br>PETERS, Alec<br>GUEYE, Moussa<br>COLEMAN, Jordan<br>DORITY, LaVonte  | f   | FG-FGA<br>5-6<br>2-4<br>4-6<br>5-8<br>7-8  | FG-FGA<br>1-1<br>1-2<br>0-0<br>0-1<br>5-6   | 1-2<br>4-4<br>1-2<br>4-4<br>2-2  | 0ff<br>0<br>1<br>2<br>0   | Def<br>4<br>3<br>2   | Tot<br>4<br>4<br>4<br>4   | 0<br>0<br>4<br>3<br>1   | 12<br>9<br>9<br>14<br>21   | 2<br>3<br>0<br>3<br>1  | 1<br>1<br>1<br>1  | 0<br>0<br>3<br>2<br>0  | 0<br>1<br>0<br>2<br>2   | 17<br>20<br>15<br>22<br>17  |
| 05<br>25<br>10<br>02<br>04<br>11   | Player<br>CAPOBIANCO, Bobby<br>PETERS, Alec<br>GUEYE, Moussa<br>COLEMAN, Jordan<br>DORITY, LaVonte<br>YEO, Clay   | f<br>c<br>g   | FG-FGA<br>5-6<br>2-4<br>4-6<br>5-8<br>7-8<br>6-8   | FG-FGA<br>1-1<br>1-2<br>0-0<br>0-1<br>5-6<br>2-3  | 1-2<br>4-4<br>1-2<br>4-4<br>2-2<br>1-1   | Off<br>0<br>1<br>2<br>0<br>0  | Def<br>4<br>3<br>2<br>1<br>2   | Tot<br>4<br>4<br>4<br>1<br>2  | 0<br>0<br>4<br>3<br>1<br>0  | 12<br>9<br>9<br>14<br>21<br>15                                       | 2<br>3<br>0<br>3<br>1<br>5   | 1<br>1<br>1<br>0  | 0<br>0<br>3<br>2<br>0<br>0   | 0<br>1<br>2<br>2<br>1   | 17<br>20<br>15<br>22<br>17<br>22  |
| 10<br>05<br>02<br>04<br>11   | Player<br>CAPOBIANCO, Bobby<br>PETERS, Alec<br>GUEYE, Moussa<br>COLEMAN, Jordan<br>DORITY, LaVonte<br>YEO, Clay<br>FERNANDEZ, Vashil  | f<br>c<br>g   | FG-FGA<br>5-6<br>2-4<br>4-6<br>5-8<br>7-8<br>6-8<br>0-0  | FG-FGA<br>1-1<br>1-2<br>0-0<br>0-1<br>5-6<br>2-3<br>0-0   | 1-2<br>4-4<br>1-2<br>4-4<br>2-2<br>1-1<br>2-2  | Off<br>0<br>1<br>2<br>0<br>0<br>1   | Def<br>4<br>3<br>2<br>1<br>2<br>7  | Tot<br>4<br>4<br>4<br>1<br>2<br>8   | 0<br>4<br>3<br>1<br>0   | 12<br>9<br>14<br>21<br>15<br>2                                       | 2<br>3<br>0<br>3<br>1<br>5   | 1<br>1<br>1<br>1<br>0<br>1<br>2   | 0<br>3<br>2<br>0<br>4  | 0<br>1<br>2<br>2<br>1<br>0  | 17<br>20<br>15<br>22<br>17<br>22<br>17<br>22  |
| ##<br>05<br>25<br>10<br>02<br>04<br>11<br>14<br>15   | Player<br>CAPOBIANCO, Bobby<br>PETERS, Alec<br>GUEYE, Moussa<br>COLEMAN, Jordan<br>DORITY, LaVonte<br>YEO, Clay<br>FERNANDEZ, Vashil<br>WILLIAMS, Lexus   | f<br>c<br>g   | FG-FGA<br>5-6<br>2-4<br>4-6<br>5-8<br>7-8<br>6-8<br>0-0<br>1-3   | FG-FGA<br>1-1<br>1-2<br>0-0<br>0-1<br>5-6<br>2-3<br>0-0<br>1-2  | 1-2<br>4-4<br>1-2<br>4-4<br>2-2<br>1-1<br>2-2<br>3-4   | Off<br>0<br>1<br>2<br>0<br>0<br>1<br>0  | Def<br>4<br>3<br>2<br>1<br>2<br>7<br>3   | Tot<br>4<br>4<br>4<br>1<br>2<br>8<br>3  | 0<br>4<br>3<br>1<br>0<br>1<br>3   | 12<br>9<br>14<br>21<br>15<br>2<br>6                                  | 2<br>3<br>0<br>3<br>1<br>5<br>1<br>4   | 1<br>1<br>1<br>0<br>1<br>2<br>0   | 0<br>3<br>2<br>0<br>0<br>4   | 0<br>1<br>2<br>2<br>1<br>0<br>4   | 17<br>20<br>15<br>22<br>17<br>22<br>16<br>22  |
| ##<br>05<br>25<br>10<br>02<br>04<br>11<br>14<br>15<br>22   | Player<br>CAPOBIANCO, Bobby<br>PETERS, Alec<br>GUEYE, Moussa<br>COLEMAN, Jordan<br>DORITY, LaVonte<br>YEO, Clay<br>YEO, Clay<br>YEO, Clay<br>YEO, Clay<br>FERNANDEZ, Vashil<br>WILLIAMS, Lexus<br>DAVIDSON, Nick  | f<br>c<br>g   | FG-FGA<br>5-6<br>2-4<br>4-6<br>5-8<br>7-8<br>6-8<br>0-0<br>1-3<br>2-3  | FG-FGA<br>1-1<br>1-2<br>0-0<br>0-1<br>5-6<br>2-3<br>0-0<br>1-2<br>0-1   | 1-2<br>4-4<br>1-2<br>4-4<br>2-2<br>1-1<br>2-2<br>3-4<br>1-1  | Off<br>0<br>1<br>2<br>0<br>0<br>1<br>0<br>1<br>0  | Def<br>4<br>3<br>2<br>1<br>2<br>7<br>3<br>2  | Tot<br>4<br>4<br>4<br>4<br>1<br>2<br>8<br>3<br>3  | 0<br>4<br>3<br>1<br>0<br>1<br>3<br>0  | 12<br>9<br>14<br>21<br>15<br>2<br>6<br>5                             | 2<br>3<br>0<br>3<br>1<br>5<br>1<br>4<br>2  | 1<br>1<br>1<br>0<br>1<br>2<br>0   | 0<br>3<br>2<br>0<br>0<br>4<br>0                                      | 0<br>1<br>2<br>2<br>1<br>0<br>4   | 17<br>20<br>15<br>22<br>17<br>22<br>16<br>22<br>15  |
| 10<br>05<br>02<br>04<br>11<br>14<br>15<br>22<br>23   | Player<br>CAPOBIANCO, Bobby<br>PETERS, Alec<br>GUEYE, Moussa<br>COLEMAN, Jordan<br>DORITY, LaVonte<br>YEO, Clay<br>FERNANDEZ, Vashil<br>WILLIAMS, Lexus<br>DAVIDSON, Nick<br>ADEKOYA, Jubril  | f<br>c<br>g   | FG-FGA<br>5-6<br>2-4<br>4-6<br>5-8<br>7-8<br>6-8<br>0-0<br>1-3   | FG-FGA<br>1-1<br>1-2<br>0-0<br>0-1<br>5-6<br>2-3<br>0-0<br>1-2  | 1-2<br>4-4<br>1-2<br>4-4<br>2-2<br>1-1<br>2-2<br>3-4   | Off<br>0<br>1<br>2<br>0<br>0<br>1<br>0  | Def<br>4<br>3<br>2<br>1<br>2<br>7<br>3   | Tot<br>4<br>4<br>4<br>4<br>1<br>2<br>8<br>3<br>3<br>2   | 0<br>4<br>3<br>1<br>0<br>1<br>3   | 12<br>9<br>14<br>21<br>15<br>2<br>6                                  | 2<br>3<br>0<br>3<br>1<br>5<br>1<br>4   | 1<br>1<br>1<br>0<br>1<br>2<br>0   | 0<br>3<br>2<br>0<br>0<br>4   | 0<br>1<br>2<br>2<br>1<br>0<br>4   | 17<br>20<br>15<br>22<br>17<br>22<br>16<br>22  |
| 10<br>05<br>02<br>04<br>11<br>14<br>15<br>22<br>23   | Player<br>CAPOBIANCO, Bobby<br>PETERS, Alec<br>GUEYE, Moussa<br>COLEMAN, Jordan<br>DORITY, LaVonte<br>YEO, Clay<br>YEO, Clay<br>YEO, Clay<br>YEO, Clay<br>FERNANDEZ, Vashil<br>WILLIAMS, Lexus<br>DAVIDSON, Nick  | f<br>c<br>g   | FG-FGA<br>5-6<br>2-4<br>4-6<br>5-8<br>7-8<br>6-8<br>0-0<br>1-3<br>2-3<br>4-4   | FG-FGA<br>1-1<br>1-2<br>0-0<br>0-1<br>5-6<br>2-3<br>0-0<br>1-2<br>0-1<br>1-2<br>0-1<br>1-2  | 1-2<br>4-4<br>1-2<br>4-4<br>2-2<br>1-1<br>2-2<br>3-4<br>1-1<br>2-5   | Off<br>0<br>1<br>2<br>0<br>0<br>1<br>0<br>1<br>0<br>1<br>0  | Def<br>4<br>3<br>2<br>1<br>2<br>7<br>3<br>2<br>2<br>2  | Tot<br>4<br>4<br>4<br>4<br>1<br>2<br>8<br>3<br>3  | 0<br>4<br>3<br>1<br>0<br>1<br>3<br>0<br>2   | 12<br>9<br>14<br>21<br>15<br>2<br>6<br>5<br>11                       | 2<br>3<br>0<br>3<br>1<br>5<br>1<br>4<br>2<br>1   | 1<br>1<br>1<br>1<br>2<br>0<br>2   | 0<br>3<br>2<br>0<br>0<br>4<br>0<br>0                                 | 0<br>1<br>2<br>2<br>1<br>0<br>4<br>1<br>0                               | 17<br>20<br>15<br>22<br>17<br>22<br>16<br>22<br>16<br>22<br>15<br>15                                    |
| ##<br>05<br>25<br>10<br>02<br>04<br>11<br>14<br>15<br>22<br>23                                     | Player<br>CAPOBIANCO, Bobby<br>PETERS, Alec<br>GUEYE, Moussa<br>COLEMAN, Jordan<br>DORITY, LaVonte<br>YEO, Clay<br>FERNANDEZ, Vashil<br>WILLIAMS, Lexus<br>DAVIDSON, Nick<br>ADEKOYA, Jubril<br>CHADWICK, David<br>Team   | f<br>c<br>g   | FG-FGA<br>5-6<br>2-4<br>4-6<br>5-8<br>7-8<br>6-8<br>0-0<br>1-3<br>2-3<br>4-4<br>4-7  | FG-FGA<br>1-1<br>1-2<br>0-0<br>0-1<br>5-6<br>2-3<br>0-0<br>1-2<br>0-1<br>1-2<br>0-1<br>1-1<br>1-1   | 1-2<br>4-4<br>1-2<br>4-4<br>2-2<br>1-1<br>2-2<br>3-4<br>1-1<br>2-5<br>0-0  | Off<br>0<br>1<br>2<br>0<br>0<br>1<br>1<br>0<br>1<br>0<br>1<br>0<br>1<br>0   | Def<br>4<br>3<br>2<br>1<br>2<br>7<br>3<br>2<br>2<br>1<br>2<br>1<br>2                                   | Tot<br>4<br>4<br>4<br>1<br>2<br>8<br>3<br>2<br>2<br>2   | 0<br>4<br>3<br>1<br>0<br>1<br>3<br>0<br>2<br>0                                      | 12<br>9<br>14<br>21<br>15<br>2<br>6<br>5<br>11<br>9                  | 2<br>3<br>0<br>3<br>1<br>5<br>1<br>4<br>2<br>1<br>1                                    | 1<br>1<br>1<br>1<br>2<br>0<br>2   | 0<br>3<br>2<br>0<br>4<br>0<br>4<br>0<br>0<br>1                       | 0<br>1<br>2<br>2<br>1<br>0<br>4<br>1<br>0                               | 1<br>2<br>1<br>2<br>1<br>2<br>1<br>2<br>1<br>2<br>1<br>1<br>2<br>1<br>1<br>1<br>1<br>1                  |
| ##<br>05<br>25<br>10<br>02<br>04<br>11<br>14<br>15<br>22<br>23<br>32                               | Player<br>CAPOBIANCO, Bobby<br>PETERS, Alec<br>GUEYE, Moussa<br>COLEVAN, Jordan<br>DORTY, LaVonte<br>YEO, Clay<br>FERNANDEZ, Vashil<br>WILLIAMS, Lexus<br>DAVIDSON, Nick<br>ADEKOYA, Jubri<br>Team<br>Todas   | f<br>9<br>9   | FG-FGA<br>5-6<br>2-4<br>4-6<br>5-8<br>7-8<br>6-8<br>0-0<br>1-3<br>2-3<br>4-4<br>4-7<br>40-57   | FG-FGA<br>1-1<br>1-2<br>0-0<br>0-1<br>5-6<br>2-3<br>0-0<br>1-2<br>0-1<br>1-1<br>1-1<br>1-1<br>12-18   | 1-2<br>4-4<br>1-2<br>4-4<br>2-2<br>1-1<br>2-2<br>3-4<br>1-1<br>2-5<br>0-0<br>21-27   | Off<br>0<br>1<br>2<br>0<br>1<br>0<br>1<br>0<br>1<br>0<br>1<br>0<br>1<br>0<br>0<br>1<br>0<br>0<br>1<br>0<br>0<br>0<br>0<br>0<br>0<br>0<br>0<br>0<br>0<br>0<br>0<br>0<br>0<br>0<br>0<br>0<br>0<br>0<br>0  | Def<br>4<br>4<br>3<br>2<br>1<br>2<br>7<br>3<br>2<br>2<br>1<br>2<br>1<br>2<br>3<br>3                    | Tot<br>4<br>4<br>4<br>4<br>4<br>1<br>2<br>8<br>3<br>3<br>2<br>2<br>2<br>2<br>39   | 0<br>4<br>3<br>1<br>0<br>1<br>3<br>0<br>2<br>0                                      | 12<br>9<br>14<br>21<br>15<br>2<br>6<br>5<br>11                       | 2<br>3<br>0<br>3<br>1<br>5<br>1<br>4<br>2<br>1   | 1<br>1<br>1<br>1<br>2<br>0<br>2   | 0<br>3<br>2<br>0<br>0<br>4<br>0<br>0                                 | 0<br>1<br>2<br>2<br>1<br>0<br>4<br>1<br>0<br>1                          | 17<br>20<br>15<br>22<br>17<br>22<br>16<br>22<br>15<br>15<br>15<br>15<br>19<br>200                       |
| ##<br>05<br>25<br>10<br>02<br>04<br>11<br>14<br>15<br>22<br>23<br>32                               | Player<br>CAPOBIANCO, Bobby<br>PETERS, Alec<br>GUEYE, Moussa<br>COLEMAN, Jordan<br>DORITY, LaVonte<br>YEO, Clay<br>FERNANDEZ, Vashil<br>WILLIAMS, Lexus<br>DAVIDSON, Nick<br>ADEKOYA, Jubril<br>CHADWICK, David<br>Team   | f<br>c<br>g<br>g  | FG-FGA<br>5-6<br>2-4<br>4-6<br>5-8<br>7-8<br>6-8<br>0-0<br>1-3<br>2-3<br>4-4<br>4-7<br>40-57<br>d half: 22   | FG-FGA<br>1-1<br>1-2<br>0-0<br>0-1<br>5-6<br>2-3<br>0-0<br>1-2<br>0-1<br>1-2<br>0-1<br>1-1<br>1-1   | 1-2<br>4-4<br>1-2<br>4-4<br>2-2<br>1-1<br>2-2<br>3-4<br>1-1<br>2-5<br>0-0<br>21-27<br>2% Gat                               | Off<br>0<br>1<br>2<br>0<br>0<br>1<br>1<br>0<br>1<br>0<br>1<br>0<br>1<br>0   | Def<br>4<br>4<br>3<br>2<br>1<br>2<br>7<br>3<br>2<br>2<br>1<br>2<br>2<br>1<br>2<br>3<br>3<br>0-57       | Tot<br>4<br>4<br>4<br>4<br>4<br>1<br>2<br>8<br>3<br>3<br>2<br>2<br>2<br>39<br>70  | 0<br>4<br>3<br>1<br>0<br>1<br>3<br>0<br>2<br>0                                      | 12<br>9<br>14<br>21<br>15<br>2<br>6<br>5<br>11<br>9                  | 2<br>3<br>0<br>3<br>1<br>5<br>1<br>4<br>2<br>1<br>1                                    | 1<br>1<br>1<br>1<br>0<br>1<br>2<br>0<br>2<br>1  | 0<br>3<br>2<br>0<br>4<br>0<br>4<br>0<br>0<br>1                       | 0<br>1<br>2<br>2<br>1<br>0<br>4<br>1<br>0<br>1                          | 17<br>20<br>15<br>22<br>17<br>22<br>16<br>22<br>15<br>15<br>15<br>19<br>200                             |
| ##<br>05<br>25<br>10<br>02<br>04<br>11<br>14<br>15<br>22<br>23<br>32                               | Player<br>CAPOBINCO Bobby<br>PLEYERS, Alec: Source<br>COLEMAN, Jondan<br>DORITY, LaVonte<br>YEO, Clay<br>FERNANDEZ, Vashi<br>WILLIAMS, Lexus<br>DAVIDSON, Nick<br>ADEKOYA, Jubril<br>CHADWICK, David<br>Team<br>Totals<br>F6% 1st Heft: 17-26 65.49   | f<br>c<br>g<br>g<br>g   | FG-FGA<br>5-6<br>2-4<br>4-6<br>5-8<br>7-8<br>6-8<br>0-0<br>1-3<br>2-3<br>4-4<br>4-7<br>40-57<br>d half: 22   | FG-FGA<br>1-1<br>1-2<br>0-0<br>0-1<br>1-2<br>0-0<br>0-1<br>1-1<br>1-1<br>1-1<br>1-1<br>12-18<br>131 74:<br>57 71:   | 1-2<br>4-4<br>1-2<br>4-4<br>2-2<br>1-1<br>2-2<br>3-4<br>1-1<br>2-5<br>0-0<br>21-27<br>2% Gat<br>3% Gat<br>3% Gat<br>3% Gat | Off<br>0<br>1<br>2<br>0<br>1<br>2<br>0<br>1<br>0<br>1<br>0<br>1<br>0<br>1<br>0<br>1<br>0<br>0<br>1<br>0<br>0<br>1<br>0<br>0<br>1<br>0<br>0<br>0<br>1<br>2<br>0<br>0<br>0<br>1<br>2<br>0<br>0<br>0<br>0  | Def<br>4<br>4<br>3<br>2<br>1<br>2<br>7<br>3<br>2<br>2<br>1<br>2<br>33<br>0-67<br>2-18                  | Tot<br>4<br>4<br>4<br>4<br>4<br>4<br>4<br>4<br>4<br>4<br>4<br>4<br>4<br>1<br>2<br>8<br>3<br>3<br>2<br>2<br>2<br>2<br>2<br>39<br>70<br>6 | 0<br>0<br>4<br>3<br>1<br>0<br>1<br>3<br>0<br>2<br>0<br>14<br>0.2%                   | 12<br>9<br>14<br>21<br>15<br>2<br>6<br>5<br>11<br>9                  | 2<br>3<br>0<br>3<br>1<br>5<br>1<br>4<br>2<br>1<br>1                                    | 1<br>1<br>1<br>1<br>0<br>1<br>2<br>0<br>2<br>1  | 0<br>3<br>2<br>0<br>4<br>0<br>4<br>0<br>0<br>1                       | 0<br>1<br>2<br>2<br>1<br>0<br>4<br>1<br>0<br>1                          | 17<br>20<br>15<br>22<br>17<br>22<br>16<br>22<br>15<br>15<br>15<br>19<br>200                             |
| ##<br>05<br>25<br>10<br>02<br>04<br>11<br>14<br>15<br>22<br>23<br>32<br>32<br>3                    | Pilayer<br>CAPOGIANCO, Bobby<br>PETERS, Ak:<br>GUEYE, Moussa<br>COLEMAN, Jondan<br>DORITY, LaVonte<br>YEO, Clay<br>PER, Nordan<br>DORITY, LaVonte<br>YEO, Clay<br>HULLIAMS, Lexus<br>DAVIDSON, Nick<br>ADEKOYA, Jubel<br>CHADWICK, David<br>Tolas<br>Tolas<br>FGN ta Hait: 17-26 65.49<br>FG % ta Hait: 17-26 65.49   | f<br>g<br>g<br>6 2n<br>6 2n<br>6 2n   | FG-FGA<br>5-6<br>2-4<br>4-6<br>5-8<br>6-8<br>0-0<br>1-3<br>2-3<br>4-4<br>4-7<br>40-57<br>d half: 22<br>d half: 11  | FG-FGA<br>1-1<br>1-2<br>0-0<br>0-1<br>1-2<br>0-0<br>0-1<br>1-1<br>1-1<br>1-1<br>1-1<br>12-18<br>131 74:<br>57 71:   | 1-2<br>4-4<br>1-2<br>4-4<br>2-2<br>1-1<br>2-2<br>3-4<br>1-1<br>2-5<br>0-0<br>21-27<br>2% Gat<br>3% Gat<br>3% Gat<br>3% Gat | Off<br>0<br>0<br>1<br>2<br>0<br>0<br>1<br>0<br>1<br>0<br>1<br>0<br>1<br>0<br>1<br>0<br>0<br>1<br>0<br>0<br>1<br>0<br>0<br>1<br>0<br>0<br>0<br>1<br>0<br>0<br>0<br>0<br>0<br>0<br>0<br>0<br>0<br>0<br>0<br>0<br>0<br>0<br>0<br>0<br>0<br>0<br>0<br>0                               | Def<br>4<br>4<br>3<br>2<br>1<br>2<br>7<br>3<br>2<br>2<br>1<br>2<br>33<br>0-67<br>2-18                  | Tot<br>4<br>4<br>4<br>4<br>4<br>4<br>4<br>4<br>4<br>4<br>4<br>4<br>4<br>1<br>2<br>8<br>3<br>3<br>2<br>2<br>2<br>2<br>2<br>39<br>70<br>6 | 0<br>0<br>4<br>3<br>1<br>0<br>1<br>3<br>0<br>2<br>0<br>14<br>0.2%<br>3.7%           | 12<br>9<br>14<br>21<br>15<br>2<br>6<br>5<br>11<br>9                  | 2<br>3<br>0<br>3<br>1<br>5<br>1<br>4<br>2<br>1<br>1                                    | 1<br>1<br>1<br>1<br>0<br>1<br>2<br>0<br>2<br>1  | 0<br>3<br>2<br>0<br>4<br>0<br>4<br>0<br>0<br>1                       | 0<br>1<br>2<br>2<br>1<br>0<br>4<br>1<br>0<br>1                          | 17<br>20<br>15<br>22<br>17<br>22<br>16<br>22<br>15<br>15<br>15<br>19<br>200                             |
| 447<br>05<br>25<br>10<br>02<br>04<br>11<br>14<br>15<br>22<br>23<br>32<br>30<br>0ffit               | Player<br>CAPOBIANCO, Bobby<br>PETERS, Alec<br>GUEYE, Moussa<br>COLEXAN, Jordan<br>DORITY, LaVonte<br>YEO, Clay<br>FERNANGEZ, Vashi<br>MAVIDSON, Nick<br>ADEKOYA, Jubri<br>CHADWICK, David<br>Team<br>Totals<br>FC % 1st Hat: 17-26<br>65 % 1st Hat: 17-26<br>65 % 1st Hat: 17-26<br>75 % 1st Hat: 17-26 % 1st  | f<br>c<br>g<br>g<br>g<br>s<br>2n<br>s<br>2n<br>r, Tyler                       | FG-FGA<br>5-6<br>2-4<br>4-6<br>5-8<br>0-0<br>1-3<br>2-3<br>4-4<br>4-7<br>40-57<br>d half: 25<br>d half: 11<br>Kumpf  | FG-FGA<br>1-1<br>1-2<br>0-0<br>0-1<br>5-6<br>2-3<br>0-0<br>1-2<br>0-1<br>1-1<br>1-2<br>1-1<br>1-2<br>1-2<br>1-2<br>1-2<br>1   | 1-2<br>4-4<br>1-2<br>2-2<br>1-1<br>2-2<br>3-4<br>1-1<br>2-5<br>0-0<br>21-27<br>2% Gau<br>3% Gau                            | Off<br>0<br>0<br>1<br>2<br>0<br>0<br>1<br>0<br>1<br>0<br>1<br>0<br>1<br>0<br>1<br>0<br>0<br>1<br>0<br>0<br>1<br>0<br>0<br>1<br>0<br>0<br>0<br>1<br>0<br>0<br>0<br>0<br>0<br>0<br>0<br>0<br>0<br>0<br>0<br>0<br>0<br>0<br>0<br>0<br>0<br>0<br>0<br>0                               | Def<br>4<br>4<br>3<br>2<br>1<br>2<br>7<br>3<br>2<br>2<br>1<br>2<br>33<br>0-67<br>2-18                  | Tot<br>4<br>4<br>4<br>4<br>4<br>4<br>4<br>4<br>4<br>4<br>4<br>4<br>4<br>1<br>2<br>8<br>3<br>3<br>2<br>2<br>2<br>2<br>2<br>39<br>70<br>6 | 0<br>0<br>4<br>3<br>1<br>0<br>1<br>3<br>0<br>2<br>0<br>14<br>0.2%<br>3.7%           | 12<br>9<br>14<br>21<br>15<br>2<br>6<br>5<br>11<br>9                  | 2<br>3<br>0<br>3<br>1<br>5<br>1<br>4<br>2<br>1<br>1                                    | 1<br>1<br>1<br>1<br>0<br>1<br>2<br>0<br>2<br>1  | 0<br>3<br>2<br>0<br>4<br>0<br>4<br>0<br>0<br>1                       | 0<br>1<br>2<br>2<br>1<br>0<br>4<br>1<br>0<br>1                          | 17<br>20<br>15<br>22<br>17<br>22<br>16<br>22<br>15<br>15<br>15<br>19<br>200                             |
| ***<br>05<br>25<br>10<br>02<br>04<br>11<br>14<br>15<br>22<br>32<br>32<br>30<br>0ffic<br>feed       | Pilayer<br>CAPOGIANCO, Bobby<br>PETERS, Ak:<br>GUEYE, Moussa<br>COLEMAN, Jondan<br>DORITY, LaVonte<br>YEO, Clay<br>PER, Nordan<br>DORITY, LaVonte<br>YEO, Clay<br>HULLIAMS, Lexus<br>DAVIDSON, Nick<br>ADEKOYA, Jubel<br>CHADWICK, David<br>Tolas<br>Tolas<br>FGN ta Hait: 17-26 65.49<br>FG % ta Hait: 17-26 65.49   | f<br>c<br>g<br>g<br>g<br>s<br>2n<br>s<br>2n<br>r, Tyler                       | FG-FGA<br>5-6<br>2-4<br>4-6<br>5-8<br>0-0<br>1-3<br>2-3<br>4-4<br>4-7<br>40-57<br>d half: 25<br>d half: 11<br>Kumpf  | FG-FGA<br>1-1<br>1-2<br>0-0<br>0-1<br>5-6<br>2-3<br>0-0<br>1-2<br>0-1<br>1-1<br>1-2<br>1-1<br>1-2<br>1-2<br>1-2<br>1-2<br>1   | 1-2<br>4-4<br>1-2<br>2-2<br>1-1<br>2-2<br>3-4<br>1-1<br>2-5<br>0-0<br>21-27<br>2% Gau<br>3% Gau                            | Off<br>0<br>0<br>1<br>2<br>0<br>0<br>1<br>0<br>1<br>0<br>1<br>0<br>1<br>0<br>1<br>0<br>0<br>1<br>0<br>0<br>1<br>0<br>0<br>1<br>0<br>0<br>0<br>1<br>0<br>0<br>0<br>0<br>0<br>0<br>0<br>0<br>0<br>0<br>0<br>0<br>0<br>0<br>0<br>0<br>0<br>0<br>0<br>0                               | Def<br>4<br>4<br>3<br>2<br>1<br>2<br>7<br>3<br>2<br>2<br>1<br>2<br>33<br>0-67<br>2-18                  | Tot<br>4<br>4<br>4<br>4<br>4<br>4<br>4<br>4<br>4<br>4<br>4<br>4<br>4<br>1<br>2<br>8<br>3<br>3<br>2<br>2<br>2<br>2<br>2<br>39<br>70<br>6 | 0<br>0<br>4<br>3<br>1<br>0<br>1<br>3<br>0<br>2<br>0<br>14<br>0.2%<br>3.7%           | 12<br>9<br>14<br>21<br>15<br>2<br>6<br>5<br>11<br>9                  | 2<br>3<br>0<br>3<br>1<br>5<br>1<br>4<br>2<br>1<br>1                                    | 1<br>1<br>1<br>1<br>0<br>1<br>2<br>0<br>2<br>1  | 0<br>3<br>2<br>0<br>4<br>0<br>4<br>0<br>0<br>1                       | 0<br>1<br>2<br>2<br>1<br>0<br>4<br>1<br>0<br>1                          | 17<br>20<br>15<br>22<br>17<br>22<br>16<br>22<br>15<br>15<br>15<br>19<br>200                             |
| 105<br>25<br>10<br>02<br>04<br>11<br>14<br>15<br>22<br>23<br>32<br>32<br>30<br>ffic<br>Soc         | Player<br>CAPOBINCD, Bobly<br>PETERS, Alle<br>GUEYE, Moussa<br>COLEMAN, Jochim<br>PETRAN, Alle<br>YEO, Clay<br>PERVANDEZ, Vashal<br>WILLIAMS, Leavis<br>DUVISON, Nick<br>ACHOW, John<br>Totals<br>Totals<br>Totals<br>Totals<br>Totals<br>Totals<br>Totals<br>Totals<br>Totals<br>Totals<br>Totals<br>Totals<br>Totals<br>Totals<br>Totals<br>Totals<br>Totals<br>Totals<br>Totals<br>Totals<br>Totals<br>Totals<br>Totals<br>Totals<br>Totals<br>Totals<br>Totals<br>Totals<br>Totals<br>Totals<br>Totals<br>Totals<br>Totals<br>Totals<br>Totals<br>Totals<br>Totals<br>Totals<br>Totals<br>Totals<br>Totals<br>Totals<br>Totals<br>Totals<br>Totals<br>Totals<br>Totals<br>Totals<br>Totals<br>Totals<br>Totals<br>Totals<br>Totals<br>Totals<br>Totals<br>Totals<br>Totals<br>Totals<br>Totals<br>Totals<br>Totals<br>Totals<br>Totals<br>Totals<br>Totals<br>Totals<br>Totals<br>Totals<br>Totals<br>Totals<br>Totals<br>Totals<br>Totals<br>Totals<br>Totals<br>Totals<br>Totals<br>Totals<br>Totals<br>Totals<br>Totals<br>Totals<br>Totals<br>Totals<br>Totals<br>Totals<br>Totals<br>Totals<br>Totals<br>Totals<br>Totals<br>Totals<br>Totals<br>Totals<br>Totals<br>Totals<br>Totals<br>Totals<br>Totals<br>Totals<br>Totals<br>Totals<br>Totals<br>Totals<br>Totals<br>Totals<br>Totals<br>Totals<br>Totals<br>Totals<br>Totals<br>Totals<br>Totals<br>Totals<br>Totals<br>Totals<br>Totals<br>Totals<br>Totals<br>Totals<br>Totals<br>Totals<br>Totals<br>Totals<br>Totals<br>Totals<br>Totals<br>Totals<br>Totals<br>Totals<br>Totals<br>Totals<br>Totals<br>Totals<br>Totals<br>Totals<br>Totals<br>Totals<br>Totals<br>Totals<br>Totals<br>Totals<br>Totals<br>Totals<br>Totals<br>Totals<br>Totals<br>Totals<br>Totals<br>Totals<br>Totals<br>Totals<br>Totals<br>Totals<br>Totals<br>Totals<br>Totals<br>Totals<br>Totals<br>Totals<br>Totals<br>Totals<br>Totals<br>Totals<br>Totals<br>Totals<br>Totals<br>Totals<br>Totals<br>Totals<br>Totals<br>Totals<br>Totals<br>Totals<br>Totals<br>Totals<br>Totals<br>Totals<br>Totals<br>Totals<br>Totals<br>Totals<br>Totals<br>Totals<br>Totals<br>Totals<br>Totals<br>Totals<br>Totals<br>Totals<br>Totals<br>Totals<br>Totals<br>Totals<br>Totals<br>Totals<br>Totals<br>Totals<br>Totals<br>Totals<br>Totals<br>Totals<br>Totals<br>Totals<br>Totals<br>Totals<br>Totals<br>Totals<br>Totals<br>Totals<br>Totals<br>Totals<br>Totals<br>Totals<br>Totals<br>Totals<br>Totals<br>Totals<br>Totals<br>Totals<br>Totals<br>Totals<br>Totals<br>Totals<br>Totals<br>Totals<br>Totals<br>Totals<br>Totals<br>Totals<br>Totals<br>Totals<br>Totals<br>Totals<br>Totals<br>Totals<br>Totals<br>Totals<br>Totals<br>Totals<br>Totals<br>Totals<br>Totals<br>Totals<br>Totals<br>Totals<br>Totals<br>Totals<br>Totals<br>Totals<br>Totals<br>Totals<br>Totals<br>Totals<br>Totals<br>Totals<br>Totals<br>Totals<br>Totals<br>Totals<br>Totals<br>Totals<br>Totals<br>Totals<br>Totals<br>Totals<br>Totals<br>Totals<br>Totals<br>Totals<br>Total | f<br>c<br>g<br>g<br>g<br>6 2n<br>6 2n<br>6 2n<br>6 2n<br>7, Tyler<br>alparait | FG-FGA<br>5-6<br>2-4<br>4-6<br>5-8<br>7-8<br>6-8<br>7-8<br>6-8<br>7-8<br>6-8<br>7-8<br>6-8<br>7-8<br>6-8<br>7-8<br>6-8<br>7-8<br>4-4<br>4-7<br>40-57<br>d half: 22<br>d half: 11<br>Kumpf<br>so-COLEN<br>2nd T       | FG-FGA<br>1-1<br>1-2<br>0-0<br>0-1<br>5-6<br>2-3<br>0-0<br>1-2<br>0-1<br>1-1<br>1-1<br>1-1<br>1-1<br>1-1<br>1-2<br>0-0<br>1-2<br>0-1<br>1-2<br>0-1<br>1-2<br>0-1<br>1-2<br>0-1<br>1-2<br>0-1<br>1-2<br>0-1<br>1-2<br>0-1<br>1-2<br>0-1<br>1-2<br>0-1<br>1-2<br>0-1<br>1-2<br>0-1<br>1-2<br>0-1<br>1-2<br>0-1<br>1-2<br>0-1<br>1-2<br>0-1<br>1-2<br>0-1<br>1-2<br>0-1<br>1-2<br>0-1<br>1-2<br>0-1<br>1-2<br>0-1<br>1-2<br>0-1<br>1-2<br>0-1<br>1-2<br>0-1<br>1-2<br>0-1<br>1-1<br>1-1<br>1-1<br>1-1<br>1-1<br>1-1<br>1-1 | 1-2<br>4-4<br>1-2<br>2-2<br>1-1<br>2-2<br>3-4<br>1-1<br>2-5<br>0-0<br>21-27<br>2% Gau<br>3% Gau                            | Off<br>0<br>1<br>2<br>0<br>0<br>1<br>1<br>0<br>0<br>1<br>0<br>1<br>0<br>1<br>0<br>1<br>0<br>1<br>0<br>0<br>1<br>1<br>0<br>0<br>1<br>1<br>0<br>0<br>0<br>1<br>2<br>0<br>0<br>0<br>1<br>2<br>0<br>0<br>0<br>1<br>1<br>2<br>0<br>0<br>0<br>1<br>1<br>2<br>0<br>0<br>0<br>0           | Def<br>4<br>4<br>3<br>2<br>1<br>2<br>7<br>3<br>2<br>2<br>1<br>2<br>3<br>3<br>0-57<br>2-18<br>1-27<br>  | Tot<br>4<br>4<br>4<br>4<br>1<br>2<br>8<br>3<br>3<br>2<br>2<br>2<br>2<br>39<br>7/<br>6/<br>7/  | 0<br>4<br>3<br>1<br>0<br>1<br>3<br>0<br>2<br>0<br>14<br>3.7%<br>7.8%                | 12<br>9<br>9<br>14<br>21<br>15<br>2<br>6<br>5<br>11<br>9<br>113      | 2<br>3<br>0<br>3<br>1<br>5<br>1<br>4<br>2<br>1<br>1<br>1<br>2<br>3                     | 1<br>1<br>1<br>0<br>0<br>2<br>1<br>10<br>20<br>2<br>1<br>2<br>10  | 0<br>0<br>3<br>2<br>0<br>0<br>4<br>0<br>0<br>0<br>1<br>1<br>10       | 0<br>1<br>2<br>2<br>2<br>1<br>0<br>4<br>1<br>0<br>1<br>1<br>2<br>5<br>F | 17<br>200<br>15<br>22<br>17<br>22<br>16<br>22<br>15<br>15<br>15<br>19<br>200<br>Deaths<br>sebour<br>4,1 |
| 105<br>25<br>10<br>02<br>04<br>11<br>14<br>15<br>22<br>23<br>32<br>32<br>30<br>ffic<br>Soc         | Player           CAPOBIANCO, Bobby           PETERS, Alec           GOTTER, Musses           GOTTER, Musses           DORTY, LaVorine           YEO, Clay           FERMANCE, Vasial           DAVIDSON, Nick           DEKOYA, Jubril           CHADWICK, David           FG % tar Hat: 71-26           FG % tar Hat: 71-26           FG % tar Hat: 71-28           Star Labet: 75-30           Davidsi: Judf Bodekare, Rob Kruge           Initiantic: 1644   | f<br>c<br>g<br>g<br>g<br>g<br>g<br>s<br>c<br>n<br>r, Tyler<br>r, Tyler<br>32  | FG-FGA<br>5-6<br>2-4<br>4-6<br>5-8<br>7-8<br>6-8<br>6-8<br>6-8<br>0-0<br>1-3<br>2-3<br>4-4<br>4-7<br>40-57<br>40-57<br>d half: 22<br>d half: 11<br>Kumpf<br>so-COLEN<br>2-2<br>2-2<br>18                             | FG-FGA<br>1-1<br>1-2<br>0-0<br>0-1<br>5-6<br>2-3<br>0-0<br>1-2<br>0-1<br>1-1<br>1-1<br>1-1<br>12-18<br>i-31<br>74.1<br>5-7<br>71.1<br>i-5<br>73.3<br>IAN, Jordan<br>50<br>50  | 1-2<br>4-4<br>1-2<br>2-2<br>1-1<br>2-2<br>3-4<br>1-1<br>2-5<br>0-0<br>21-27<br>2% Gau<br>3% Gau                            | Off<br>0<br>1<br>2<br>0<br>0<br>1<br>2<br>0<br>0<br>1<br>2<br>0<br>0<br>1<br>1<br>0<br>0<br>1<br>1<br>0<br>0<br>1<br>1<br>0<br>0<br>1<br>1<br>0<br>0<br>1<br>1<br>2<br>0<br>0<br>0<br>1<br>1<br>2<br>0<br>0<br>0<br>1<br>1<br>2<br>0<br>0<br>0<br>1<br>1<br>2<br>0<br>0<br>0<br>0 | Def<br>4<br>4<br>2<br>1<br>2<br>7<br>3<br>2<br>2<br>1<br>2<br>3<br>3<br>0-57<br>2-18<br>1-27<br>Point: | Tot<br>4<br>4<br>4<br>4<br>1<br>2<br>8<br>3<br>3<br>2<br>2<br>2<br>2<br>39<br>7/<br>6/<br>7/  | 0<br>4<br>3<br>1<br>0<br>1<br>3<br>0<br>2<br>0<br>14<br>3.7%<br>7.8%<br>In<br>Paint | 12<br>9<br>9<br>14<br>21<br>15<br>2<br>6<br>5<br>5<br>11<br>9<br>113 | 2<br>3<br>1<br>5<br>1<br>4<br>2<br>1<br>1<br>2<br>3<br>7<br>5<br>1<br>4<br>2<br>2<br>3 | 1<br>1<br>1<br>1<br>2<br>0<br>0<br>2<br>1<br>1<br>10<br>2<br>2<br>1<br>10<br>2<br>2<br>10<br>2<br>2<br>10<br>2<br>2<br>10<br>2<br>2<br>10<br>2<br>2<br>10<br>2<br>2<br>10<br>10<br>10<br>10<br>10<br>10<br>10<br>10<br>10<br>10<br>10<br>10<br>10 | 0<br>0<br>3<br>2<br>0<br>0<br>4<br>0<br>0<br>1<br>10<br>Fi<br>8<br>8 | 0<br>1<br>2<br>2<br>2<br>1<br>0<br>4<br>1<br>0<br>1<br>1<br>12<br>F     | 17<br>20<br>15<br>22<br>17<br>22<br>16<br>22<br>15<br>15<br>15<br>19<br>200                             |
| ##<br>05<br>25<br>10<br>02<br>04<br>11<br>14<br>15<br>22<br>32<br>32<br>33<br>0ffic<br>Ted<br>Atte | Player<br>CAPOBINCD, Bobly<br>PETERS, Alle<br>GUEYE, Moussa<br>COLEMAN, Jochim<br>PETRAN, Alle<br>YEO, Clay<br>PERVANDEZ, Vashal<br>WILLIAMS, Leavis<br>DUVISON, Nick<br>ACHOW, John<br>Totals<br>Totals<br>Totals<br>Totals<br>Totals<br>Totals<br>Totals<br>Totals<br>Totals<br>Totals<br>Totals<br>Totals<br>Totals<br>Totals<br>Totals<br>Totals<br>Totals<br>Totals<br>Totals<br>Totals<br>Totals<br>Totals<br>Totals<br>Totals<br>Totals<br>Totals<br>Totals<br>Totals<br>Totals<br>Totals<br>Totals<br>Totals<br>Totals<br>Totals<br>Totals<br>Totals<br>Totals<br>Totals<br>Totals<br>Totals<br>Totals<br>Totals<br>Totals<br>Totals<br>Totals<br>Totals<br>Totals<br>Totals<br>Totals<br>Totals<br>Totals<br>Totals<br>Totals<br>Totals<br>Totals<br>Totals<br>Totals<br>Totals<br>Totals<br>Totals<br>Totals<br>Totals<br>Totals<br>Totals<br>Totals<br>Totals<br>Totals<br>Totals<br>Totals<br>Totals<br>Totals<br>Totals<br>Totals<br>Totals<br>Totals<br>Totals<br>Totals<br>Totals<br>Totals<br>Totals<br>Totals<br>Totals<br>Totals<br>Totals<br>Totals<br>Totals<br>Totals<br>Totals<br>Totals<br>Totals<br>Totals<br>Totals<br>Totals<br>Totals<br>Totals<br>Totals<br>Totals<br>Totals<br>Totals<br>Totals<br>Totals<br>Totals<br>Totals<br>Totals<br>Totals<br>Totals<br>Totals<br>Totals<br>Totals<br>Totals<br>Totals<br>Totals<br>Totals<br>Totals<br>Totals<br>Totals<br>Totals<br>Totals<br>Totals<br>Totals<br>Totals<br>Totals<br>Totals<br>Totals<br>Totals<br>Totals<br>Totals<br>Totals<br>Totals<br>Totals<br>Totals<br>Totals<br>Totals<br>Totals<br>Totals<br>Totals<br>Totals<br>Totals<br>Totals<br>Totals<br>Totals<br>Totals<br>Totals<br>Totals<br>Totals<br>Totals<br>Totals<br>Totals<br>Totals<br>Totals<br>Totals<br>Totals<br>Totals<br>Totals<br>Totals<br>Totals<br>Totals<br>Totals<br>Totals<br>Totals<br>Totals<br>Totals<br>Totals<br>Totals<br>Totals<br>Totals<br>Totals<br>Totals<br>Totals<br>Totals<br>Totals<br>Totals<br>Totals<br>Totals<br>Totals<br>Totals<br>Totals<br>Totals<br>Totals<br>Totals<br>Totals<br>Totals<br>Totals<br>Totals<br>Totals<br>Totals<br>Totals<br>Totals<br>Totals<br>Totals<br>Totals<br>Totals<br>Totals<br>Totals<br>Totals<br>Totals<br>Totals<br>Totals<br>Totals<br>Totals<br>Totals<br>Totals<br>Totals<br>Totals<br>Totals<br>Totals<br>Totals<br>Totals<br>Totals<br>Totals<br>Totals<br>Totals<br>Totals<br>Totals<br>Totals<br>Totals<br>Totals<br>Totals<br>Totals<br>Totals<br>Totals<br>Totals<br>Totals<br>Totals<br>Totals<br>Totals<br>Totals<br>Totals<br>Totals<br>Totals<br>Totals<br>Totals<br>Totals<br>Totals<br>Totals<br>Totals<br>Totals<br>Totals<br>Totals<br>Totals<br>Totals<br>Totals<br>Totals<br>Totals<br>Totals<br>Totals<br>Totals<br>Totals<br>Totals<br>Totals<br>Totals<br>Totals<br>Totals<br>Totals<br>Totals<br>Totals<br>Totals<br>Totals<br>Totals<br>Totals<br>Totals<br>Totals<br>Totals<br>Totals<br>Totals<br>Totals<br>Totals<br>Totals<br>Totals<br>Totals<br>Total | f<br>c<br>g<br>g<br>g<br>6 2n<br>6 2n<br>6 2n<br>6 2n<br>7, Tyler<br>alparait | FG-FGA<br>5-6<br>2-4<br>4-6<br>5-8<br>7-8<br>6-8<br>7-8<br>6-8<br>7-8<br>6-8<br>7-8<br>6-8<br>7-8<br>6-8<br>7-8<br>6-8<br>7-8<br>4-4<br>4-7<br>40-57<br>d half: 22<br>d half: 11<br>Kumpf<br>so-COLEN<br>2nd T<br>18 | FG-FGA<br>1-1<br>1-2<br>0-0<br>0-1<br>5-6<br>2-3<br>0-0<br>1-2<br>0-1<br>1-1<br>1-1<br>1-1<br>1-1<br>1-1<br>1-2<br>0-0<br>1-2<br>0-1<br>1-2<br>0-1<br>1-2<br>0-1<br>1-2<br>0-1<br>1-2<br>0-1<br>1-2<br>0-1<br>1-2<br>0-1<br>1-2<br>0-1<br>1-2<br>0-1<br>1-2<br>0-1<br>1-2<br>0-1<br>1-2<br>0-1<br>1-2<br>0-1<br>1-2<br>0-1<br>1-2<br>0-1<br>1-2<br>0-1<br>1-2<br>0-1<br>1-2<br>0-1<br>1-2<br>0-1<br>1-2<br>0-1<br>1-2<br>0-1<br>1-2<br>0-1<br>1-2<br>0-1<br>1-2<br>0-1<br>1-1<br>1-1<br>1-1<br>1-1<br>1-1<br>1-1<br>1-1 | 1-2<br>4-4<br>1-2<br>2-2<br>1-1<br>2-2<br>3-4<br>1-1<br>2-5<br>0-0<br>21-27<br>2% Gau<br>3% Gau                            | Off<br>0<br>1<br>2<br>0<br>0<br>1<br>2<br>0<br>0<br>1<br>2<br>0<br>0<br>1<br>1<br>0<br>0<br>1<br>1<br>0<br>0<br>1<br>1<br>0<br>0<br>1<br>1<br>0<br>0<br>1<br>1<br>2<br>0<br>0<br>0<br>1<br>1<br>2<br>0<br>0<br>0<br>1<br>1<br>2<br>0<br>0<br>0<br>1<br>1<br>2<br>0<br>0<br>0<br>0 | Def<br>4<br>4<br>3<br>2<br>1<br>2<br>7<br>3<br>2<br>2<br>1<br>2<br>3<br>3<br>0-57<br>2-18<br>1-27<br>  | Tot<br>4<br>4<br>4<br>4<br>1<br>2<br>8<br>3<br>3<br>2<br>2<br>2<br>2<br>39<br>7/<br>6/<br>7/  | 0<br>4<br>3<br>1<br>0<br>1<br>3<br>0<br>2<br>0<br>14<br>3.7%<br>7.8%                | 12<br>9<br>9<br>14<br>21<br>15<br>2<br>6<br>5<br>11<br>9<br>113      | 2<br>3<br>1<br>5<br>1<br>4<br>2<br>1<br>1<br>2<br>3<br>7<br>5<br>1<br>4<br>2<br>2<br>3 | 1<br>1<br>1<br>0<br>0<br>2<br>1<br>10<br>20<br>2<br>1<br>2<br>10  | 0<br>0<br>3<br>2<br>0<br>0<br>4<br>0<br>0<br>1<br>10<br>Fi<br>8<br>8 | 0<br>1<br>2<br>2<br>2<br>1<br>0<br>4<br>1<br>0<br>1<br>1<br>2<br>5<br>F | Da  |

### Game #3 Wednesday, Nov. 13, 2013 Illinois 64, Valparaiso 52

#### Valparaiso 52 • 2-1 G-FGA FG-FGA FT-FTA ## Player 05 CAPOBIANCO, Bobby Min 22 30 19 33 26 18 20 26 CAPOBIANCO, Bobb PETERS, Alec GUEYE, Moussa COLEMAN, Jordan DORITY, LaVonte YEO, Clay FERNANDEZ, Vashil 1 5 0 1 0 0 0 3 3 2 3 1 2 1 0 0 0 0 0 0 1 1 0 0 2-5 3-9 0-1 4-11 4-12 1-4 1-2 1-7 0-0 1-1 0-0 0-1 0-0 2-6 2-5 0-2 0-0 1-2 0-0 0-0 0-0 0-0 1-3 0-0 5-9 2-4 1-2 0-0 2-2 0-0 2-2 0-0 0-0 0-0 0-0 1 2 3 2 8 2 4 5 4 0 0 0 7 0 15 12 3 2 5 0 2 0 3 2 1 3 3 0 0 0 1 2 1 1 2 6 0 2 1 3 0 5 1 3 0 0 0 0 0 0 0 0 2 0 0 1 FERNANDEZ, Vash WILLIAMS, Lexus DAVIDSON, Nick ADEKOYA, Jubril CHADWICK, David Team Totals 00 000 1 1 4 17-52 7-18 11-20 200 FG % 1st Half: 7-21 33.3% 2nd half: 10-31 32.3% Game: 17-52 32.7% 3FG % 1st Half: 3-7 42.9% 2nd half: 4-11 36.4% Game: 17-18 38.9% FT % 1st Half: 8-13 6.1.5% 2nd half: 3-7 42.9% Game: 11-20 55.0% Deadball Rebounds Illinois 64 • 3-0 ## Player 33 Ekey, Jon 32 Egwu, Nnanna 23 Egwu, Nnanna 24 Bertrand, Joseph 13 Abrams, Tracy 24 Rice, Rayvonte 20 Tate, Jaylon 20 LaTulip, Mike 21 Hill, Malcolm 22 Morgan, Maverick 25 Nunn, Kendrick FG-FGA 2-7 4-11 4-10 4-16 7-14 0-3 0-0 0-2 0-0 0-1 0-2 Off Def Tot 8 7 15 0 3 3 2 4 6 0 5 5 3 5 8 0 1 1 0 0 0 1 1 1 2 0 1 1 0 0 0 1 1 1 2 0 1 1 0 0 0 4 27 24 35 33 32 14 2 14 13 2 4 N 10 Bik 0 0 1 0 0 3 1 3 0 4 3 2 3 0 0 1 1 0 0 0 0 1 1 0 0 0 0 0 0 1 0 1 1 2-4 0-0 2-3 0-4 1-4 0-1 0-0 0-1 0-0 0-1 0-0 0-0 2-2 4-6 3-3 0-0 0-2 4-4 0-0 0-0 0-0 0-0 6 10 14 12 18 0 0 4 0 0 0 0 0 4 5 3 0 2 2 0 1 0 1 0 0 0 002010000 0 0 0 0 21-66 5-18 17-23 18 31 49 17 Team 3 200 FG % 1st Half: 10-33 30.3% 2nd half: 11-33 33.3% Game: 21-66 31.8% 3FG % 1st Half: 4-10 40.0% 2nd half: 1-8 12.5% Game: 5-18 27.8% FT % 1st Half: 9-12 75.0% 2nd half: 8-11 72.7% Game: 17-23 73.9% Officials: Mike Sanzere, Pat Driscoll, Bill Eck Technical fouls: Valparaiso-TEAM. Illinois-None. Attendance: 13504 Score by periods Valparaiso Illinois 1st 2nd Total In Off 2nd Fast Points Paint T/O Chance Break Bench VALPO 14 7 4 4 12 ILL 20 14 11 0 4

Score tied - 1 time. Lead changed - 0 times.

| Valparaiso                        | 25     | 27 | 52 |  |
|-----------------------------------|--------|----|----|--|
| Illinois                          | 33     | 31 | 64 |  |
| Last FG - VALPO 2nd-00:11. ILL 2  | nd-00- | 10 |    |  |
| Largest lead - VALPO None, ILL by |        |    | 7. |  |

### Game #4 Sunday, Nov. 17, 2013 Ohio 76, Valparaiso 72

|          | oaraiso 72 • 2-1                         |    |                         |          |        |              |       |     |       |     |     |          |      |      |                      |
|----------|--|----|-------------------------|----------|--------|--------------|-------|-----|-------|-----|-----|----------|------|------|----------------------|
|          |  |    | Total                   | 3-Ptr    |        |              | boun  |     |       |     |     |          |      |      |                      |
| ##       | Player                                   |    |                         | FG-FGA   |        | Off          |       |     |       | TP  |     | то       |      | Sti  |                      |
| 05       |  | F  | 2-6                     | 1-2      | 0-0    | 1            | 3     | 4   | 2     | 5   | 1   | 1        | 0    | 0    | 17                   |
| 25       | PETERS, Alec                             | F  | 6-14                    | 2-5      | 2-4    | 4            | 9     | 13  | 3     | 16  | 1   | 6        | 0    | 3    | 33                   |
| 10       |  | 2  | 2-3                     | 0-0      | 3-3    | 3            | 2     | 5   | 4     | 7   | 1   | 2        | 2    | 1    | 22                   |
| 02       | COLEMAN, Jordan                          | 3  | 1-5                     | 0-3      | 9-10   | 1            | 6     | 7   | 4     | 11  | 1   | 3        | 1    | 1    | 34                   |
| 04       | DORITY, LaVonte                          | 3  | 6-13                    | 2-6      | 6-7    | 1            | 1     | 2   | 4     | 20  | 3   | 2        | 0    | 0    | 31                   |
| 11       | YEO, Clay                                |    | 3-5                     | 1-2      | 0-0    | 1            | 1     | 2   | 3     | 7   | 0   | 1        | 0    | 0    | 23                   |
| 14       | FERNANDEZ, Vashil                        |    | 0-2                     | 0-0      | 4-4    | 2            | 3     | 5   | 2     | 4   | 0   | 1        | 0    | 0    | 13                   |
|          | WILLIAMS, Lexus                          |    | 0-5                     | 0-3      | 2-4    | 0            | 1     | 1   | 2     | 2   | 1   | 2        | 1    | 0    | 21                   |
| 23       | ADEKOYA, Jubril                          |    | 0-1                     | 0-0      | 0-0    | 0            | 0     | 0   | 0     | 0   | 0   | 0        | 0    | 0    | 4                    |
| 32       | CHADWICK, David                          |    | 0-0                     | 0-0      | 0-0    | 0            | 0     | 0   | 0     | 0   | 0   | 0        | 0    | 0    | 2                    |
|          | Team                                     |    |                         |          |        | 3            | 1     | - 4 |       |     |     | 1        |      |      |                      |
|          | Totals                                   |    | 20-54                   | 6-21     | 26-32  | 16           | 27    | 43  | 24    | 72  | 8   | 19       | 4    | 5    | 200                  |
|          | G % 1st Half: 8-24 33.3%                 | 2~ | d balf 12               | -30 40 i | 1% Gw  | ner :        | 20.54 | 3   | 7 0%  |     |     |          |      |      | Deadball             |
|          |  |    |                         | 10 30.   |        | ne:          |       |     | B.6%  |     |     |          |      |      | Rebounds             |
|          | T% 1st Half: 9-11 81.8%                  | Zn | d half: 17              | -21 81.  | 0% Gar | ne: 3        | 26-32 | 8   | 1.3%  |     |     |          |      |      | 2                    |
| Ohi      | n 76 • 1-1                               |    |                         |          |        |              |       |     |       |     |     |          |      |      |                      |
| 010      | 070-1-1                                  |    | Total                   | 3-Ptr    |        | 0.           | houn  |     |       |     |     |          |      |      |                      |
|          | Plaver                                   | 1  |                         | FG-FGA   | CT CTA |              | Def   |     | 00    | TP  |     | то       | DII. | Stil | Min                  |
| 05       |  | F  | 9-13                    | 1-1      | 4-7    | 1            | 5     | 6   | 4     | 23  | 1   | 2        | 5    | 4    | 29                   |
| 21       |  | F  | 3-5                     | 0-0      | 1-3    | 4            | 3     | 7   | 3     | 23  | 0   | 0        | 4    | 2    | 29                   |
| 21       | KELLOGG, Nick                            |    | 5-11                    | 4-9      | 2-2    | 4            | 3     | 4   | 3     | 16  | 3   | 1        | 4    | 2    | 29                   |
| 15<br>20 | JOHNSON, Ricardo                         |    | 2-5                     | 0-0      | 7-13   | 2            | 4     | 6   | 1     | 11  | 2   | 2        | 1    | 1    | 28                   |
| 20       |  |    | 2-3                     | 0-0      | 0-0    | 2            | - 1   | 1   | 2     | 4   | 4   | 2        | 0    | 2    | 20                   |
| 00       | SETTY, Treg                              | 1  | 0-3                     | 0-4      | 0-0    | 0            | 0     | 0   | 3     | 4   | -4  | 0        | 0    | 0    | 11                   |
| 00       | WILLIS, JAVAREZ                          | 1  | 0-3                     | 0-2      | 0-0    | 0            | 1     | 1   | 0     | 0   | 1   | 1        | 0    | 0    | 11                   |
| 13       | HALL T.J.                                | ł  | 3-6                     | 1-2      | 4-5    | 1            | 1     | 2   | 4     | 11  | 0   | 0        | 0    | 1    | 19                   |
| 13       | WILKINS, Travis                          | 1  | 0-3                     | 0-2      | 2-2    | 0            | 1     | 1   | -4    | 2   | 0   | 1        | 0    | 2    | 13                   |
| 24       | CAMPBELL, Antonio                        |    | 1-1                     | 0-2      | 0-1    | 1            | 0     | 1   | 2     | 2   | 0   | 0        | 0    | 0    | 4                    |
| 33       | Team                                     | 1  | 1-1                     | 0-0      | 0-1    | 1            | 3     | 4   | 2     | 2   | 0   | U        | U    | "    | 4                    |
| _        | Totals                                   | -  | 25-57                   | 6-22     | 20-33  | 11           | 22    | 33  | 22    | 76  | 12  | 9        | 10   | 12   | 200                  |
|          |  | 1  |                         |          |        |              |       |     |       | 10  | 12  | 3        | 10   |      |                      |
|          |  |    | d half: 11              |          |        | ne: 3        |       |     | 3.9%  |     |     |          |      |      | Deadball<br>Rebounds |
|          |  |    | d half: 2<br>d half: 12 | -8 25    |        | ne:<br>ne: 3 |       |     | 7.3%  |     |     |          |      | P    | recounce<br>7        |
|          | 1. |    | u mun. 14               |          | 04     | ing          | 20-00 |     | 0.070 |     |     |          |      |      |                      |
|          | als: Jim Schipper, Todd Williams, D      |    |                         |          |        |              |       |     |       |     |     |          |      |      |                      |
|          | nical fouls: Valparaiso-None. Ohio-N     | lo | te.                     |          |        |              |       |     |       |     |     |          |      |      |                      |
| Atten    | dance: 6144                              |    |                         |          |        |              |       |     |       |     |     |          |      |      |                      |
| Scor     | e by periods 1st                         | Т  | 2nd Te                  | otal     |        |              |       |     | In    | c   | e   | 2nd      | E    | ist  |                      |
|          |  | t  |                         | 72       |        |              | Point |     | Paint | - T | 0 0 | hanor    | Bo   | nak  | Bench                |
| Valo     |  |    |                         |          |        |              |       |     |       |     |     |          |      |      |                      |
| Valp     |  | t  |                         | 76       |        |              | VAL   | 20  | 26    | 1   |     | 18<br>10 | 1    |      | 13<br>15             |

Score tied - 3 times. Lead changed - 4 tim

Last FG - VALPO 2nd-02:49, OHIO 2nd-07:19. Largest lead - VALPO by 2 2nd-02:17, OHIO by 16 2nd-09:49



Contact: AARON LEAVITT Aaron.Leavitt@valpo.edu

Office: 219.464.6953 Cell: 219.476.6680 www.valpoathletics.com Valpo Sports Media Relations Athletics-Recreation Center 1009 Union Street Valparaiso IN 46383

### Game #5 Wednesday, Nov. 20, 2013 Evansville 100, Valpo 92

Official Basketball Box Score -- Game Totals -- Fin al Statistics o vs Eva Valparaiso vs Evansville 11/20/13 8:05 p.m. at Ford Center, Evansville, Ind. Valparaiso 92 · 2-3 3-Pt # Player FG-FGA FG-FGA FT-FTA Off Def Tot PF TP A TO Blk Stl Min CAPOBIANCO, Bobby PETERS, Alec 30 GUEYE, Moussa COLEMAN, Jordan 21 30 25 20 14 29 14 DORITY, LaVonte YEO, Clay FERNANDEZ, Vashil WILLIAMS, Lexus ADEKOYA, Jubril Toom 3 2 0 0 Team Totals 4 200 FG % 1st Half: 12-21 57.1% 2nd half: 23-36 63.9% Game: 35-57 61.4% 3FG % 1st Half: 3-9 33.3% 2nd half: 9-16 56.3% Game: 12-25 48.0% FT % 1st Half: 3-6 50.0% 2nd half: 7-9 77.8% Game: 10-15 66.7% Evansville 100 • 4-0 # Player FG-FGA FG-FGA FT-FTA Off Def Tot PF TP A TO Blk Stl Min Player Wing, Adam Mockevicius, Egidiju Gibson, Duane Balentine, D.J. Simmons, Blake Sawvell, Ryan Brown, Jaylon Moore, Jaylon Team 0 0 0 0 6 6 3 4 1 1 2 6 2 2 1 2 1 2 6-7 1-4 4-6 8-14 4-5 7-10 1-3 2-5 0-0 0-0 6-8 3-4 0-0 0-0 0-0 6-6 0-0 4-8 10-10 4-6 0-0 0-0 1-4 36 16 35 38 28 16 20 11 0 0 1 0 4 0 4 25 14 100 24 33-54 9-12 25-34 6 200 
 FG % 1st Half:
 21-32
 65.6%
 2nd half:
 12-22
 54.5%
 Game:
 33-54
 61.1%

 3FG % 1st Half:
 5-7
 71.4%
 2nd half:
 4-5
 80.0%
 Game:
 9-12
 75.0%

 FT % 1st Half:
 8-9
 88.9%
 2nd half:
 17-25
 68.0%
 Game:
 25-34
 73.5%
 Deadball Rebounds Officials: Hal Lusk, Terry Davis, Randy Heimerman Technical fouls: Valparaiso-None. Evansville-None Attendance: 4018 Score b Valpara Evansv

| anoc. 4010  |     |     |       |   |                 |             |           |                          |            |             |
|---|-----|-----|-------|---|-----------------|-------------|-----------|--------------------------|------------|-------------|
| by periods  | 1st | 2nd | Total | ] |                 | In          | Off       | 2nd                      | Fast       |             |
| aiso  | 30  | 62  | 92    | 1 | Points<br>VALPO | Paint<br>42 | T/O<br>19 | Chance<br>11             | Break<br>8 | Bench<br>18 |
| ville   | 55  | 45  | 100   |   | UE              | 42          | 25        | 9                        | 6          | 21          |
| - VALPO 2nd-00:09, UE 2nd-03<br>lead - VALPO None, UE by 27 2 |     | i0. |       |   |                 |             |           | 0 times.<br>Jed - 0 time | ś.         |             |

### Game #8 Friday, Nov. 29, 2013 Mercer 117, Valpo 108 (3ot)

Official Basketball Box Score -- Game Totals -- Fin al Statistics Mercer vs Valparaiso 11/29/13 7:05 p.m. at Valparaiso, Ind. (ARC)

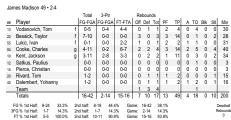
Last FG Largest

| Mer           | rcer 117 • 5-3   |           |                 |                                   |        |                    |        |            |                         |     |               |                      |     |                        |
|---------------|--|-----------|-----------------|-----------------------------------|--------|--------------------|--------|------------|-------------------------|-----|---------------|----------------------|-----|------------------------|
|               |  |           | Total           | 3-Ptr                             |        |                    | bounds |            |                         |     |               |                      |     |                        |
| **            | Player   |           | FG-FGA          | FG-FGA                            | FT-FTA | Off                | Def To | t PF       | TP                      | A   | TO            | Blk                  | Sti | Min                    |
| 05            | THOMAS, Bud  | f         | 9-14            | 5-8                               | 0-1    | 1                  | 1 2    |            | 23                      | 4   | 0             | 1                    | 3   | 43                     |
| 20            | GOLLON, Jakob  | f         | 11-17           | 3-4                               | 12-13  | 1                  | 6 7    | 4          | 37                      | 7   | 4             | 0                    | 1   | 51                     |
| 52            | COURSEY, Daniel  | f         | 6-11            | 0-0                               | 1-1    | 2                  | 2 4    | 1 5        | 13                      | 0   | 1             | 1                    | 0   | 34                     |
| 15            | WHITE, Anthony Jr.   | g         | 0-4             | 0-0                               | 8-10   | 2                  | 4 6    | 3          | 8                       | 1   | 1             | 0                    | 1   | 21                     |
| 21            | HALL, Langston   | ġ         | 2-16            | 2-9                               | 2-2    | 1                  | 4 5    | 5 1        | 8                       | 9   | 2             | 0                    | 2   | 54                     |
| 01            | LEONARD, Phillip   |           | 1-2             | 0-0                               | 2-2    | 0                  | 1 1    | 1          | 4                       | 1   | 1             | 0                    | 0   | 10                     |
| 63            | CANEVARI, Kevin  |           | 0-0             | 0-0                               | 0-0    | 0                  | 1 1    | 0          | 0                       | 1   | 1             | 0                    | 0   | 3                      |
| 10            | NWAMU, Ike   |           | 3-6             | 0-0                               | 8-10   | 2                  | 1 3    | 5          | 14                      | 5   | 1             | 2                    | 2   | 29                     |
| 14            | HALLICE, TJ  |           | 0-0             | 0-0                               | 0-0    | 0                  | 0 0    |            | 0                       | 0   | 0             | 0                    | 0   | 5                      |
| 22            | MOTEN, Darious   |           | 1-2             | 0-0                               | 0.0    | 0                  | 0 0    | 0          | 2                       | 0   | 0             | 0                    | 0   | 4                      |
| 34            | BRYAN, Jibri   |           | 0-0             | 0-0                               | 0-0    | 0                  | 1 1    |            | 0                       | 0   | 1             | 0                    | 0   | 4                      |
| 45            | BROWN, Monty   |           | 3-6             | 0-0                               | 2-2    | 3                  | 4 7    |            | 8                       | 0   | 2             | ő                    | Ő   | 17                     |
| **            | Team   |           | 00              |                                   | ~~     | 3                  | 3 6    |            | Ŭ                       |     | -             |                      |     |                        |
|               | Totals   |           | 36-78           | 10-21                             | 35-41  | 15                 | 28 43  |            | 117                     | 28  | 14            | 4                    | 9   | 275                    |
|               | FT % 1st Half: 13-15 86.7%<br>paraiso 108 • 4-4                                      | 2r        |                 | 8-9 88.1                          | 9% OT: | 14-1               |        | 1%         | Game:                   | 35- | 41            | 85.4                 | 6   | 2                      |
|               |  |           | Total           | 3-Ptr                             |        | Rei                | bounds |            |                         |     |               |                      |     |                        |
|               | Player   |           | FG-FGA          | FG-FGA                            | FT-FTA | Off                | Def To | t PF       | TP                      | Α   | TO            | Blk                  | Stl | Min                    |
| 23            | ADEKOYA, Jubril  | f         | 3-6             | 0-1                               | 0-0    | 1                  | 2 3    | 3 3        | 6                       | 2   | 2             | 0                    | 0   | 34                     |
| 25            | PETERS, Alec   | f         | 8-17            | 3-9                               | 3-4    | 2                  | 7 9    | 4          | 22                      | 5   | 2             | 0                    | 1   | 49                     |
| 10            | GUEYE, Moussa  | С         | 1-3             | 0-0                               | 4-4    | 3                  | 3 6    | 5 5        | 6                       | 0   | 3             | 0                    | 1   | 20                     |
| 04            | DORITY, LaVonte  | g         | 7-14            | 3-6                               | 14-15  | 0                  | 5 5    | 5 0        | 31                      | 6   | 5             | 0                    | 1   | 52                     |
| 15            | WILLIAMS, Lexus  | ġ         | 6-11            | 3-8                               | 0-0    | 1                  | 3 4    | 2          | 15                      | 3   | 1             | 0                    | 2   | 51                     |
| 02            | COLEMAN, Jordan  |           | 0-1             | 0-0                               | 0-0    | 0                  | 1 1    |            | 0                       | 0   | 2             | 0                    | 0   | 8                      |
| 05            | CAPOBIANCO, Bobby  |           | 8-15            | 0-3                               | 7-8    | 1                  | 9 10   | 5          | 23                      | 2   | 2             | 0                    | 1   | 38                     |
| 11            | YEO, Clay  |           | 1-6             | 0-2                               | 1-1    | 2                  | 0 2    | 2 3        | 3                       | 1   | 2             | 0                    | 0   | 13                     |
| 14            | FERNANDEZ, Vashil  |           | 1-1             | 0-0                               | 0-0    | 0                  | 0 0    | 5          | 2                       | 0   | 1             | 0                    | 0   | 10                     |
|               | Team   |           |                 |                                   |        | 1                  | 1 2    | 2          |                         |     |               |                      |     |                        |
|               | Totals   |           | 35-74           | 9-29                              | 29-32  | 11                 | 31 42  | 29         | 108                     | 19  | 20            | 0                    | 6   | 275                    |
| ЗF            | G % 1st Half: 17-29 58.6%<br>G % 1st Half: 4-10 40.0%<br>FT % 1st Half: 7-7 100.0%   | 2r        | id half: 3      | -23 34.1<br>-11 27.3<br>I-16 87.3 | 3% OT: | 10-2<br>2-8<br>8-9 | 25.0   | 1%         | Game:<br>Game:<br>Game: | 9-2 | 29            | 47.3<br>31.0<br>90.6 | 6 F | Deadba<br>teboun:<br>3 |
| Tech<br>Atter | als: Steven Skiles, Jerry Heater,<br>nical fouls: Mercer-None. Valpar<br>dance: 2574 | aiso-f    | None.           |                                   |        |                    |        |            |                         |     |               |                      |     |                        |
|               |  | 1st<br>33 | 2nd OT<br>45 13 |                                   | T3 Tot |                    | Points | In<br>Pair | 0<br>4 T/               |     | 2nd<br>Chance | Fa                   |     | Bench                  |
| Mere          |  | 33        | 45 13<br>33 13  |                                   | 7 10   |                    | MER    | 42         | 2                       | 1   | 16            | 1                    | 0   | 28                     |
| valp          | araiso   | 40        | 33 13           | 1 10                              | /   10 | 0                  | VALPO  | 50         | 7                       |     | 12            |                      | 2   | 28                     |
|               | -G - MER OT3-01:00, VALPO OT3-0<br>st lead - MER by 9 OT3-00:16, VALP                |           | 15 1st-02-55    | i.                                |        |                    |        |            | Score tie<br>Lead chi   |     |               |                      |     |                        |

### Game #6 Saturday, Nov. 23, 2013 Valpo 81, James Madison 49

Official Basketball Box Score – Game Totals – Fin al Statistics James Madison vs Valparaiso 11/23/13 2:05 p.m. at Valparaiso, Ind. (ARC)

-----



|    |   |    | Total      | 3-Ptr                          |        | Rel | boun                   | ds . |                      |    |    |    |     |     |                       |
|----|---|----|------------|--------------------------------|--------|-----|------------------------|------|----------------------|----|----|----|-----|-----|-----------------------|
| au | Player  |    | FG-FGA     | FG-FGA                         | FT-FTA | Off | Def                    | Tot  | PF                   | TP | Α  | TO | Blk | Sti | Min                   |
| 23 | ADEKOYA, Jubril   | f  | 3-6        | 0-1                            | 2-2    | 2   | 2                      | 4    | 2                    | 8  | 0  | 1  | 0   | 0   | 23                    |
| 25 | PETERS, Alec  | f  | 4-10       | 2-5                            | 5-5    | 1   | 1                      | 2    | 1                    | 15 | 1  | 0  | 0   | 1   | 28                    |
| 10 | GUEYE, Moussa   | С  | 2-3        | 0-0                            | 0-0    | 4   | 7                      | 11   | 3                    | 4  | 1  | 3  | 0   | 2   | 26                    |
| 04 | DORITY, LaVonte   | g  | 5-7        | 2-4                            | 3-4    | 1   | 2                      | 3    | 1                    | 15 | 5  | 2  | 0   | 3   | 26                    |
| 15 | WILLIAMS, Lexus   | g  | 5-7        | 2-3                            | 0-0    | 1   | 0                      | 1    | 1                    | 12 | 2  | 4  | 0   | 4   | 27                    |
| 02 | COLEMAN, Jordan   |    | 6-7        | 1-2                            | 3-3    | 0   | 3                      | 3    | 2                    | 16 | 4  | 2  | 0   | 2   | 23                    |
| 06 | CAPOBIANCO, Bobby   |    | 2-3        | 1-2                            | 1-2    | 1   | 2                      | 3    | 4                    | 6  | 1  | 1  | 0   | 0   | 13                    |
| 11 | YEO, Clay   |    | 1-5        | 1-3                            | 0-0    | 0   | 0                      | 0    | 3                    | 3  | 2  | 2  | 0   | 0   | 14                    |
| 14 | FERNANDEZ, Vashil   |    | 1-2        | 0-0                            | 0-0    | 1   | 1                      | 2    | 0                    | 2  | 0  | 0  | 0   | 0   | 14                    |
| 22 | DAVIDSON, Nick  |    | 0-0        | 0-0                            | 0-0    | 0   | 0                      | 0    | 0                    | 0  | 0  | 0  | 0   | 0   | 6                     |
|    | Team  |    |            |                                |        | 1   | 2                      | 3    |                      |    |    |    |     |     |                       |
|    | Totals  |    | 29-50      | 9-20                           | 14-16  | 12  | 20                     | 32   | 17                   | 81 | 16 | 15 | 0   | 12  | 200                   |
| 3  | FG % 1st Half: 13-25 52.0%<br>FG % 1st Half: 4-11 36.4%<br>FT % 1st Half: 5-6 83.3% | 21 | id half: 5 | i-25 64.<br>i-9 55.<br>-10 90. | 5% Gar | ne: | 29-50<br>9-20<br>14-16 | 4    | 8.0%<br>5.0%<br>7.5% |    |    |    |     |     | Deadba<br>teboun<br>1 |

 
 1st
 2nd
 Total

 22
 27
 49

 35
 46
 81
 ore by period

Last FG - JMU 2nd-00:27, VALPO 2nd-00:44. Largest lead - JMU by 6 1st-12:22, VALPO by 34 2nd-01:38

raieo 94 • 5-4

### Game #9 Saturday, Nov. 30, 2013 Valpo 94, Cincinnati Christian 58

Points JMU

In Off 2nd Fast Paint T/O Chance Break Bench 22 17 14 4 4 34 25 18 13 27

Score tied - 2 times. Lead changed - 4 times

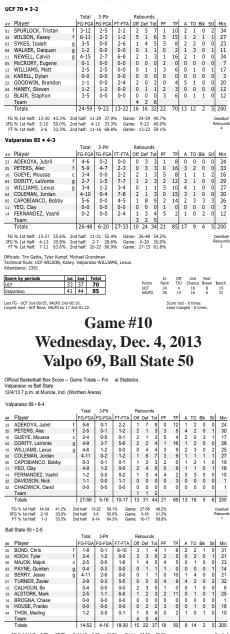
Official Basketball Box Score -- Game Totals -- Fin al Statistics Cincinnati Christian vs Valparaiso 11/30/13 7:05 p.m. at Valparaiso, Ind.

|    |  |    | Total     | 3-Ptr               |        | Re  | boun                 | ds  |                      |    |    |    |     |     |                      |
|----|--|----|-----------|---------------------|--------|-----|----------------------|-----|----------------------|----|----|----|-----|-----|----------------------|
| w  | Player   |    | FG-FGA    | FG-FGA              | FT-FTA | Off | Def                  | Tot | PF                   | TP | Α  | TO | Blk | Stl | Min                  |
| 10 | MASSE, Will  | f  | 1-7       | 0-2                 | 0-0    | 0   | 1                    | 1   | 3                    | 2  | 0  | 0  | 0   | 0   | 18                   |
| 21 | McLEISH, Mitch   | f  | 6-17      | 3-9                 | 1-2    | 1   | 4                    | 5   | 3                    | 16 | 3  | 1  | 0   | 2   | 38                   |
| 33 | SHELTON, Drew  | f  | 2-5       | 0-0                 | 0-0    | 2   | 0                    | 2   | 4                    | 4  | 0  | 1  | 0   | 0   | 26                   |
| 80 | McCOMMONS, DJ  | g  | 3-7       | 2-4                 | 0-0    | 0   | 0                    | 0   | 3                    | 8  | 4  | 2  | 0   | 3   | 32                   |
| 12 | HILL, Mike   | ġ  | 6-17      | 2-7                 | 5-7    | 3   | 5                    | 8   | 2                    | 19 | 4  | 3  | 0   | 2   | 35                   |
| 34 | MOTES, Avery   |    | 2-4       | 1-2                 | 0-0    | 0   | 2                    | 2   | 5                    | 5  | 2  | 0  | 0   | 1   | 15                   |
| 12 | SEIBERT, Nick  |    | 2-7       | 0-3                 | 0-0    | 1   | 1                    | 2   | 1                    | 4  | 0  | 1  | 0   | 0   | 22                   |
| 15 | STRASSER, Aiden  |    | 0-3       | 0-3                 | 0-0    | 0   | 0                    | 0   | 1                    | 0  | 0  | 0  | 0   | 0   | 8                    |
| 23 | WILLIAMS, Robby  |    | 0-0       | 0-0                 | 0-0    | 0   | 0                    | 0   | 2                    | 0  | 0  | 0  | 0   | 0   | 6                    |
|    | Team   |    |           |                     |        | 2   | 0                    | 2   |                      |    |    |    |     |     |                      |
|    | Totals   |    | 22-67     | 8-30                | 6-9    | 9   | 13                   | 22  | 24                   | 58 | 13 | 8  | 0   | 8   | 200                  |
| 3  | FG % 1st Half: 9-32 28.1%<br>FG % 1st Half: 2-14 14.3%<br>FT % 1st Half: 3-5 60.0% | 21 | d half: 6 | -35 37.<br>-16 37.9 | 5% Gai | ne: | 22-67<br>8-30<br>6-9 | 2   | 2.8%<br>6.7%<br>6.7% |    |    |    |     |     | Deadball<br>Rebounds |

| vai         | paraiso 94 • 5-4  |                                     |                                 |        |                   |            |     |                      |         |              |          |     |     |                      |
|-------------|---|-------------------------------------|---------------------------------|--------|-------------------|------------|-----|----------------------|---------|--------------|----------|-----|-----|----------------------|
|             |   | Total                               | 3-Ptr                           |        |                   | boun       | ds  |                      |         |              |          |     |     |                      |
| 88          | Player  | FG-FGA                              | FG-FGA                          | FT-FTA | Off               | Def        | Tot | PF                   | TP      | Α            | TO       | Blk | Stl | Min                  |
| 23          | ADEKOYA, Jubril f   | 2-6                                 | 0-1                             | 3-4    | 1                 | 7          | 8   | 1                    | 7       | 1            | 1        | 0   | 0   | 21                   |
| 25          | PETERS, Alec f  | 5-5                                 | 2-2                             | 1-2    | 0                 | 0          | 0   | 2                    | 13      | 1            | 2        | 0   | 1   | 16                   |
| 10          | GUEYE, Moussa d   | 3-4                                 | 0-0                             | 4-4    | 2                 | 2          | 4   | 2                    | 10      | 0            | 2        | 2   | 0   | 15                   |
| 04          | DORITY, LaVonte g   | 1-5                                 | 0-3                             | 0-0    | 0                 | 4          | 4   |                      | 2       | 3            | 1        | 0   | 0   | 22                   |
| 15          | WILLIAMS, Lexus g   | 3-4                                 | 0-1                             | 5-5    | 1                 | 7          | 8   | 2                    | 11      | 4            | 3        | 0   | 3   | 27                   |
| 05          | CAPOBIANCO, Bobby   | 3-3                                 | 1-1                             | 1-2    | 0                 | 1          | 1   | 1                    | 8       | 4            | 1        | 0   | 0   | 12                   |
| 11          | YEO, Clay   | 4-5                                 | 3-4                             | 0-0    | 0                 | 2          | 2   | 3                    | 11      | 5            | 0        | 1   | 0   | 30                   |
| 14          | FERNANDEZ, Vashil   | 3-4                                 | 0-0                             | 5-10   | 3                 | 9          | 12  | 1                    | 11      | 0            | 3        | 1   | 0   | 24                   |
| 22          | DAVIDSON, Nick  | 1-3                                 | 1-1                             | 4-4    | 0                 | 2          | 2   |                      | 7       | 5            | 2        | 0   | 0   | 16                   |
| 32          | CHADWICK, David   | 6-9                                 | 1-3                             | 1-2    | 1                 | 1          | 2   | 0                    | 14      | 2            | 0        | 0   | 0   | 17                   |
|             | Team  |                                     |                                 |        | 0                 | 3          | 3   |                      |         |              |          |     |     |                      |
|             | Totals  | 31-48                               | 8-16                            | 24-33  | 8                 | 38         | 46  | 13                   | 94      | 25           | 15       | 4   | 4   | 200                  |
| 3i<br>Offic | FG % 1st Half: 4-9 44.4% 2<br>FT % 1st Half: 15-20 75.0% 2<br>ials: Peter Juzenas, Craig Murley, Ma | nd half:<br>nd half: §<br>rk Schnur | 7-25 68.<br>4-7 57.<br>3-13 69. | 1% Ga  | me:<br>me:<br>me: | 8-16       | 5   | 4.6%<br>0.0%<br>2.7% |         |              |          |     |     | Deadb<br>Rebour<br>5 |
| Atter       | nical fouls: Cincinnati Christian-None<br>idance: 1965<br>re by periods 1st                         |                                     | o-None.                         |        |                   |            |     | In                   | 0       | er           | 2nd      | Fa  | ıst |                      |
|             | innati Christian 23   | 35                                  | 58                              |        |                   | Poin       |     | Paint                | T/      |              | Chance   |     |     | Bench                |
| Valp        | araiso 47   |                                     | 94                              |        |                   | CCU<br>VAL |     | 20<br>46             | 19      |              | 11<br>16 | 1   |     | 9<br>51              |
|             | FG - CCU 2nd-03:26, VALPO 2nd-00:57.<br>st lead - CCU by 2 1st-19:08, VALPO by 3                    | 36 2nd-00:51                        |                                 |        |                   |            | -   | s                    | ore tie | -<br>sd - 11 |          |     |     | 51                   |

### Game #7 Tuesday, Nov. 26, 2013 Valpo 85, UCF 70

Official Basketball Box Score -- Game Totals -- Final Statistics UCF vs Valparaiso 11/26/13 7:05 p.m. at Valparaiso, Ind. (ARC)



14-52 4-16 18-30 
 FG % 1st Half:
 6-29
 20.7%
 2nd half:
 8-23
 34.8%
 Game:
 14-52
 26.9%

 3°G % 1st Half:
 1-10
 10.0%
 2nd half:
 3-6
 50.0%
 Game:
 4-16
 25.0%

 FT % 1st Half:
 7-11
 63.6%
 2nd half:
 11-19
 57.9%
 Game:
 18-30
 60.0%

Officials: Chris Beaver, Kyle Ingram, Jeff Albright Technical fouls: Valparaiso-None. Ball State-None. Attendanos: 2953 Valparaiso #10 fouled out at 4:25

Team

| Score by periods | 1st | 2nd | Total |              | In    | Off      | 2nd    | Fast  |          |
|------------------|-----|-----|-------|--------------|-------|----------|--------|-------|----------|
| Valparaiso       | 31  | 38  | 69    | Points       | Paint | T/O      | Chance | Break | Benc     |
| Ball State       | 20  | 30  | 50    | VALPO<br>BSU | 40    | 15<br>20 | 12     | 10    | 23<br>22 |

200

Deadball Rebounds



**Contact: AARON LEAVITT** Aaron.Leavitt@valpo.edu

**Office:** 219.464.6953 **Cell:** 219.476.6680 www.valpoathletics.com Valpo Sports Media Relations Athletics-Recreation Center 1009 Union Street Valparaiso IN 46383

### Game #11 Saturday, Dec. 7, 2013 Saint Louis 67, Valpo 65

| 22:         ADÉROYA, Juberi         f         2.5         0.6         3.5         1         2.3         1         7         0 <th></th>   |   |   |   |  |   |   |   |  |  |  |  |   |   |   |  |   |
|---|---|---|---|--|---|---|---|--|--|--|--|---|---|---|--|---|
| 1207137.05 p.m. at Valgaraliso, Ind. (ARC)         Sant Louis 67 - 8.2         an Jayar         1207137.05 p.m. at Valgaraliso, Ind. (ARC)         Sant Louis 67 - 8.2         an Jayar         ar Player       Fe2-FGA/F5-FGA       FT-TA       Off Darl 10       F       T       A To       Bit S       N         ar Player       fe2-FGA/F5-FGA       FT-TA       Off Darl 1       1       1       1       2       2       3         ar Dia Jayar       fe2-FGA/F5-FGA       fe2-FA       0-1       0       1       1       4       0       0       0       1       2       4       0       0       0       1       2       4       0       0       0       1       2       4       0       0       0       1       2       2       3       0       0       1       2       1       1       2       1  |   |   | Gar   | ne Totals  | s Fin   | al Statis   | stics   |  |  |  |  |   |   |   |  |   |
| Same Louis 7: -8-2           Total 3-Pir<br>Player         Total 3-Pir<br>For A TO BK SI MANNO COLSPAN FOR A TOTAL OF DAT Tot P         T         A TO BK SI MANNO COLSPAN FOR A TOTAL OF DAT Tot P         T         A TO BK SI MANNO COLSPAN FOR A TOTAL OF DAT Tot P         T         A TO BK SI MANNO COLSPAN FOR A TOTAL OF DAT Tot P         T         A TO BK SI MANNO COLSPAN FOR A TOTAL OF DAT TOTAL OF P         TO BARNETT, LAW SI MANNO COLSPAN FOR A TOTAL OF DAT TOT  |   |   |   |  |   |   |   |  |  |  |  |   |   |   |  |   |
| $ \begin{array}{c c c c c c c c c c c c c c c c c c c $   | 12/   | u//13 /:05 p.m. at valparais  | io, Ir  | Id. (ARC)  | )   |   |   |  |  |  |  |   |   |   |  |   |
| min         Player         FC-FCA FC-FCA         TT         M         OT         min         Player         TO         AS  | Sai   | int Louis 67 • 8-2  |   |  |   |   |   |  |  |  |  |   |   |   |  |   |
| 21         EVANS, Dwayne         f         6-15         0.0         9-12         3         7         10         4         21         1         1         2         3         0         0         3         3         6         1         0         0         0         3         3         6         1         0         0         0         3         3         6         1         0         0         0         3         3         6         1         0         0         1         1         3         1         0         0         1         1         3         1         0         0         1         1         3         1         0         0         1 <td></td> <td></td> <td></td> <td>Total</td> <td>3-Ptr</td> <td></td> <td>Rei</td> <td>oun</td> <td>ds</td> <td></td> <td></td> <td></td> <td></td> <td></td> <td></td> <td></td>  |   |   |   | Total  | 3-Ptr   |   | Rei   | oun  | ds   |  |  |   |   |   |  |   |
| DB RARETT, Jake         1         2.5         2.4         0.0         0         3         3         6         1         0         1 <th1< th="">         1         1         1</th1<>   | **  | Player  |   | FG-FGA   | FG-FGA  | FT-FTA  | Off   | Def  | Tot  | PF   | TP   | Α   | TO  | Blk   | Sti  | Mi  |
| st         LOE, Rab         f         2.4         b         0         0         1         2         4         4         0         0         0         1         2         4         4         0         0         0         1         2         4         4         0         0         0         1         2         4         4         0         0         1         2         2         1         3         1         1         3         4         1         2         0         1         1         3         4         1 <th< td=""><td>21</td><td>EVANS, Dwayne</td><td>f</td><td>6-15</td><td>0-0</td><td>9-12</td><td>3</td><td>7</td><td>10</td><td>4</td><td>21</td><td>1</td><td>1</td><td>2</td><td>2</td><td>3</td></th<>  | 21  | EVANS, Dwayne   | f   | 6-15   | 0-0   | 9-12  | 3   | 7  | 10   | 4  | 21   | 1   | 1   | 2   | 2  | 3   |
| General Lagrand         General Lagrand         Second Lagrand         Seco   | 30  | BARNETT, Jake   | f   | 2-5  | 2-4   | 0-0   | 0   | 3  | 3  | 3  | 6  | 1   | 0   | 0   | 0  | 2   |
| III MCCALL JR, Mike         0         3.8         1.2         0.0         1         2         2         7         3         1         0         1         0         1         0         1         0         1         0         1         0         1 </td <td>51</td> <td>LOE, Rob</td> <td>f</td> <td>2-6</td> <td>0-1</td> <td>0-0</td> <td>1</td> <td>1</td> <td></td> <td></td> <td>4</td> <td>0</td> <td>0</td> <td></td> <td></td> <td>2</td>  | 51  | LOE, Rob  | f   | 2-6  | 0-1   | 0-0   | 1   | 1  |  |  | 4  | 0   | 0   |   |  | 2   |
| $\begin{array}{c c c c c c c c c c c c c c c c c c c $  | 05  | JETT, Jordair   | g   |  |   |   |   |  |  |  |  |   |   |   |  |   |
| Dec MCBROM, Austin         1-3         1-3         0-0         0 <td>11</td> <td>MCCALL JR, Mike</td> <td>g</td> <td>3-8</td> <td>1-2</td> <td>0-0</td> <td></td> <td></td> <td></td> <td></td> <td>7</td> <td></td> <td>1</td> <td></td> <td></td> <td>2</td>  | 11  | MCCALL JR, Mike   | g   | 3-8  | 1-2   | 0-0   |   |  |  |  | 7  |   | 1   |   |  | 2   |
| $ \begin{array}{c c c c c c c c c c c c c c c c c c c $   | 01  |   |   |  |   |   |   |  |  |  |  |   |   |   |  |   |
| $ \begin{array}{c c c c c c c c c c c c c c c c c c c $   | 02  |   |   |  |   |   |   |  |  |  |  |   |   |   |  |   |
| $\begin{array}{c c c c c c c c c c c c c c c c c c c $  |   |   |   |  |   |   |   |  |  |  |  |   |   |   |  |   |
| sis         MANNING, John         0-2         0         0         2         0         0         2         2         0         2         2         0         2         2         0         2         2         0         2         2         0         2         2         0         2         2         0         2         2         0         1         2         3         0         0         7         2         2         2         1         2         3         2         0         1         2         3         2         0         1         1         2         3         1         1         3         1         1         3         3         0         0         0         0         0         0         0         0         0         0         0         0         1         1         3         3         1         1         3         1 <th1< th=""> <th1< th="">         1</th1<></th1<>   |   |   |   |  |   |   |   |  |  |  |  |   |   |   |  |   |
| $\begin{tabular}{ c c c c c c c c c c c c c c c c c c c$  |   |   |   |  |   |   |   |  |  |  |  |   |   |   |  |   |
| Totals         24.59         4.12         15.24         10         21         20         67         15         6         7         8         20           F0 % is Hadi         15.20         51.70         2xd attl         6.30         30.76         Game         24.94         30.71         Dect         De   | 54  |   |   | 0-2  | 0-0   | 2-2   |   |  |  | 2  | 2  | 0   | 2   | 2   | 0  | 12  |
| $ \begin{array}{c} \label{eq:response} \begin{tabular}{ c c c c c c c c c c c c c c c c c c c$  |   |   | _   | 04.50  | 1.10  | 45.04   |   |  |  | 0.0  | 07   | 45  |   | -   |  |   |
| 3FG % In Hult: 2-7     26 % John Mit     2-5     40 /John     Game     41.2     33.3%     Relounds       Valparaiso 65 • 6-5     Total     3-Pr     Relounds     15-4     62.5%     Image: Compariso 65 • 6-5       #     Player     F0-FCA}/F0-FCA     F1-FTA     0ff Del Tot     PF     TP     A     TO Bit. Sel     Mit.       22     ADEKOYA, Jubril     1     2-5     0-1     3-5     1     2     3     1     7     0     0     0     1     1     2       20     ADEKOYA, Jubril     1     2-5     0-1     3-5     1     2     3     1     7     0     0     0     1     1     2     2     2     2     2     2     1     1     0     2     1     1     0     2     1     1     0     2     1     1     0     2     1     1     0     2     1     1     0     2     2     2     2     1     1     0     2     1     1     0     2     1     1     0     2     1     1     0     3     0     3     0     3     0     3     1     1     1     1     1   |   | Totais  |   | 24-09  | 4-12  | 15-24   | 1 10  | 21   | 31   | 20   | 0/   | 15  | 0   | '   | 0  | 20  |
| Day ADEXOVA, Jubril         1         2.5         D         3.5         1         2         3         1         7         0 <th></th> <th></th> <th>211</th> <th></th> <th>10 01.</th> <th>5% Ga</th> <th>me.</th> <th>13-24</th> <th>6</th> <th>2.3%</th> <th></th> <th></th> <th></th> <th></th> <th></th> <th>1</th>   |   |   | 211   |  | 10 01.  | 5% Ga   | me.   | 13-24  | 6  | 2.3%   |  |   |   |   |  | 1   |
| Size PETERS, Alec         1         2.7         2.6         2.2         0         6         3         8         2         1         1           00 GUPE         Mouss         c         3.6         0         0         1         6         7         13         6         2.1         1         0         2           00 GUPE         Mouss         c         3.6         0         0         1         7         13         6         7         13         4         0         2           00 CINTS         Mouss         g         9.48         1.2         2.2         2         2         4         2         1         1         4         0         2         0         1         2         0         1         2         0         1         2         0         1         2         0         1         1         0         1         0         1         0         1         0         1         0         1         0         1         1         1         1         0         1         0         1         1         1         0         1         0         1         0         1         1         <  |   | Iparaiso 65 • 6-5   | 211   | Total  |   | 576 Ga  |   |  | -  | 2.3%   |  |   |   |   |  | 1   |
| $ \begin{array}{cccccccccccccccccccccccccccccccccccc$   | Val   |   | 21  |  | 3-Ptr   |   | Rei   | boun   | ds   |  | тр   | A   | то  | Blk   | Sti  |   |
| DORTY, LaiVonte         g         9.18         1-2         2-2         2         2         4         2         1         4         0         2           VDLIANS, Londan         9         4.8         4-0         2         1         2         0         1         2         0         1         2         0         1         2         0         1         2         0         1         2         0         1         2         0         1         2         0         1         2         0         1         1         0         1         2         0         1         1         0         1         2         0         1         1         0         1         1         0         1         1         0         1         0  | Val   | Player  |   | FG-FGA   | 3-Ptr<br>FG-FGA   | FT-FTA  | Rei<br>Off  | ooun<br>Def  | ds<br>Tot  | PF   |  |   |   |   |  | Mi  |
| SWILLMASL Leavis         0         -4         -0.2         1.2         0         5         5         0         1         2         3         0         1         2         0         1         2         0         1         2         0         1         2         0         1         3         0         1         2         0         1         3         0         1         2         2         1         0         1         1         1         1         1         1         1         1         1         1         1         1 <th1< th="">         1         1         1</th1<>  | Val   | Player<br>ADEKOYA, Jubril<br>PETERS, Alec   | f   | FG-FGA<br>2-5<br>2-7   | 3-Ptr<br>FG-FGA<br>0-1<br>2-6   | FT-FTA<br>3-5   | Rel<br>Off<br>1<br>0  | boun<br>Def<br>2<br>6  | ds<br>Tot<br>3<br>6  | PF<br>1<br>3   | 7<br>8   | 0   | 0   | 0   | 0  | Mii<br>1-<br>3:   |
| 022         COLEMAN. Jordam         1.4         0.1         6.8         3         0.3         2         8         2         1         0         0           05         CAPOBIANO. Bobby         7         1-2         3.5         4         8         5         1.4         0.3         2         8         2         1.4         0.5         1.4         0.3         2         8         2         1.4         0.3         0.4         4.8         5         1.4         0.3         2         8         2         1.4         0.3         0.4         0.8         0.0 <td>Val</td> <td>Player<br/>ADEKOYA, Jubril<br/>PETERS, Alec<br/>GUEYE, Moussa</td> <td>f<br/>f<br/>c</td> <td>FG-FGA<br/>2-5<br/>2-7<br/>3-6</td> <td>3-Ptr<br/>FG-FGA<br/>0-1<br/>2-6<br/>0-0</td> <td>FT-FTA<br/>3-5<br/>2-2<br/>0-1</td> <td>Rel<br/>Off<br/>1<br/>0<br/>6</td> <td>Def<br/>2<br/>6<br/>7</td> <td>ds<br/>Tot<br/>3<br/>6<br/>13</td> <td>PF<br/>1<br/>3<br/>4</td> <td>7<br/>8<br/>6</td> <td>0<br/>2<br/>2</td> <td>0<br/>4<br/>1</td> <td>0<br/>1<br/>4</td> <td>0</td> <td>Mii<br/>14<br/>31<br/>21</td>  | Val   | Player<br>ADEKOYA, Jubril<br>PETERS, Alec<br>GUEYE, Moussa  | f<br>f<br>c   | FG-FGA<br>2-5<br>2-7<br>3-6  | 3-Ptr<br>FG-FGA<br>0-1<br>2-6<br>0-0  | FT-FTA<br>3-5<br>2-2<br>0-1   | Rel<br>Off<br>1<br>0<br>6   | Def<br>2<br>6<br>7   | ds<br>Tot<br>3<br>6<br>13  | PF<br>1<br>3<br>4  | 7<br>8<br>6  | 0<br>2<br>2   | 0<br>4<br>1   | 0<br>1<br>4   | 0  | Mii<br>14<br>31<br>21   |
| os         CAPOBIANCO, Bobby         5-7         1-2         3-5         4         4         8         5         14         0         2         1         1           VEO, Clay         0-0         0-0         0-0           | Val   | Player<br>ADEKOYA, Jubril<br>PETERS, Alec<br>GUEYE, Moussa<br>DORITY, LaVonte   | f<br>f<br>c   | FG-FGA<br>2-5<br>2-7<br>3-6<br>9-18  | 3-Ptr<br>FG-FGA<br>0-1<br>2-6<br>0-0<br>1-2   | FT-FTA<br>3-5<br>2-2<br>0-1<br>2-2  | Ref<br>Off<br>1<br>0<br>6<br>2  | 00un<br>Def<br>2<br>6<br>7<br>2  | ds<br>Tot<br>3<br>6<br>13<br>4   | PF<br>1<br>3<br>4<br>2   | 7<br>8<br>6<br>21                                      | 0<br>2<br>2<br>1                                    | 0<br>4<br>1<br>4  | 0<br>1<br>4<br>0                                    | 0<br>0<br>0<br>2                               | Mi<br>14<br>38<br>20<br>33  |
| TY: ECO. Clay         0.0         0.0         0.0           | Val<br>##<br>23<br>25<br>10<br>04   | Player<br>ADEKOYA, Jubril<br>PETERS, Alec<br>GUEYE, Moussa<br>DORITY, LaVonte<br>WILLIAMS, Lexus  | f<br>f<br>c<br>g  | FG-FGA<br>2-5<br>2-7<br>3-6<br>9-18<br>0-4   | 3-Ptr<br>FG-FGA<br>0-1<br>2-6<br>0-0<br>1-2<br>0-2  | FT-FTA<br>3-5<br>2-2<br>0-1<br>2-2<br>1-2   | Rel<br>Off<br>1<br>0<br>6<br>2<br>0   | 00un<br>Def<br>2<br>6<br>7<br>2<br>5   | ds<br>Tot<br>3<br>6<br>13<br>4<br>5  | PF<br>1<br>3<br>4<br>2<br>0  | 7<br>8<br>6<br>21<br>1                                 | 0<br>2<br>2<br>1<br>2                               | 0<br>4<br>1<br>4<br>3   | 0<br>1<br>4<br>0<br>0                               | 0<br>0<br>2<br>1                               | Mii<br>14<br>31<br>20<br>31<br>21   |
| Ist         FERMANDEZ, Vashi         0.3         0.0         0.4         1         4         5         2         0         1         1         0         1           Team         Totals         22.56         4.14         17.25         20.35         3.6         9         17         8         4         20           Of % ist list         5.25         8.05         Add 1         17.25         20.33         55         19         65         9         17         8         4         20           Of % ist list         5.25         8.05         Mode 1         5.25         8.05         Game: C2.29         3.26         5.0         Mode 2  | Val<br>23<br>25<br>10<br>04<br>15<br>02   | Player<br>ADEKOYA, Jubril<br>PETERS, Alec<br>GUEYE, Moussa<br>DORITY, LaVonte<br>WILLIAMS, Lexus<br>COLEMAN, Jordan   | f<br>f<br>c<br>g  | FG-FGA<br>2-5<br>2-7<br>3-6<br>9-18<br>0-4<br>1-8  | 3-Ptr<br>FG-FGA<br>0-1<br>2-6<br>0-0<br>1-2<br>0-2<br>0-1   | FT-FTA<br>3-5<br>2-2<br>0-1<br>2-2<br>1-2<br>6-8  | Ref<br>0ff<br>1<br>0<br>6<br>2<br>0<br>3  | 2<br>6<br>7<br>2<br>5<br>0   | ds<br>Tot<br>3<br>6<br>13<br>4<br>5<br>3   | PF<br>1<br>3<br>4<br>2<br>0<br>2   | 7<br>8<br>6<br>21<br>1<br>8                            | 0<br>2<br>2<br>1<br>2<br>2<br>2                     | 0<br>4<br>1<br>4<br>3<br>1  | 0<br>1<br>4<br>0<br>0<br>0                          | 0<br>0<br>2<br>1<br>0                          | Mi<br>1<br>3<br>2<br>3<br>2<br>3  |
| Team         22-58         4-14         17-25         20         33         6         9         17         8         4         20           Totalis         22-58         444         17-25         20         33         53         19         65         9         17         8         4         20         56         14         14         12-25         20         33         53         19         65         9         17         8         4         20         35         53         19         65         9         17         8         4         20         35         53         19         65         9         17         8         4         20         17         8         4         20         17         8         4         20         17         8         4         26         56         7         8         4         17         7         8         4         17         16         16         17         17         17         17         17         17         17         17         17         17         17         17         17         16         17         17         17         17         17         17   | Val<br>23<br>25<br>10<br>04<br>15<br>02<br>05   | Player<br>ADEKOYA, Jubril<br>PETERS, Alec<br>GUEYE, Moussa<br>DORITY, LaVonte<br>WILLIAMS, Lexus<br>COLEMAN, Jordan<br>CAPOBIANCO, Bobby  | f<br>f<br>c<br>g  | FG-FGA<br>2-5<br>2-7<br>3-6<br>9-18<br>0-4<br>1-8<br>5-7   | 3-Ptr<br>FG-FGA<br>0-1<br>2-6<br>0-0<br>1-2<br>0-2<br>0-1<br>1-2  | FT-FTA<br>3-5<br>2-2<br>0-1<br>2-2<br>1-2<br>6-8<br>3-5                                 | Ref<br>0ff<br>1<br>0<br>6<br>2<br>0<br>3<br>4   | Def<br>2<br>6<br>7<br>2<br>5<br>0<br>4   | ds<br>Tot<br>3<br>6<br>13<br>4<br>5<br>3<br>8  | PF<br>1<br>3<br>4<br>2<br>0<br>2<br>5  | 7<br>8<br>6<br>21<br>1<br>8<br>14                      | 0<br>2<br>2<br>1<br>2<br>2<br>2<br>0                | 0<br>4<br>1<br>4<br>3<br>1<br>3                                   | 0<br>1<br>4<br>0<br>0<br>0<br>2                     | 0<br>0<br>2<br>1<br>0                          | Mii<br>14<br>38<br>29<br>30<br>21<br>31<br>21   |
| Totals         22.68         1.41         17.25         20.35         31         96         65         9         17         8         4         20           PG % Is Half         5.93         5.95         1.96         6.65         9         17         8         4         20           PG % Is Half         5.97         5.86         5.96         6.96         7.78         8         4         20           PG % Is Half         5.77         36.05         6.075         6.076         6.086         4.48         26.65         8   | Val<br>23<br>25<br>10<br>04<br>15<br>02<br>05<br>11   | Player<br>ADEKOYA, Jubril<br>PETERS, Alec<br>GUEYE, Moussa<br>DORITY, LaVonte<br>WILLIAMS, Lexus<br>COLEMAN, Jordan<br>CAPOBIANCO, Bobby<br>YEO, Clay   | f<br>f<br>c<br>g  | FG-FGA<br>2-5<br>2-7<br>3-6<br>9-18<br>0-4<br>1-8<br>5-7<br>0-0  | 3-Ptr<br>FG-FGA<br>0-1<br>2-6<br>0-0<br>1-2<br>0-2<br>0-1<br>1-2<br>0-1<br>1-2<br>0-0   | FT-FTA<br>3-5<br>2-2<br>0-1<br>2-2<br>1-2<br>6-8<br>3-5<br>0-0                          | Rel<br>0ff<br>1<br>0<br>6<br>2<br>0<br>3<br>4<br>0  | 00000<br>0000<br>00000<br>00000<br>000000<br>00000000  | ds<br>Tot<br>3<br>6<br>13<br>4<br>5<br>3<br>8<br>0   | PF<br>1<br>3<br>4<br>2<br>0<br>2<br>5<br>0   | 7<br>8<br>6<br>21<br>1<br>8<br>14<br>0                 | 0<br>2<br>2<br>1<br>2<br>2<br>0<br>0<br>0           | 0<br>4<br>1<br>4<br>3<br>1<br>3<br>0                              | 0<br>1<br>4<br>0<br>0<br>0<br>2<br>0                | 0<br>0<br>2<br>1<br>0<br>1<br>0                | Mii<br>14<br>31<br>21<br>31<br>21<br>31<br>21   |
| FG % 1st Half:         5-26         34 6%         2nd half:         1-27         24 6%         Game:         2-28         37 9%         Deads           3FG % 1st Half:         5-27         25 6%         25 4%         Game:         4-14         25 8%         Rebox           3FG % 1st Half:         15 66 7%         20 Half:         2-7         25 6%         Game:         4-14         25 8%         Rebox         3           20f6ais:         56 67%         20 Half:         7-70         70 D%         Game:         1-12         25 60 0%         3           20f6ais:         56 6%         20 Half:         7-70         70 D%         Game:         1-12         60 D%         3           20f6ais:         56 4%         20 Half:         5-70         70 D%         5-80 D%         3           20f6ais:         56 4%         1-10         1-10 D         1-10  | Val<br>23<br>25<br>10<br>04<br>15<br>02<br>05<br>11   | Player<br>ADEKOYA, Jubril<br>PETERS, Alec<br>GUEYE, Moussa<br>DORITY, LaVonte<br>WILLIAMS, Lexus<br>COLEMAN, Jordan<br>CAPOBIANCO, Bobby<br>YEO, Clay<br>FERNANDEZ, Vashil  | f<br>f<br>c<br>g  | FG-FGA<br>2-5<br>2-7<br>3-6<br>9-18<br>0-4<br>1-8<br>5-7<br>0-0  | 3-Ptr<br>FG-FGA<br>0-1<br>2-6<br>0-0<br>1-2<br>0-2<br>0-1<br>1-2<br>0-1<br>1-2<br>0-0   | FT-FTA<br>3-5<br>2-2<br>0-1<br>2-2<br>1-2<br>6-8<br>3-5<br>0-0                          | Ref<br>0ff<br>1<br>0<br>6<br>2<br>0<br>3<br>4<br>0<br>1   | 00000<br>Def<br>2<br>6<br>7<br>2<br>5<br>0<br>4<br>0<br>4<br>0<br>4  | ds<br><u>Tot</u><br>3<br>6<br>13<br>4<br>5<br>3<br>8<br>0<br>5                             | PF<br>1<br>3<br>4<br>2<br>0<br>2<br>5<br>0   | 7<br>8<br>6<br>21<br>1<br>8<br>14<br>0                 | 0<br>2<br>2<br>1<br>2<br>2<br>0<br>0<br>0           | 0<br>4<br>1<br>4<br>3<br>1<br>3<br>0                              | 0<br>1<br>4<br>0<br>0<br>0<br>2<br>0                | 0<br>0<br>2<br>1<br>0<br>1<br>0                | Mii<br>14<br>31<br>21<br>31<br>21<br>31<br>21   |
| 3FG 5 tel hut:         2.7         265 8. John at:         2.7         286 8. John at:         2.7         286 8. John at:         7.8         286 9. John at:         7.9         7.0         7.0 %. Game:         1.4         28.6 %.         3           Status:         Same Losis:         Same Losis:         Same Losis:         3         3           Status:         Same Losis:         Same Losis:         Same Losis:         3         3           Status:         Same Losis:         Jane Losis:         Jane Losis:         3         3           Status:         Same Losis:         Jane Losis:         Jane Losis:         3         3           Status:         Jane Losis:         Jane Losis:         Jane Losis:         3         3         3           Status:         Jane Losis:         Jane Losis:         Jane Losis:         3         <   | Val<br>23<br>25<br>10<br>04<br>15<br>02<br>05<br>11   | Player<br>ADEKOYA, Jubril<br>PETERS, Alec<br>GUEYE, Moussa<br>DORITY, LaVonte<br>WILLIAMS, Lexus<br>COLENAN, Jordan<br>CAPOBIANCO, Bobby<br>YEO, Clay<br>FERNANDEZ, Vashil<br>Team  | f<br>f<br>c<br>g  | FG-FGA<br>2-5<br>2-7<br>3-6<br>9-18<br>0-4<br>1-8<br>5-7<br>0-0<br>0-3   | 3-Ptr<br>FG-FGA<br>0-1<br>2-6<br>0-0<br>1-2<br>0-2<br>0-1<br>1-2<br>0-0<br>0-0  | FT-FTA<br>3-5<br>2-2<br>0-1<br>2-2<br>1-2<br>6-8<br>3-5<br>0-0<br>0-0                   | Ref<br>0ff<br>1<br>0<br>6<br>2<br>0<br>3<br>4<br>0<br>3<br>4<br>0<br>1<br>3                     | 00un<br>Def<br>2<br>6<br>7<br>2<br>5<br>0<br>4<br>0<br>4<br>0<br>4<br>3  | ds<br>Tot<br>3<br>6<br>13<br>4<br>5<br>3<br>8<br>0<br>5<br>6                               | PF<br>1<br>3<br>4<br>2<br>0<br>2<br>5<br>0<br>2  | 7<br>8<br>6<br>21<br>1<br>8<br>14<br>0<br>0            | 0<br>2<br>2<br>1<br>2<br>2<br>0<br>0<br>0           | 0<br>4<br>1<br>3<br>1<br>3<br>0<br>1                              | 0<br>1<br>4<br>0<br>0<br>2<br>0<br>1                | 0<br>0<br>2<br>1<br>0<br>1<br>0<br>0           | Mi<br>1<br>3<br>2<br>3<br>2<br>3<br>2<br>3<br>2   |
| FT % 1st Hult: 10-15         66.7%         2nd hait:         71.0%         Game:         17.25         68.0%         3           Ottobil: Steve Skiller, PC Rassel, E.G. Chenshaw<br>Hamidancia Statis         Cambrid         Chenshaw         Friend         51 <td>Val<br/>23<br/>25<br/>10<br/>04<br/>15<br/>02<br/>05<br/>11<br/>14</td> <td>Player<br/>Player<br/>ADEKOYA, Jubril<br/>PETERS, Alec<br/>GUEYE, Moussa<br/>DORIYY, LaVonte<br/>WILLIAMS, Lexus<br/>COLEMAN, Jordan<br/>CAPOBIANCO, Bobby<br/>YEO, Clay<br/>PERNANDEZ, Vashil<br/>Team<br/>Totals</td> <td>f<br/>f<br/>c<br/>g</td> <td>FG-FGA<br/>2-5<br/>2-7<br/>3-6<br/>9-18<br/>0-4<br/>1-8<br/>5-7<br/>0-0<br/>0-3<br/>22-58</td> <td>3-Ptr<br/>FG-FGA<br/>0-1<br/>2-6<br/>0-0<br/>1-2<br/>0-2<br/>0-1<br/>1-2<br/>0-0<br/>0-0<br/>0-0<br/>4-14</td> <td>FT-FTA<br/>3-5<br/>2-2<br/>0-1<br/>2-2<br/>1-2<br/>6-8<br/>3-5<br/>0-0<br/>0-0<br/>17-25</td> <td>Rel<br/>0ff<br/>1<br/>0<br/>6<br/>2<br/>0<br/>3<br/>4<br/>0<br/>3<br/>4<br/>0<br/>1<br/>3<br/>20</td> <td>2<br/>0<br/>0<br/>2<br/>5<br/>0<br/>4<br/>0<br/>4<br/>0<br/>4<br/>3<br/>3<br/>3</td> <td>ds<br/>Tot<br/>3<br/>6<br/>13<br/>4<br/>5<br/>3<br/>8<br/>0<br/>5<br/>6<br/>53</td> <td>PF<br/>1<br/>3<br/>4<br/>2<br/>0<br/>2<br/>5<br/>0<br/>2<br/>19</td> <td>7<br/>8<br/>6<br/>21<br/>1<br/>8<br/>14<br/>0<br/>0</td> <td>0<br/>2<br/>2<br/>1<br/>2<br/>2<br/>0<br/>0<br/>0</td> <td>0<br/>4<br/>1<br/>3<br/>1<br/>3<br/>0<br/>1</td> <td>0<br/>1<br/>4<br/>0<br/>0<br/>2<br/>0<br/>1</td> <td>0<br/>0<br/>2<br/>1<br/>0<br/>1<br/>0<br/>0</td> <td>Mi<br/>1<br/>3<br/>2<br/>3<br/>2<br/>3<br/>2<br/>3<br/>2</td>   | Val<br>23<br>25<br>10<br>04<br>15<br>02<br>05<br>11<br>14   | Player<br>Player<br>ADEKOYA, Jubril<br>PETERS, Alec<br>GUEYE, Moussa<br>DORIYY, LaVonte<br>WILLIAMS, Lexus<br>COLEMAN, Jordan<br>CAPOBIANCO, Bobby<br>YEO, Clay<br>PERNANDEZ, Vashil<br>Team<br>Totals  | f<br>f<br>c<br>g  | FG-FGA<br>2-5<br>2-7<br>3-6<br>9-18<br>0-4<br>1-8<br>5-7<br>0-0<br>0-3<br>22-58  | 3-Ptr<br>FG-FGA<br>0-1<br>2-6<br>0-0<br>1-2<br>0-2<br>0-1<br>1-2<br>0-0<br>0-0<br>0-0<br>4-14   | FT-FTA<br>3-5<br>2-2<br>0-1<br>2-2<br>1-2<br>6-8<br>3-5<br>0-0<br>0-0<br>17-25          | Rel<br>0ff<br>1<br>0<br>6<br>2<br>0<br>3<br>4<br>0<br>3<br>4<br>0<br>1<br>3<br>20               | 2<br>0<br>0<br>2<br>5<br>0<br>4<br>0<br>4<br>0<br>4<br>3<br>3<br>3   | ds<br>Tot<br>3<br>6<br>13<br>4<br>5<br>3<br>8<br>0<br>5<br>6<br>53                         | PF<br>1<br>3<br>4<br>2<br>0<br>2<br>5<br>0<br>2<br>19  | 7<br>8<br>6<br>21<br>1<br>8<br>14<br>0<br>0            | 0<br>2<br>2<br>1<br>2<br>2<br>0<br>0<br>0           | 0<br>4<br>1<br>3<br>1<br>3<br>0<br>1                              | 0<br>1<br>4<br>0<br>0<br>2<br>0<br>1                | 0<br>0<br>2<br>1<br>0<br>1<br>0<br>0           | Mi<br>1<br>3<br>2<br>3<br>2<br>3<br>2<br>3<br>2   |
| Officiality Shows Skiller, P.C. Russell, Ed. Conentiaw           Fachnical Boards         Same Louis-Hone.           Mitendance: 3564         In           Some by periods         fst           Same Louis         30           Same Cone by periods         fst           Same Toulis         30           Same Tourism         Suite Cone  | Val<br>##<br>23<br>25<br>10<br>04<br>15<br>05<br>11<br>14   | ADEKOYA, Jubril<br>ADEKOYA, Jubril<br>PETERS, Alec<br>GUEYE, Mussa<br>DORITY, LaVonte<br>WILLIMAS, Lexus<br>COLEMAN, Jordan<br>CAPOBIANCO, Bobby<br>YEO, Clay<br>FERNANDEZ, Vashil<br>Team<br>Totals<br>For % tst hat: 9-26 34.6%   | f<br>f<br>g<br>g  | FG-FGA<br>2-5<br>2-7<br>3-6<br>9-18<br>0-4<br>1-8<br>5-7<br>0-0<br>0-3<br>22-58<br>d half: 13  | 3-Ptr<br>FG-FGA<br>0-1<br>2-6<br>0-0<br>1-2<br>0-2<br>0-2<br>0-1<br>1-2<br>0-0<br>0-0<br>0-0<br>4-14<br>  | FT-FTA<br>3-5<br>2-2<br>0-1<br>2-2<br>1-2<br>6-8<br>3-5<br>0-0<br>0-0<br>17-25<br>5% Ga | Rel<br>0ff<br>1<br>0<br>6<br>2<br>0<br>3<br>4<br>0<br>1<br>3<br>20<br>me: 2                     | 00un<br>Def<br>2<br>6<br>7<br>2<br>5<br>0<br>4<br>0<br>4<br>3<br>3<br>3<br>2<br>2<br>5<br>2<br>2<br>5<br>0<br>4<br>2<br>5<br>0<br>4<br>3<br>3<br>3<br>2<br>2<br>5<br>5<br>0<br>4<br>3<br>3<br>3<br>3<br>3<br>3<br>3<br>3<br>3<br>3<br>3<br>3<br>3  | ds<br>Tot<br>3<br>6<br>13<br>4<br>5<br>3<br>8<br>0<br>5<br>6<br>53<br>3                    | PF<br>1<br>3<br>4<br>2<br>0<br>2<br>5<br>0<br>2<br>19  | 7<br>8<br>6<br>21<br>1<br>8<br>14<br>0<br>0            | 0<br>2<br>2<br>1<br>2<br>2<br>0<br>0<br>0           | 0<br>4<br>1<br>3<br>1<br>3<br>0<br>1                              | 0<br>1<br>4<br>0<br>0<br>2<br>0<br>1                | 0<br>0<br>2<br>1<br>0<br>1<br>0<br>0<br>4      | Mii<br>14<br>32<br>31<br>22<br>31<br>22<br>31<br>21<br>31<br>21<br>31<br>22<br>31<br>22<br>31<br>22<br>31<br>22<br>31<br>22<br>31<br>22<br>31<br>22<br>31<br>22<br>31<br>22<br>31<br>22<br>31<br>22<br>31<br>22<br>31<br>22<br>31<br>22<br>31<br>22<br>31<br>22<br>31<br>22<br>31<br>22<br>31<br>22<br>31<br>22<br>31<br>22<br>31<br>22<br>31<br>22<br>31<br>22<br>31<br>22<br>31<br>22<br>31<br>22<br>31<br>22<br>31<br>22<br>31<br>22<br>31<br>22<br>31<br>22<br>31<br>22<br>31<br>22<br>31<br>22<br>31<br>22<br>31<br>22<br>31<br>22<br>31<br>22<br>31<br>22<br>31<br>22<br>31<br>22<br>31<br>22<br>31<br>22<br>31<br>22<br>31<br>22<br>31<br>22<br>31<br>22<br>31<br>22<br>31<br>22<br>31<br>22<br>31<br>22<br>31<br>22<br>31<br>22<br>31<br>22<br>31<br>22<br>31<br>22<br>31<br>22<br>31<br>22<br>31<br>22<br>31<br>22<br>31<br>22<br>31<br>22<br>31<br>22<br>31<br>22<br>31<br>22<br>31<br>22<br>31<br>22<br>31<br>22<br>31<br>22<br>31<br>22<br>31<br>22<br>31<br>22<br>31<br>22<br>31<br>22<br>31<br>22<br>31<br>22<br>31<br>22<br>31<br>22<br>31<br>22<br>31<br>22<br>31<br>22<br>31<br>22<br>31<br>22<br>31<br>22<br>31<br>22<br>31<br>22<br>31<br>22<br>31<br>22<br>31<br>22<br>31<br>22<br>31<br>22<br>31<br>22<br>31<br>22<br>31<br>22<br>31<br>22<br>31<br>22<br>31<br>22<br>31<br>22<br>31<br>22<br>31<br>22<br>31<br>22<br>31<br>22<br>31<br>22<br>31<br>22<br>31<br>22<br>31<br>22<br>31<br>22<br>31<br>22<br>31<br>22<br>31<br>22<br>31<br>22<br>31<br>31<br>31<br>22<br>31<br>31<br>31<br>31<br>31<br>31<br>31<br>31<br>31<br>31<br>31<br>31<br>31 |
| Technical Gaire Louis-None. Valparaiso-None.<br>Ntendance: 3564<br>Saint Louis <u>393 28 67</u> . Parts Paint TO Oznore Brast<br>Saint Louis <u>39 28 67</u> . Parts Paint TO Oznore Brast<br>Saint Louis <u>39 28 67</u> . Parts Paint TO Oznore Brast<br>Saint Louis <u>39 28 67</u> . Parts Paint TO Oznore Brast  | Val<br>##<br>23<br>25<br>10<br>04<br>15<br>02<br>05<br>11<br>14<br>3  | Player<br>ADEKOYA, Jubril<br>PETERS, Alec<br>GUEYE, Mussa<br>DORITY, LaVonte<br>WILLIAMS, Lexus<br>COLENAN, Jordan<br>CAPOBIANCO, Bobby<br>YED, Clay<br>PERNANDEZ, Vashil<br>Team<br>Totals<br>FG% tist Hat: 9-28<br>34.6%  | f<br>f<br>g<br>g<br>2n<br>2n<br>2n  | FG-FGA<br>2-5<br>2-7<br>3-6<br>9-18<br>0-4<br>1-8<br>5-7<br>0-0<br>0-3<br>22-58<br>d half: 13<br>d half: 2                                   | 3-Pir<br>FG-FGA<br>0-1<br>2-6<br>0-0<br>1-2<br>0-2<br>0-1<br>1-2<br>0-0<br>0-0<br>0-0<br>4-14<br>4-14   | FT-FTA<br>3-5<br>2-2<br>0-1<br>2-2<br>1-2<br>6-8<br>3-5<br>0-0<br>0-0<br>17-25<br>3% Ga | Ref<br>0ff<br>1<br>0<br>6<br>2<br>0<br>3<br>4<br>0<br>1<br>3<br>4<br>0<br>1<br>3<br>20<br>me: 2 | 00un<br>Def<br>2<br>6<br>7<br>2<br>5<br>0<br>4<br>0<br>4<br>3<br>3<br>3<br>2<br>2<br>5<br>0<br>4<br>3<br>3<br>3<br>2<br>2<br>5<br>0<br>4<br>3<br>3<br>3<br>3<br>3<br>3<br>3<br>3<br>3<br>3<br>3<br>3<br>3  | ds<br>Tot<br>3<br>6<br>13<br>4<br>5<br>3<br>8<br>0<br>5<br>6<br>53<br>3<br>2               | PF<br>1<br>3<br>4<br>2<br>0<br>2<br>5<br>0<br>2<br>5<br>0<br>2<br>19<br>3.6%   | 7<br>8<br>6<br>21<br>1<br>8<br>14<br>0<br>0            | 0<br>2<br>2<br>1<br>2<br>2<br>0<br>0<br>0           | 0<br>4<br>1<br>3<br>1<br>3<br>0<br>1                              | 0<br>1<br>4<br>0<br>0<br>2<br>0<br>1                | 0<br>0<br>2<br>1<br>0<br>1<br>0<br>0<br>4      | Mii<br>14<br>32<br>31<br>23<br>31<br>23<br>31<br>21<br>31<br>21<br>31<br>21<br>31<br>22<br>31<br>22<br>31<br>22<br>31<br>22<br>31<br>22<br>31<br>22<br>31<br>22<br>31<br>22<br>31<br>22<br>31<br>22<br>31<br>22<br>31<br>22<br>31<br>22<br>31<br>22<br>31<br>22<br>31<br>22<br>31<br>22<br>31<br>22<br>31<br>22<br>31<br>22<br>31<br>22<br>31<br>22<br>31<br>22<br>31<br>22<br>31<br>22<br>31<br>22<br>31<br>22<br>31<br>22<br>31<br>22<br>31<br>22<br>31<br>22<br>31<br>22<br>31<br>22<br>31<br>22<br>31<br>22<br>31<br>22<br>31<br>22<br>31<br>22<br>31<br>22<br>31<br>22<br>31<br>22<br>31<br>22<br>31<br>22<br>31<br>22<br>31<br>22<br>31<br>22<br>31<br>22<br>31<br>22<br>31<br>22<br>31<br>22<br>31<br>22<br>31<br>22<br>31<br>22<br>31<br>22<br>31<br>22<br>31<br>22<br>31<br>22<br>31<br>22<br>31<br>22<br>31<br>22<br>31<br>22<br>31<br>22<br>31<br>22<br>31<br>22<br>31<br>22<br>31<br>22<br>31<br>22<br>31<br>22<br>31<br>22<br>31<br>22<br>31<br>22<br>31<br>22<br>31<br>22<br>31<br>22<br>31<br>22<br>31<br>22<br>31<br>22<br>31<br>22<br>31<br>22<br>31<br>22<br>31<br>22<br>31<br>22<br>31<br>22<br>31<br>22<br>31<br>22<br>31<br>22<br>31<br>22<br>31<br>22<br>31<br>22<br>31<br>22<br>31<br>22<br>31<br>22<br>31<br>22<br>31<br>22<br>31<br>22<br>31<br>22<br>31<br>22<br>31<br>22<br>31<br>22<br>31<br>22<br>31<br>22<br>31<br>22<br>31<br>22<br>31<br>22<br>31<br>22<br>31<br>22<br>31<br>22<br>31<br>22<br>31<br>22<br>31<br>31<br>22<br>31<br>31<br>31<br>31<br>31<br>31<br>31<br>31<br>31<br>31<br>31<br>31<br>31                               |
| Score by periods         1st         2nd         Total         in         Off         2nd         Fast           Score by periods         1st         2nd         Total         in         Off         2nd         Fast           Saint Louis         39         28         67         Points         Paint         TO Chance         Break         Bread           Saint Louis         0         0         0         0         0         9         7         10         20         19         7         19         7         19         7         19         7         19         7         19         7         19 <td< td=""><td>Val<br/>23<br/>25<br/>10<br/>04<br/>15<br/>02<br/>05<br/>11<br/>14<br/>3</td><td>Player           ADEKOYA, Jubril           PETERS, Alec           GUEYE, Moussa           DORITY, LaVonte           WILLIAMS, Lexus           COLEMAN, Jordan           CAPOBIANCO, Boby           YEO, Clay           FERNANDEZ, Vashil           Team           Totals           FG % terheit: 9-30           State:           Cole, Service</td><td>f<br/>f<br/>g<br/>g<br/>2n<br/>2n<br/>2n</td><td>FG-FGA<br/>2-5<br/>2-7<br/>3-6<br/>9-18<br/>0-4<br/>1-8<br/>5-7<br/>0-0<br/>0-3<br/>22-58<br/>d half: 13<br/>d half: 2<br/>d half: 7</td><td>3-Pir<br/>FG-FGA<br/>0-1<br/>2-6<br/>0-0<br/>1-2<br/>0-2<br/>0-1<br/>1-2<br/>0-0<br/>0-0<br/>0-0<br/>4-14<br/>4-14</td><td>FT-FTA<br/>3-5<br/>2-2<br/>0-1<br/>2-2<br/>1-2<br/>6-8<br/>3-5<br/>0-0<br/>0-0<br/>17-25<br/>3% Ga</td><td>Ref<br/>0ff<br/>1<br/>0<br/>6<br/>2<br/>0<br/>3<br/>4<br/>0<br/>1<br/>3<br/>20<br/>me: 2</td><td>00un<br/>Def<br/>2<br/>6<br/>7<br/>2<br/>5<br/>0<br/>4<br/>0<br/>4<br/>3<br/>3<br/>3<br/>2<br/>2<br/>5<br/>0<br/>4<br/>3<br/>3<br/>3<br/>2<br/>2<br/>5<br/>0<br/>4<br/>3<br/>3<br/>3<br/>3<br/>3<br/>3<br/>3<br/>3<br/>3<br/>3<br/>3<br/>3<br/>3</td><td>ds<br/>Tot<br/>3<br/>6<br/>13<br/>4<br/>5<br/>3<br/>8<br/>0<br/>5<br/>6<br/>53<br/>3<br/>2</td><td>PF<br/>1<br/>3<br/>4<br/>2<br/>0<br/>2<br/>5<br/>0<br/>2<br/>5<br/>0<br/>2<br/>19<br/>3.6%</td><td>7<br/>8<br/>6<br/>21<br/>1<br/>8<br/>14<br/>0<br/>0</td><td>0<br/>2<br/>2<br/>1<br/>2<br/>2<br/>0<br/>0<br/>0</td><td>0<br/>4<br/>1<br/>3<br/>1<br/>3<br/>0<br/>1</td><td>0<br/>1<br/>4<br/>0<br/>0<br/>2<br/>0<br/>1</td><td>0<br/>0<br/>2<br/>1<br/>0<br/>1<br/>0<br/>0<br/>4</td><td>Mii<br/>14<br/>32<br/>31<br/>23<br/>31<br/>23<br/>31<br/>21<br/>31<br/>21<br/>31<br/>21<br/>31<br/>22<br/>31<br/>22<br/>31<br/>22<br/>31<br/>22<br/>31<br/>22<br/>31<br/>22<br/>31<br/>22<br/>31<br/>22<br/>31<br/>22<br/>31<br/>22<br/>31<br/>22<br/>31<br/>22<br/>31<br/>22<br/>31<br/>22<br/>31<br/>22<br/>31<br/>22<br/>31<br/>22<br/>31<br/>22<br/>31<br/>22<br/>31<br/>22<br/>31<br/>22<br/>31<br/>22<br/>31<br/>22<br/>31<br/>22<br/>31<br/>22<br/>31<br/>22<br/>31<br/>22<br/>31<br/>22<br/>31<br/>22<br/>31<br/>22<br/>31<br/>22<br/>31<br/>22<br/>31<br/>22<br/>31<br/>22<br/>31<br/>22<br/>31<br/>22<br/>31<br/>22<br/>31<br/>22<br/>31<br/>22<br/>31<br/>22<br/>31<br/>22<br/>31<br/>22<br/>31<br/>22<br/>31<br/>22<br/>31<br/>22<br/>31<br/>22<br/>31<br/>22<br/>31<br/>22<br/>31<br/>22<br/>31<br/>22<br/>31<br/>22<br/>31<br/>22<br/>31<br/>22<br/>31<br/>22<br/>31<br/>22<br/>31<br/>22<br/>31<br/>22<br/>31<br/>22<br/>31<br/>22<br/>31<br/>22<br/>31<br/>22<br/>31<br/>22<br/>31<br/>22<br/>31<br/>22<br/>31<br/>22<br/>31<br/>22<br/>31<br/>22<br/>31<br/>22<br/>31<br/>22<br/>31<br/>22<br/>31<br/>22<br/>31<br/>22<br/>31<br/>22<br/>31<br/>22<br/>31<br/>22<br/>31<br/>22<br/>31<br/>22<br/>31<br/>22<br/>31<br/>22<br/>31<br/>22<br/>31<br/>22<br/>31<br/>22<br/>31<br/>22<br/>31<br/>22<br/>31<br/>22<br/>31<br/>22<br/>31<br/>22<br/>31<br/>22<br/>31<br/>22<br/>31<br/>22<br/>31<br/>22<br/>31<br/>22<br/>31<br/>22<br/>31<br/>22<br/>31<br/>22<br/>31<br/>22<br/>31<br/>22<br/>31<br/>22<br/>31<br/>22<br/>31<br/>22<br/>31<br/>22<br/>31<br/>22<br/>31<br/>22<br/>31<br/>22<br/>31<br/>22<br/>31<br/>22<br/>31<br/>22<br/>31<br/>22<br/>31<br/>22<br/>31<br/>31<br/>22<br/>31<br/>31<br/>31<br/>31<br/>31<br/>31<br/>31<br/>31<br/>31<br/>31<br/>31<br/>31<br/>31</td></td<>  | Val<br>23<br>25<br>10<br>04<br>15<br>02<br>05<br>11<br>14<br>3  | Player           ADEKOYA, Jubril           PETERS, Alec           GUEYE, Moussa           DORITY, LaVonte           WILLIAMS, Lexus           COLEMAN, Jordan           CAPOBIANCO, Boby           YEO, Clay           FERNANDEZ, Vashil           Team           Totals           FG % terheit: 9-30           State:           Cole, Service  | f<br>f<br>g<br>g<br>2n<br>2n<br>2n  | FG-FGA<br>2-5<br>2-7<br>3-6<br>9-18<br>0-4<br>1-8<br>5-7<br>0-0<br>0-3<br>22-58<br>d half: 13<br>d half: 2<br>d half: 7                      | 3-Pir<br>FG-FGA<br>0-1<br>2-6<br>0-0<br>1-2<br>0-2<br>0-1<br>1-2<br>0-0<br>0-0<br>0-0<br>4-14<br>4-14   | FT-FTA<br>3-5<br>2-2<br>0-1<br>2-2<br>1-2<br>6-8<br>3-5<br>0-0<br>0-0<br>17-25<br>3% Ga | Ref<br>0ff<br>1<br>0<br>6<br>2<br>0<br>3<br>4<br>0<br>1<br>3<br>20<br>me: 2                     | 00un<br>Def<br>2<br>6<br>7<br>2<br>5<br>0<br>4<br>0<br>4<br>3<br>3<br>3<br>2<br>2<br>5<br>0<br>4<br>3<br>3<br>3<br>2<br>2<br>5<br>0<br>4<br>3<br>3<br>3<br>3<br>3<br>3<br>3<br>3<br>3<br>3<br>3<br>3<br>3  | ds<br>Tot<br>3<br>6<br>13<br>4<br>5<br>3<br>8<br>0<br>5<br>6<br>53<br>3<br>2               | PF<br>1<br>3<br>4<br>2<br>0<br>2<br>5<br>0<br>2<br>5<br>0<br>2<br>19<br>3.6%   | 7<br>8<br>6<br>21<br>1<br>8<br>14<br>0<br>0            | 0<br>2<br>2<br>1<br>2<br>2<br>0<br>0<br>0           | 0<br>4<br>1<br>3<br>1<br>3<br>0<br>1                              | 0<br>1<br>4<br>0<br>0<br>2<br>0<br>1                | 0<br>0<br>2<br>1<br>0<br>1<br>0<br>0<br>4      | Mii<br>14<br>32<br>31<br>23<br>31<br>23<br>31<br>21<br>31<br>21<br>31<br>21<br>31<br>22<br>31<br>22<br>31<br>22<br>31<br>22<br>31<br>22<br>31<br>22<br>31<br>22<br>31<br>22<br>31<br>22<br>31<br>22<br>31<br>22<br>31<br>22<br>31<br>22<br>31<br>22<br>31<br>22<br>31<br>22<br>31<br>22<br>31<br>22<br>31<br>22<br>31<br>22<br>31<br>22<br>31<br>22<br>31<br>22<br>31<br>22<br>31<br>22<br>31<br>22<br>31<br>22<br>31<br>22<br>31<br>22<br>31<br>22<br>31<br>22<br>31<br>22<br>31<br>22<br>31<br>22<br>31<br>22<br>31<br>22<br>31<br>22<br>31<br>22<br>31<br>22<br>31<br>22<br>31<br>22<br>31<br>22<br>31<br>22<br>31<br>22<br>31<br>22<br>31<br>22<br>31<br>22<br>31<br>22<br>31<br>22<br>31<br>22<br>31<br>22<br>31<br>22<br>31<br>22<br>31<br>22<br>31<br>22<br>31<br>22<br>31<br>22<br>31<br>22<br>31<br>22<br>31<br>22<br>31<br>22<br>31<br>22<br>31<br>22<br>31<br>22<br>31<br>22<br>31<br>22<br>31<br>22<br>31<br>22<br>31<br>22<br>31<br>22<br>31<br>22<br>31<br>22<br>31<br>22<br>31<br>22<br>31<br>22<br>31<br>22<br>31<br>22<br>31<br>22<br>31<br>22<br>31<br>22<br>31<br>22<br>31<br>22<br>31<br>22<br>31<br>22<br>31<br>22<br>31<br>22<br>31<br>22<br>31<br>22<br>31<br>22<br>31<br>22<br>31<br>22<br>31<br>22<br>31<br>22<br>31<br>22<br>31<br>22<br>31<br>22<br>31<br>22<br>31<br>22<br>31<br>22<br>31<br>22<br>31<br>22<br>31<br>22<br>31<br>22<br>31<br>22<br>31<br>22<br>31<br>22<br>31<br>22<br>31<br>22<br>31<br>22<br>31<br>31<br>22<br>31<br>31<br>31<br>31<br>31<br>31<br>31<br>31<br>31<br>31<br>31<br>31<br>31                               |
| Saint Louis         39         28         67         Points         Paint         T/O         Chance         Break         Bend           Subscription         0.0 </td <td>Val<br/>##<br/>23<br/>25<br/>10<br/>04<br/>15<br/>02<br/>05<br/>11<br/>14<br/>3<br/>Offic</td> <td>Player<br/>ADEKOYA, Jubril<br/>PETERS, Alec<br/>GUEYE, Moussa<br/>DORITY, LaVortle<br/>WILLIAMS, Lesus<br/>CAPOBIANCO, Bobby<br/>YED, Clay<br/>FERNANDEZ, Vashil<br/>Team<br/>Totals<br/>FG % Ist Hait 9-28<br/>S 456<br/>PC % Ist Hait 9-28<br/>PC % PC %</td> <td>f<br/>f<br/>g<br/>g<br/>2n<br/>2n<br/>2n<br/>2n<br/>2n</td> <td>FG-FGA<br/>2-5<br/>2-7<br/>3-6<br/>9-18<br/>0-4<br/>1-8<br/>5-7<br/>0-0<br/>0-3<br/>22-58<br/>d half: 13<br/>d half: 2<br/>d half: 7<br/>rshaw</td> <td>3-Pir<br/>FG-FGA<br/>0-1<br/>2-6<br/>0-0<br/>1-2<br/>0-2<br/>0-1<br/>1-2<br/>0-0<br/>0-0<br/>0-0<br/>4-14<br/>4-14</td> <td>FT-FTA<br/>3-5<br/>2-2<br/>0-1<br/>2-2<br/>1-2<br/>6-8<br/>3-5<br/>0-0<br/>0-0<br/>17-25<br/>3% Ga</td> <td>Ref<br/>0ff<br/>1<br/>0<br/>6<br/>2<br/>0<br/>3<br/>4<br/>0<br/>1<br/>3<br/>20<br/>me: 2</td> <td>00un<br/>Def<br/>2<br/>6<br/>7<br/>2<br/>5<br/>0<br/>4<br/>0<br/>4<br/>3<br/>3<br/>3<br/>2<br/>2<br/>5<br/>0<br/>4<br/>3<br/>3<br/>3<br/>2<br/>2<br/>5<br/>0<br/>4<br/>3<br/>3<br/>3<br/>3<br/>2<br/>2<br/>5<br/>5<br/>0<br/>4<br/>3<br/>3<br/>3<br/>3<br/>3<br/>3<br/>3<br/>3<br/>3<br/>3<br/>3<br/>3<br/>3</td> <td>ds<br/>Tot<br/>3<br/>6<br/>13<br/>4<br/>5<br/>3<br/>8<br/>0<br/>5<br/>6<br/>53<br/>3<br/>2</td> <td>PF<br/>1<br/>3<br/>4<br/>2<br/>0<br/>2<br/>5<br/>0<br/>2<br/>5<br/>0<br/>2<br/>19<br/>3.6%</td> <td>7<br/>8<br/>6<br/>21<br/>1<br/>8<br/>14<br/>0<br/>0</td> <td>0<br/>2<br/>2<br/>1<br/>2<br/>2<br/>0<br/>0<br/>0</td> <td>0<br/>4<br/>1<br/>3<br/>1<br/>3<br/>0<br/>1</td> <td>0<br/>1<br/>4<br/>0<br/>0<br/>2<br/>0<br/>1</td> <td>0<br/>0<br/>2<br/>1<br/>0<br/>1<br/>0<br/>0<br/>4</td> <td>Mii<br/>14<br/>32<br/>31<br/>23<br/>31<br/>23<br/>31<br/>21<br/>31<br/>21<br/>31<br/>21<br/>31<br/>22<br/>31<br/>22<br/>31<br/>22<br/>31<br/>22<br/>31<br/>22<br/>31<br/>22<br/>31<br/>22<br/>31<br/>22<br/>31<br/>22<br/>31<br/>22<br/>31<br/>22<br/>31<br/>22<br/>31<br/>22<br/>31<br/>22<br/>31<br/>22<br/>31<br/>22<br/>31<br/>22<br/>31<br/>22<br/>31<br/>22<br/>31<br/>22<br/>31<br/>22<br/>31<br/>22<br/>31<br/>22<br/>31<br/>22<br/>31<br/>22<br/>31<br/>22<br/>31<br/>22<br/>31<br/>22<br/>31<br/>22<br/>31<br/>22<br/>31<br/>22<br/>31<br/>22<br/>31<br/>22<br/>31<br/>22<br/>31<br/>22<br/>31<br/>22<br/>31<br/>22<br/>31<br/>22<br/>31<br/>22<br/>31<br/>22<br/>31<br/>22<br/>31<br/>22<br/>31<br/>22<br/>31<br/>22<br/>31<br/>22<br/>31<br/>22<br/>31<br/>22<br/>31<br/>22<br/>31<br/>22<br/>31<br/>22<br/>31<br/>22<br/>31<br/>22<br/>31<br/>22<br/>31<br/>22<br/>31<br/>22<br/>31<br/>22<br/>31<br/>22<br/>31<br/>22<br/>31<br/>22<br/>31<br/>22<br/>31<br/>22<br/>31<br/>22<br/>31<br/>22<br/>31<br/>22<br/>31<br/>22<br/>31<br/>22<br/>31<br/>22<br/>31<br/>22<br/>31<br/>22<br/>31<br/>22<br/>31<br/>22<br/>31<br/>22<br/>31<br/>22<br/>31<br/>22<br/>31<br/>22<br/>31<br/>22<br/>31<br/>22<br/>31<br/>22<br/>31<br/>22<br/>31<br/>22<br/>31<br/>22<br/>31<br/>22<br/>31<br/>22<br/>31<br/>22<br/>31<br/>22<br/>31<br/>22<br/>31<br/>22<br/>31<br/>22<br/>31<br/>22<br/>31<br/>22<br/>31<br/>22<br/>31<br/>22<br/>31<br/>22<br/>31<br/>22<br/>31<br/>22<br/>31<br/>22<br/>31<br/>22<br/>31<br/>22<br/>31<br/>22<br/>31<br/>22<br/>31<br/>22<br/>31<br/>22<br/>31<br/>22<br/>31<br/>22<br/>31<br/>22<br/>31<br/>22<br/>31<br/>22<br/>31<br/>22<br/>31<br/>22<br/>31<br/>31<br/>22<br/>31<br/>31<br/>31<br/>31<br/>31<br/>31<br/>31<br/>31<br/>31<br/>31<br/>31<br/>31<br/>31</td> | Val<br>##<br>23<br>25<br>10<br>04<br>15<br>02<br>05<br>11<br>14<br>3<br>Offic                                   | Player<br>ADEKOYA, Jubril<br>PETERS, Alec<br>GUEYE, Moussa<br>DORITY, LaVortle<br>WILLIAMS, Lesus<br>CAPOBIANCO, Bobby<br>YED, Clay<br>FERNANDEZ, Vashil<br>Team<br>Totals<br>FG % Ist Hait 9-28<br>S 456<br>PC % Ist Hait 9-28<br>PC % PC %   | f<br>f<br>g<br>g<br>2n<br>2n<br>2n<br>2n<br>2n                                    | FG-FGA<br>2-5<br>2-7<br>3-6<br>9-18<br>0-4<br>1-8<br>5-7<br>0-0<br>0-3<br>22-58<br>d half: 13<br>d half: 2<br>d half: 7<br>rshaw             | 3-Pir<br>FG-FGA<br>0-1<br>2-6<br>0-0<br>1-2<br>0-2<br>0-1<br>1-2<br>0-0<br>0-0<br>0-0<br>4-14<br>4-14   | FT-FTA<br>3-5<br>2-2<br>0-1<br>2-2<br>1-2<br>6-8<br>3-5<br>0-0<br>0-0<br>17-25<br>3% Ga | Ref<br>0ff<br>1<br>0<br>6<br>2<br>0<br>3<br>4<br>0<br>1<br>3<br>20<br>me: 2                     | 00un<br>Def<br>2<br>6<br>7<br>2<br>5<br>0<br>4<br>0<br>4<br>3<br>3<br>3<br>2<br>2<br>5<br>0<br>4<br>3<br>3<br>3<br>2<br>2<br>5<br>0<br>4<br>3<br>3<br>3<br>3<br>2<br>2<br>5<br>5<br>0<br>4<br>3<br>3<br>3<br>3<br>3<br>3<br>3<br>3<br>3<br>3<br>3<br>3<br>3  | ds<br>Tot<br>3<br>6<br>13<br>4<br>5<br>3<br>8<br>0<br>5<br>6<br>53<br>3<br>2               | PF<br>1<br>3<br>4<br>2<br>0<br>2<br>5<br>0<br>2<br>5<br>0<br>2<br>19<br>3.6%   | 7<br>8<br>6<br>21<br>1<br>8<br>14<br>0<br>0            | 0<br>2<br>2<br>1<br>2<br>2<br>0<br>0<br>0           | 0<br>4<br>1<br>3<br>1<br>3<br>0<br>1                              | 0<br>1<br>4<br>0<br>0<br>2<br>0<br>1                | 0<br>0<br>2<br>1<br>0<br>1<br>0<br>0<br>4      | Mii<br>14<br>32<br>31<br>23<br>31<br>23<br>31<br>21<br>31<br>21<br>31<br>21<br>31<br>22<br>31<br>22<br>31<br>22<br>31<br>22<br>31<br>22<br>31<br>22<br>31<br>22<br>31<br>22<br>31<br>22<br>31<br>22<br>31<br>22<br>31<br>22<br>31<br>22<br>31<br>22<br>31<br>22<br>31<br>22<br>31<br>22<br>31<br>22<br>31<br>22<br>31<br>22<br>31<br>22<br>31<br>22<br>31<br>22<br>31<br>22<br>31<br>22<br>31<br>22<br>31<br>22<br>31<br>22<br>31<br>22<br>31<br>22<br>31<br>22<br>31<br>22<br>31<br>22<br>31<br>22<br>31<br>22<br>31<br>22<br>31<br>22<br>31<br>22<br>31<br>22<br>31<br>22<br>31<br>22<br>31<br>22<br>31<br>22<br>31<br>22<br>31<br>22<br>31<br>22<br>31<br>22<br>31<br>22<br>31<br>22<br>31<br>22<br>31<br>22<br>31<br>22<br>31<br>22<br>31<br>22<br>31<br>22<br>31<br>22<br>31<br>22<br>31<br>22<br>31<br>22<br>31<br>22<br>31<br>22<br>31<br>22<br>31<br>22<br>31<br>22<br>31<br>22<br>31<br>22<br>31<br>22<br>31<br>22<br>31<br>22<br>31<br>22<br>31<br>22<br>31<br>22<br>31<br>22<br>31<br>22<br>31<br>22<br>31<br>22<br>31<br>22<br>31<br>22<br>31<br>22<br>31<br>22<br>31<br>22<br>31<br>22<br>31<br>22<br>31<br>22<br>31<br>22<br>31<br>22<br>31<br>22<br>31<br>22<br>31<br>22<br>31<br>22<br>31<br>22<br>31<br>22<br>31<br>22<br>31<br>22<br>31<br>22<br>31<br>22<br>31<br>22<br>31<br>22<br>31<br>22<br>31<br>22<br>31<br>22<br>31<br>22<br>31<br>22<br>31<br>22<br>31<br>22<br>31<br>22<br>31<br>22<br>31<br>22<br>31<br>22<br>31<br>31<br>22<br>31<br>31<br>31<br>31<br>31<br>31<br>31<br>31<br>31<br>31<br>31<br>31<br>31                               |
| Sam could be control of the control   | Val<br>23<br>25<br>10<br>04<br>15<br>02<br>05<br>11<br>14<br>3<br>Offic<br>Tech                                 | Player<br>ADEKOYA, Jubril<br>PETERS, Akec<br>GUEYE, Moussa<br>DORITY, LaVonte<br>WILLIAMS, Lexus<br>COLEMAN, Jordan<br>CAPOBIANCO, Bobby<br>FERNANDEZ, Vashil<br>Totals<br>FERNANDEZ, Vashil<br>Totals<br>FG % Ist Hat. 2-32<br>SA 56%<br>SA 56%<br>To Totals<br>FG % Ist Hat. 2-32<br>SA 56%<br>Sa 54%<br>Totals<br>FG % Ist Hat. 2-32<br>SA 56%<br>Sa 54%<br>Dec Subsection New Key   | f<br>f<br>g<br>g<br>2n<br>2n<br>2n<br>2n<br>2n                                    | FG-FGA<br>2-5<br>2-7<br>3-6<br>9-18<br>0-4<br>1-8<br>5-7<br>0-0<br>0-3<br>22-58<br>d half: 13<br>d half: 2<br>d half: 7<br>rshaw             | 3-Pir<br>FG-FGA<br>0-1<br>2-6<br>0-0<br>1-2<br>0-2<br>0-1<br>1-2<br>0-0<br>0-0<br>0-0<br>4-14<br>4-14   | FT-FTA<br>3-5<br>2-2<br>0-1<br>2-2<br>1-2<br>6-8<br>3-5<br>0-0<br>0-0<br>17-25<br>3% Ga | Ref<br>0ff<br>1<br>0<br>6<br>2<br>0<br>3<br>4<br>0<br>1<br>3<br>20<br>me: 2                     | 00un<br>Def<br>2<br>6<br>7<br>2<br>5<br>0<br>4<br>0<br>4<br>3<br>3<br>3<br>2<br>2<br>5<br>0<br>4<br>3<br>3<br>3<br>2<br>2<br>5<br>0<br>4<br>3<br>3<br>3<br>3<br>2<br>2<br>5<br>5<br>0<br>4<br>3<br>3<br>3<br>3<br>3<br>3<br>3<br>3<br>3<br>3<br>3<br>3<br>3  | ds<br>Tot<br>3<br>6<br>13<br>4<br>5<br>3<br>8<br>0<br>5<br>6<br>53<br>3<br>2               | PF<br>1<br>3<br>4<br>2<br>0<br>2<br>5<br>0<br>2<br>5<br>0<br>2<br>19<br>3.6%   | 7<br>8<br>6<br>21<br>1<br>8<br>14<br>0<br>0            | 0<br>2<br>2<br>1<br>2<br>2<br>0<br>0<br>0           | 0<br>4<br>1<br>3<br>1<br>3<br>0<br>1                              | 0<br>1<br>4<br>0<br>0<br>2<br>0<br>1                | 0<br>0<br>2<br>1<br>0<br>1<br>0<br>0<br>4      | Mii<br>14<br>32<br>31<br>23<br>31<br>23<br>31<br>21<br>31<br>21<br>31<br>21<br>31<br>22<br>31<br>22<br>31<br>22<br>31<br>22<br>31<br>22<br>31<br>22<br>31<br>22<br>31<br>22<br>31<br>22<br>31<br>22<br>31<br>22<br>31<br>22<br>31<br>22<br>31<br>22<br>31<br>22<br>31<br>22<br>31<br>22<br>31<br>22<br>31<br>22<br>31<br>22<br>31<br>22<br>31<br>22<br>31<br>22<br>31<br>22<br>31<br>22<br>31<br>22<br>31<br>22<br>31<br>22<br>31<br>22<br>31<br>22<br>31<br>22<br>31<br>22<br>31<br>22<br>31<br>22<br>31<br>22<br>31<br>22<br>31<br>22<br>31<br>22<br>31<br>22<br>31<br>22<br>31<br>22<br>31<br>22<br>31<br>22<br>31<br>22<br>31<br>22<br>31<br>22<br>31<br>22<br>31<br>22<br>31<br>22<br>31<br>22<br>31<br>22<br>31<br>22<br>31<br>22<br>31<br>22<br>31<br>22<br>31<br>22<br>31<br>22<br>31<br>22<br>31<br>22<br>31<br>22<br>31<br>22<br>31<br>22<br>31<br>22<br>31<br>22<br>31<br>22<br>31<br>22<br>31<br>22<br>31<br>22<br>31<br>22<br>31<br>22<br>31<br>22<br>31<br>22<br>31<br>22<br>31<br>22<br>31<br>22<br>31<br>22<br>31<br>22<br>31<br>22<br>31<br>22<br>31<br>22<br>31<br>22<br>31<br>22<br>31<br>22<br>31<br>22<br>31<br>22<br>31<br>22<br>31<br>22<br>31<br>22<br>31<br>22<br>31<br>22<br>31<br>22<br>31<br>22<br>31<br>22<br>31<br>22<br>31<br>22<br>31<br>22<br>31<br>22<br>31<br>22<br>31<br>22<br>31<br>22<br>31<br>22<br>31<br>22<br>31<br>22<br>31<br>22<br>31<br>22<br>31<br>22<br>31<br>22<br>31<br>22<br>31<br>22<br>31<br>31<br>22<br>31<br>31<br>31<br>31<br>31<br>31<br>31<br>31<br>31<br>31<br>31<br>31<br>31                               |
|   | Val<br>23<br>25<br>10<br>04<br>15<br>02<br>05<br>11<br>14<br>3<br>Offic<br>Tech<br>Attei                        | Player<br>ADEROYA, Jubril<br>PETERS, Alec<br>GUEYE, Moussa<br>DORITY, LaVorle<br>WILLIAMS, Lerus<br>COLEMAN, Jordan<br>CAPOBIANCO, Bobby<br>CEOLEMAN, Jordan<br>CAPOBIANCO, Bobby<br>FERNANDEZ, Vashil<br>Totals<br>FERNANDEZ, Vashil<br>Totals<br>FG % Ist Hat. 6-96<br>8-46.5<br>5-55.4<br>File Stat Hat. 6-96<br>9-46.5<br>State Hat. 6-96 | f<br>f<br>g<br>g<br>2n<br>2n<br>2n<br>2n<br>2n<br>cher<br>parai                   | FG-FGA<br>2-5<br>2-7<br>3-6<br>9-18<br>0-4<br>1-8<br>5-7<br>0-0<br>0-3<br>22-58<br>d half: 13<br>d half: 2<br>d half: 7<br>sshaw<br>so-None. | 3-Ptr<br>FG-FGA<br>0-1<br>2-6<br>0-0<br>1-2<br>0-2<br>0-1<br>1-2<br>0-0<br>0-0<br>4-14<br>+32 40.0<br>+32 | FT-FTA<br>3-5<br>2-2<br>0-1<br>2-2<br>1-2<br>6-8<br>3-5<br>0-0<br>0-0<br>17-25<br>3% Ga | Ref<br>0ff<br>1<br>0<br>6<br>2<br>0<br>3<br>4<br>0<br>1<br>3<br>20<br>me: 2                     | 00un<br>Def<br>2<br>6<br>7<br>2<br>5<br>0<br>4<br>0<br>4<br>3<br>3<br>22-58<br>4<br>4-14<br>17-25  | ds<br>Tot<br>3<br>6<br>13<br>4<br>5<br>3<br>8<br>0<br>5<br>6<br>53<br>3<br>2<br>6          | PF<br>1<br>3<br>4<br>2<br>0<br>2<br>5<br>0<br>2<br>19<br>3.6%<br>3.6%<br>3.0%  | 7<br>8<br>6<br>21<br>1<br>8<br>14<br>0<br>0<br>0       | 0<br>2<br>2<br>1<br>2<br>2<br>0<br>0<br>0<br>0<br>9 | 0<br>4<br>1<br>4<br>3<br>1<br>3<br>0<br>1<br>1<br>7<br>2nd        | 0<br>1<br>4<br>0<br>0<br>0<br>2<br>0<br>1<br>1<br>8 | 0<br>0<br>2<br>1<br>0<br>1<br>0<br>0<br>4      | Mii<br>14<br>32<br>33<br>22<br>33<br>22<br>33<br>22<br>33<br>22<br>33<br>22<br>33<br>22<br>33<br>20<br>10<br>200<br>200<br>200<br>200<br>200<br>200<br>200<br>200<br>2  |
|   | Val<br>23<br>25<br>10<br>04<br>15<br>02<br>05<br>11<br>14<br>3<br>Offic<br>Tech<br>Atten<br>Sco                 | Player<br>ADEKOYA Jubril<br>PETERS, Alec<br>GUEYE, Moussa<br>DORTY, LaVorle<br>WILLIAMS, Lesus<br>CAPOBIANCO, Bobby<br>YEC, Clay<br>YEC, Clay<br>YEC, Clay<br>YEC, Clay<br>FERNANDEZ, Vashil<br>Totals<br>FG% tot Hate 5-27 25%,<br>G% tot Hate 1-57 25%,<br>G% tot Hate 1-57 25%,<br>G% tot Hate 1-57 25%,<br>G% tot Hate 1-57 25%,<br>Hate 1-56 1000000000000000000000000000000000000   | f<br>f<br>c<br>g<br>g<br>g<br>2n<br>2n<br>2n<br>2n<br>2n<br>1st                   | FG-FGA<br>2-5<br>2-7<br>3-6<br>9-18<br>0-4<br>1-8<br>5-7<br>0-0<br>0-3<br>22-58<br>d half: 13<br>d half: 2<br>d half: 7<br>rshaw<br>so-None. | 3-Ptr<br>FG-FGA<br>0-1<br>2-6<br>0-0<br>1-2<br>0-2<br>0-1<br>1-2<br>0-2<br>0-1<br>1-2<br>0-2<br>0-1<br>4-14<br>4-32<br>40.1<br>5-7<br>28.4<br>-10<br>70.1<br>0-0<br>0-0<br>0-0<br>0-0<br>0-0<br>0-0<br>0-1<br>1-2<br>0-2<br>0-1<br>1-2<br>0-2<br>0-1<br>1-2<br>0-2<br>0-0<br>0-0<br>0-0<br>0-0<br>0-0<br>0-0<br>0   | FT-FTA<br>3-5<br>2-2<br>0-1<br>2-2<br>1-2<br>6-8<br>3-5<br>0-0<br>0-0<br>17-25<br>3% Ga | Ref<br>0ff<br>1<br>0<br>6<br>2<br>0<br>3<br>4<br>0<br>1<br>3<br>20<br>me: 2                     | Def<br>2<br>6<br>7<br>2<br>5<br>0<br>4<br>0<br>4<br>3<br>3<br>3<br>3<br>2<br>2-58<br>4-14<br>7<br>7<br>2<br>5<br>0<br>4<br>0<br>4<br>3<br>3<br>3<br>7<br>7<br>2<br>5<br>0<br>7<br>7<br>2<br>5<br>0<br>7<br>8<br>7<br>7<br>2<br>5<br>7<br>8<br>7<br>7<br>8<br>7<br>9<br>7<br>8<br>7<br>8<br>7<br>8<br>7<br>8<br>9<br>8<br>7<br>8<br>9<br>8<br>9 | ds<br>Tot<br>3<br>6<br>13<br>4<br>5<br>3<br>8<br>0<br>5<br>6<br>53<br>3<br>2<br>6          | PF<br>1<br>3<br>4<br>2<br>5<br>0<br>2<br>5<br>0<br>2<br>19<br>7.9%<br>8.6%<br>8.0%                                   | 7<br>8<br>6<br>21<br>1<br>8<br>14<br>0<br>0<br>0<br>65 | 0<br>2<br>2<br>1<br>2<br>2<br>0<br>0<br>0<br>0<br>9 | 0<br>4<br>1<br>4<br>3<br>1<br>3<br>0<br>1<br>1<br>17              | 0<br>1<br>4<br>0<br>0<br>2<br>0<br>1<br>1<br>8      | 0<br>0<br>2<br>1<br>0<br>1<br>0<br>4<br>F      | Mii<br>14<br>33<br>21<br>31<br>23<br>31<br>21<br>31<br>21<br>31<br>20<br>20<br>20<br>20<br>20<br>20<br>20<br>20<br>20<br>20<br>20<br>20<br>20   |
| art FG - SI II 2nd-00:00 VAI PO 2nd-00:05 Score tied - 1 time   | Val<br>23<br>25<br>10<br>04<br>15<br>02<br>05<br>11<br>14<br>3<br>Offic<br>Tech<br>Atter<br>Scol<br>Sali<br>Val | Player<br>ADEROYA Jubril<br>PETERS, Alec<br>GUEYE, Moussa<br>DORITY, LaVorle<br>WILLIAMS, Lerus<br>CAPOBIANCO, Bobby<br>VEO, Clay<br>PERNANDEZ, Vashil<br>Totals<br>PESNANDEZ, Vashil<br>Totals<br>PESNANDEZ, Vashil<br>Totals<br>PESNANDEZ, Vashil<br>Refs, 1st Hat, 9-05<br>Staff, Ster Ster, 9-05<br>Staff, Ster Ster, PESNANDEZ, Vashil<br>Marco, Staff, Ster,  | f<br>f<br>g<br>g<br>g<br>2n<br>2n<br>2n<br>2n<br>2n<br>2n<br>2n<br>3n<br>2n<br>30 | FG-FGA<br>2-5<br>2-7<br>3-6<br>9-18<br>0-4<br>1-8<br>5-7<br>0-0<br>0-3<br>22-58<br>d half: 13<br>d half: 2<br>d half: 7<br>rshaw<br>so-None. | 3-Ptr<br>FG-FGA<br>0-1<br>2-6<br>0-0<br>1-2<br>0-2<br>0-1<br>1-2<br>0-2<br>0-1<br>1-2<br>0-2<br>0-1<br>4-14<br>4-32<br>40.1<br>5-7<br>28.4<br>-10<br>70.1<br>0-0<br>0-0<br>0-0<br>0-0<br>0-0<br>0-0<br>0-1<br>1-2<br>0-2<br>0-1<br>1-2<br>0-2<br>0-1<br>1-2<br>0-2<br>0-0<br>0-0<br>0-0<br>0-0<br>0-0<br>0-0<br>0   | FT-FTA<br>3-5<br>2-2<br>0-1<br>2-2<br>1-2<br>6-8<br>3-5<br>0-0<br>0-0<br>17-25<br>3% Ga | Ref<br>0ff<br>1<br>0<br>6<br>2<br>0<br>3<br>4<br>0<br>1<br>3<br>20<br>me: 2                     | 2<br>6<br>7<br>2<br>5<br>0<br>4<br>0<br>4<br>3<br>3<br>3<br>3<br>2<br>2-58<br>4<br>4-14<br>7-25<br>Point   | ds<br>Tot<br>3<br>6<br>13<br>4<br>5<br>6<br>5<br>6<br>5<br>3<br>2<br>6<br>5<br>3<br>2<br>6 | PF<br>1<br>3<br>4<br>2<br>0<br>2<br>5<br>0<br>2<br>5<br>0<br>2<br>19<br>7.9%<br>3.6%<br>N<br>Paint<br>34<br>34<br>34 | 7<br>8<br>6<br>21<br>1<br>8<br>14<br>0<br>0<br>0<br>65 | 0<br>2<br>2<br>1<br>2<br>2<br>0<br>0<br>0<br>0<br>9 | 0<br>4<br>1<br>4<br>3<br>1<br>3<br>0<br>1<br>1<br>17<br>2nd<br>20 | 0<br>1<br>4<br>0<br>0<br>2<br>0<br>1<br>1<br>8      | 0<br>0<br>2<br>1<br>0<br>1<br>0<br>0<br>4<br>F | Mii<br>14<br>32<br>21<br>32<br>31<br>22<br>31<br>22<br>31<br>22<br>31<br>22<br>31<br>22<br>31<br>22<br>31<br>22<br>31<br>22<br>31<br>22<br>31<br>22<br>31<br>22<br>31<br>22<br>31<br>22<br>31<br>22<br>31<br>22<br>31<br>22<br>31<br>22<br>31<br>22<br>31<br>22<br>31<br>22<br>31<br>22<br>31<br>22<br>31<br>22<br>31<br>22<br>31<br>22<br>31<br>22<br>31<br>22<br>31<br>22<br>31<br>22<br>31<br>22<br>31<br>22<br>31<br>22<br>31<br>22<br>31<br>22<br>31<br>22<br>31<br>22<br>31<br>22<br>31<br>22<br>31<br>22<br>31<br>22<br>31<br>22<br>31<br>22<br>31<br>22<br>31<br>22<br>31<br>22<br>31<br>22<br>31<br>22<br>31<br>22<br>31<br>22<br>31<br>22<br>31<br>22<br>31<br>22<br>31<br>22<br>31<br>22<br>31<br>22<br>31<br>22<br>31<br>22<br>31<br>22<br>31<br>22<br>31<br>22<br>31<br>22<br>31<br>22<br>31<br>22<br>31<br>22<br>31<br>22<br>31<br>22<br>31<br>22<br>31<br>22<br>31<br>22<br>31<br>22<br>31<br>22<br>31<br>22<br>31<br>22<br>31<br>22<br>31<br>22<br>31<br>22<br>31<br>22<br>31<br>22<br>31<br>22<br>31<br>22<br>31<br>22<br>31<br>22<br>31<br>22<br>31<br>22<br>31<br>22<br>31<br>22<br>31<br>22<br>31<br>22<br>31<br>22<br>31<br>22<br>31<br>22<br>31<br>22<br>31<br>22<br>31<br>22<br>31<br>22<br>31<br>22<br>31<br>22<br>31<br>22<br>31<br>22<br>31<br>22<br>31<br>22<br>31<br>22<br>31<br>22<br>31<br>22<br>31<br>22<br>31<br>23<br>31<br>23<br>31<br>23<br>31<br>23<br>31<br>23<br>31<br>23<br>31<br>23<br>31<br>31<br>31<br>31<br>31<br>31<br>31<br>31<br>31<br>31<br>31<br>31<br>31   |

Game #12 Saturday, Dec. 14, 2013 Valpo 80, Loyola Marymount 73

| Loyola Marymount vs Valparaiso   |                      |                            |                           |   |                        |                    |                |                    |                   |
|--|----------------------|----------------------------|---------------------------|---|------------------------|--------------------|----------------|--------------------|-------------------|
| 12/14/13 1:05 p.m. at Valparaiso. Ind. (ARC)   |                      |                            |                           |   |                        |                    |                |                    |                   |
| 12 14 16 1.00 p.m. at Vaparaido, ma. (110)   |                      |                            |                           |   |                        |                    |                |                    |                   |
| Loyola Marymount 73 • 6-4  |                      |                            |                           |   |                        |                    |                |                    |                   |
| Total 3-Pt   |                      |                            | ounds                     |   |                        |                    |                |                    |                   |
| # Player FG-FGA FG-FG  |                      |                            | Def Tot                   |   |                        |                    | Blk            | Sti                | Min               |
| 12 BLACKWELL, CJ f 2-4 0-1   |                      | 2                          | 0 2                       |   |                        | 0 0                | 1              | 0                  | 24                |
| 10 DICKINSON, Ben f 3-4 0-0  |                      | 1                          | 1 2                       | 4   |                        | 0 1                | 0              | 1                  | 13                |
| 32 LEVIN, Gabe f 4-12 0-0  |                      | 2                          | 2 4                       |   |                        | 2 5                | 2              | 1                  | 32                |
| on PAYNE, Evan g 2-8 0-2   |                      | 3                          | 1 4                       |   |                        | 1 3                | 1              | 0                  | 23                |
| IS IRELAND, Anthony g 6-18 1-6   |                      | 2                          | 2 4 3 4                   |   |                        | 8 2<br>1 0         | 0              | 2                  | 38                |
| 11 STOVER, Nick 1-1 0-0<br>15 OSBORNE Alex 3-6 0-0   |                      | 1                          | 3 4                       | 4   |                        | 1 0                | 0              | 1                  | 13                |
| 15 OSBORNE, Alex 3-6 0-0<br>23 FLINT, Chase 1-2 1-1  |                      | 2                          | 4 0                       | 2   |                        | 2 0                | 1              | 0                  | 21                |
| 42 MORNAR, Marin 4-4 0-0   |                      | 1                          | 1 2                       | 3   |                        | 0 1                | 1              | 0                  | 18                |
| Team   | , 0.0                | 4                          | 2 6                       | 5   | "                      | 0 1                |                |                    | 10                |
| Totals 26-59 2-10  | 0 19-28              |                            | 19 38                     | 26 7                                      | 3 1                    | 4 13               | 6              | 5                  | 200               |
| FG % 1st Half: 14-31 45.2% 2nd half: 12-28   | 10.0% 0-             |                            |                           |   |                        |                    |                |                    |                   |
|  |                      | me: 26<br>me: 2-           |                           | 4.1%                                      |                        |                    |                |                    | Deadba<br>Rebound |
|  |                      | me: 19                     |                           | 7.9%                                      |                        |                    |                |                    | 4                 |
| Total 3-Pt<br># Player FGA-FGA   |                      | Rebo<br>Off D              | ounds<br>Def Tot          | PF T                                      | ъl                     | а то               | Blk            | Stil               | Min               |
| 25 PETERS. Alec f 9-16 4-7   |                      | 2                          | 6 8                       |   |                        | 2 3                | 0              | 1                  | 36                |
| 10 GUEYE. Moussa c 2-4 0-0   |                      | 6                          | 2 8                       |   |                        | 0 2                | 2              | 0                  | 16                |
| 2 COLEMAN, Jordan g 3-9 0-2  |                      | 3                          | 1 4                       |   |                        | 2 1                | 0              | 1                  | 28                |
| M DORITY, LaVonte g 2-12 1-5   | 5-5                  | 0                          | 2 2                       | 0 1                                       | 0                      | 3 2                | 1              | 0                  | 34                |
| 11 YEO, Clay g 0-1 0-0   |                      | 0                          | 0 0                       | 2   |                        | 3 1                | 0              | 1                  | 12                |
| 16 CAPOBIANCO, Bobby 2-6 1-2   |                      | 4                          | 1 5                       | 5   |                        | 1 2                | 0              | 1                  | 20                |
| 14 FERNANDEZ, Vashil 2-2 0-0   |                      | 1                          | 2 3                       | 2   |                        | 0 1                | 1              | 1                  | 20                |
| 15 WILLIAMS, Lexus 0-3 0-1   |                      | 1                          | 1 2                       | 1   |                        | 1 1                | 1              | 0                  | 13                |
| 22 DAVIDSON, Nick 0-1 0-0  |                      | 0                          | 0 0                       | 0   |                        | 0 0                | 0              | 0                  | 2                 |
| 23 ADEKOYA, Jubril 1-1 0-0<br>32 CHADWICK, David 0-0 0-0   |                      | 0                          | 0 0                       | 1   | 7                      | 1 0                | 0              | 2                  | 17                |
| Team   | 0-0                  | 3                          | 4 7                       | U   | 0                      | 0 0                | U              | 0                  | 2                 |
|  | _                    | 3                          |                           |   | 10 1                   | 3 13               | 5              | 7                  | 200               |
| Totale 21.55 6.1   | 7 32.41              | 20 1                       | 10 30                     |   |                        |                    |                |                    | 200               |
| Totals 21-55 6-1   |                      |                            | 19 39                     |   |                        | 5 15               | 5              |                    |                   |
| FG % 1st Half: 8-32 25.0% 2nd half: 13-23  | 56.5% Ga             | me: 21                     | -55 3                     | 8.2%                                      | iol i                  | 3 13               | 5              | j,                 |                   |
| FG % 1st Half: 8-32 25.0% 2nd half: 13-23<br>3FG % 1st Half: 2-9 22.2% 2nd half: 4-8   | 56.5% Ga<br>50.0% Ga |                            | -55 3<br>-17 3            |   | iol i                  | 3 13               | J              | j,                 |                   |
| FG % 1st Half: 8-32 25.0% 2nd half: 13-23<br>3FG % 1st Half: 2-9 22.2% 2nd half: 4-8<br>FT % 1st Half: 11-13 84.6% 2nd half: 21-28   | 56.5% Ga<br>50.0% Ga | me: 21<br>me: 6-           | -55 3<br>-17 3            | 8.2%<br>5.3%                              | iol i                  | 3 13               | 5              | j,                 | Reboun            |
| FG % 1st Half: 8-32 25.0% 2nd half: 13-23<br>3FG % 1st Half: 2-9 22.2% 2nd half: 4-8<br>FT % 1st Half: 11-13 84.6% 2nd half: 21-28<br>2fficials: Rob Rorke, Horace Shields, Klaus Endrissat  | 56.5% Ga<br>50.0% Ga | me: 21<br>me: 6-           | -55 3<br>-17 3            | 8.2%<br>5.3%                              | iol i                  | 3 13               | 5              | j,                 | Reboun            |
| FG % 1st Half 8-32 25.0% 2nd half: 13-23<br>3FG % 1st Half: 2-9 22.2% 2nd half: 13-28<br>FT % 1st Half: 11-13 84.6% 2nd half: 21-28<br>2Micials: Rob Rorke, Horace Shields, Klaus Endrissat<br>Fechnical fout: coyol Marymourth.hone. Valparaise-None.   | 56.5% Ga<br>50.0% Ga | me: 21<br>me: 6-           | -55 3<br>-17 3            | 8.2%<br>5.3%                              |                        | 3 13               | 5              | j,                 | Reboun            |
| FG % 1st Halt: 8-32 25.0% 2nd halt: 13-23<br>3FG % 1st Halt: 2-9 22.2% 2nd halt: 4-8<br>FT % 1st Halt: 1-13 84.6% 2nd halt: 2-28<br>2ftcials: Rob Roke, Horace Shelds, Klaus Endrissat<br>fechnical four: Loyola Marymount-None. Vaparaiso-None.<br>tendance: 2548<br>Score by periods tst 2nd Total   | 56.5% Ga<br>50.0% Ga | me: 21<br>me: 6-<br>me: 32 | -55 3<br>-17 3<br>-41 7   | 8.2%<br>5.3%<br>8.0%                      | Off                    | 2nd                | Fa             | F                  | 4                 |
| FG % 1st Halt         8-32         25.0%         2nd halt         13-23           3FG % 1st Halt         2.9         2.2.7%         2nd halt         14.8           7FG % 1st Halt         1.3         8.6%         2nd halt         14.8           7FG % 1st Halt         1.3         8.6%         2nd halt         24.8           7Eris % 1st Halt         1.3         8.6%         2nd halt         24.8           7Eris % 1st Halt         1.3         8.6%         2nd halt         24.8           7Eris % 1st Halt         1.3         8.6%         2nd halt         24.8           7Eris % 1st Halt         2.6%         7.8         1.4         7.8           7Eris % 1st Halt         1.6         7.4         7.3         1.4         7.3 | 56.5% Ga<br>50.0% Ga | me: 21<br>me: 6-<br>me: 32 | -155 3<br>-17 3<br>2-41 7 | 8.2%<br>5.3%<br>8.0%<br>In<br>Paint       | Off<br>T/O             | 2nd<br>Chanc       | Fa<br>Bro      | F<br>F             | 4<br>Bench        |
| FG % 1st Halt: 8-32 25.0% 2nd halt: 13-23<br>3FG % 1st Halt: 2-9 22.2% 2nd halt: 4-8<br>FT % 1st Halt: 1-13 84.6% 2nd halt: 2-28<br>2ftcials: Rob Roke, Horace Shelds, Klaus Endrissat<br>fechnical four: Loyola Marymount-None. Vaparaiso-None.<br>tendance: 2548<br>Score by periods tst 2nd Total   | 56.5% Ga<br>50.0% Ga | me: 21<br>me: 6-<br>me: 32 | -55 3<br>-17 3<br>-41 7   | 8.2%<br>5.3%<br>8.0%                      | Off                    | 2nd                | Fa             | F<br>F<br>sak<br>0 |                   |
| FG % 1st Halt         6-32         25.0%         2nd halt         13-23           3FG % 1st Halt         2.9         2.2.%         2nd halt         14.8           7FG % 1st Halt         1.3         8.6%         2nd halt         14.8           7FG % 1st Halt         1.3         8.6%         2nd halt         2.4.8           7Edial: Rob Roke, Hones Shidek, Naue Endrissa         2nd halt         2.4.8         2.4.8           7Edial: Rob Roke, Hones Shidek, Naue Endrissa         5.4.8         2.4.8         2.4.8           Scote by periods         1.6         2.4.8         7.3.1         3.4.4         7.3  | 56.5% Ga<br>50.0% Ga | me: 21<br>me: 6-<br>me: 32 | Points                    | 8.2%<br>5.3%<br>8.0%<br>Paint<br>42<br>28 | Off<br>T/O<br>20<br>11 | 2nd<br>Chanc<br>18 | Fa<br>Bro<br>1 | F<br>F<br>sak<br>0 | Bench<br>21       |

### 2013-14 Valparaiso Men's Basketball Valparaiso Combined Team Statistics (as of Dec 17, 2013) All games

| RECORD:        | OVERALL | HOME | AWAY | NEUTRAL |
|----------------|---------|------|------|---------|
| ALL GAMES      | 7-5     | 6-2  | 1-3  | 0-0     |
| CONFERENCE     | 0-0     | 0-0  | 0-0  | 0-0     |
| NON-CONFERENCE | 7-5     | 6-2  | 1-3  | 0-0     |

|    |                   |       |      |      | Total   |      | 3-Poi   | nt   | F-Thro  | w     | I   | Rebou | nds |      |     |    |     |     |     |     |     |      |
|----|-------------------|-------|------|------|---------|------|---------|------|---------|-------|-----|-------|-----|------|-----|----|-----|-----|-----|-----|-----|------|
| ## | Player            | gp-gs | min  | avg  | fg-fga  | fg%  | 3fg-fga | 3fg% | ft-fta  | ft%   | off | def   | tot | avg  | pf  | dq | а   | to  | blk | stl | pts | avg  |
| 04 | DORITY, LaVonte   | 12-12 | 354  | 29.5 | 56-128  | .438 | 22-57   | .386 | 52-62   | .839  | 8   | 27    | 35  | 2.9  | 20  | 0  | 32  | 28  | 1   | 10  | 186 | 15.5 |
| 25 | PETERS, Alec      | 12-12 | 370  | 30.8 | 61-122  | .500 | 27-58   | .466 | 34-44   | .773  | 13  | 49    | 62  | 5.2  | 29  | 0  | 25  | 23  | 1   | 12  | 183 | 15.3 |
| 02 | COLEMAN, Jordan   | 11-6  | 296  | 26.9 | 37-87   | .425 | 5-28    | .179 | 49-61   | .803  | 16  | 35    | 51  | 4.6  | 29  | 1  | 20  | 17  | 7   | 8   | 128 | 11.6 |
| 05 | CAPOBIANCO, Bobby | 12-5  | 244  | 20.3 | 40-68   | .588 | 11-20   | .550 | 22-33   | .667  | 15  | 40    | 55  | 4.6  | 35  | 3  | 17  | 24  | 7   | 7   | 113 | 9.4  |
| 15 | WILLIAMS, Lexus   | 12-6  | 312  | 26.0 | 30-66   | .455 | 9-28    | .321 | 20-26   | .769  | 6   | 30    | 36  | 3.0  | 24  | 1  | 29  | 21  | 2   | 18  | 89  | 7.4  |
| 23 | ADEKOYA, Jubril   | 12-6  | 193  | 16.1 | 27-45   | .600 | 1-8     | .125 | 17-30   | .567  | 7   | 27    | 34  | 2.8  | 15  | 0  | 12  | 9   | 0   | 3   | 72  | 6.0  |
| 10 | GUEYE, Moussa     | 12-12 | 226  | 18.8 | 25-44   | .568 | 0-0     | .000 | 20-23   | .870  | 34  | 35    | 69  | 5.8  | 48  | 4  | 7   | 24  | 26  | 9   | 70  | 5.8  |
| 11 | YEO, Clay         | 12-1  | 203  | 16.9 | 23-53   | .434 | 9-22    | .409 | 9-12    | .750  | 7   | 14    | 21  | 1.8  | 20  | 0  | 21  | 11  | 1   | 4   | 64  | 5.3  |
| 14 | FERNANDEZ, Vashil | 12-0  | 187  | 15.6 | 14-27   | .519 | 0-0     | .000 | 17-28   | .607  | 15  | 41    | 56  | 4.7  | 30  | 2  | 2   | 16  | 11  | 2   | 45  | 3.8  |
| 32 | CHADWICK, David   | 7-0   | 49   | 7.0  | 10-16   | .625 | 2-4     | .500 | 1-4     | .250  | 2   | 2     | 4   | 0.6  | 0   | 0  | 4   | 1   | 1   | 1   | 23  | 3.3  |
| 22 | DAVIDSON, Nick    | 6-0   | 41   | 6.8  | 4-8     | .500 | 1-2     | .500 | 6-6     | 1.000 | 1   | 4     | 5   | 0.8  | 0   | 0  | 7   | 2   | 0   | 1   | 15  | 2.5  |
|    | Team              |       |      |      |         |      |         |      |         |       | 23  | 25    | 48  |      |     |    |     | 1   |     |     |     |      |
|    | Total             | 12    | 2475 |      | 327-664 | .492 | 87-227  | .383 | 247-329 | .751  | 147 | 329   | 476 | 39.7 | 250 | 11 | 176 | 177 | 57  | 75  | 988 | 82.3 |
|    | Opponents         | 12    | 2475 |      | 279-713 | .391 | 69-216  | .319 | 221-315 | .702  | 152 | 234   | 386 | 32.2 | 255 | -  | 159 | 138 | 51  | 88  | 848 | 70.7 |
|    |                   |       |      |      |         |      |         |      |         |       |     |       |     |      |     |    |     |     |     |     |     |      |

| TEAM STATISTICS       |     |     | VALP   | 0   | 0     | PP     |
|-----------------------|-----|-----|--------|-----|-------|--------|
| SCORING               |     |     | 98     | 38  | 8     | 348    |
| Points per game       |     |     | 82     | .3  | 7     | 0.7    |
| Scoring margin        |     |     | +11    | .7  |       | -      |
| FIELD GOALS-ATT       |     |     | 327-66 | 64  | 279-7 | 713    |
| Field goal pct        |     |     | .49    | 92  | .3    | 391    |
| 3 POINT FG-ATT        |     |     | 87-22  | 27  | 69-2  | 216    |
| 3-point FG pct        |     |     | .38    | 33  | .3    | 319    |
| 3-pt FG made per game | Э   |     | 7      | .3  |       | 5.8    |
| FREE THROWS-ATT       |     |     | 247-32 | 29  | 221-3 | 315    |
| Free throw pct        |     |     | .75    | 51  | .7    | 702    |
| F-Throws made per ga  | me  |     | 20     | .6  | 1     | 8.4    |
| REBOUNDS              |     |     | 47     | 76  | 3     | 386    |
| Rebounds per game     |     |     | 39     | .7  | 3     | 2.2    |
| Rebounding margin     |     |     | +7     |     |       | -      |
| ASSISTS               |     |     |        | 76  |       | 59     |
| Assists per game      |     |     | 14     |     | -     | 3.3    |
| TURNOVERS             |     |     |        | 77  |       | 38     |
| Turnovers per game    |     |     | 14     |     | 1     | 1.5    |
| Turnover margin       |     |     | -3     |     |       | -      |
| Assist/turnover ratio |     |     |        | .0  |       | 1.2    |
| STEALS                |     |     |        | 75  |       | 88     |
| Steals per game       |     |     | -      | .3  |       | 7.3    |
| BLOCKS                |     |     |        | 57  |       | 51     |
| Blocks per game       |     |     |        | .8  |       | 4.3    |
| ATTENDANCE            |     |     | 2160   |     | 266   |        |
| Home games-Avg/Gam    | ie  |     | 8-270  | )1  | 4-66  |        |
| Neutral site-Avg/Game |     |     |        | -   |       | 0-0    |
| Score by Periods      | 1st | 2nd | ОТ     | OT2 | ОТЗ   | Totals |
| Valparaiso            | 430 | 528 | 13     | 10  | 7     | 988    |
| Opponents             | 400 | 409 | 13     | 10  | 16    | 848    |

| Date     | Opponent             |     | Score   | Att.  |
|----------|----------------------|-----|---------|-------|
| 11/08/13 | MURRAY STATE         | W   | 77-74   | 4277  |
| 11/10/13 | NORTH PARK           | W   | 113-50  | 1844  |
| 11/13/13 | at Illinois          | L   | 52-64   | 13504 |
| 11/17/13 | at Ohio              | L   | 72-76   | 6144  |
| 11/20/13 | at Evansville        | L   | 92-100  | 4018  |
| 11/23/13 | JAMES MADISON        | W   | 81-49   | 2453  |
| 11/26/13 | UCF                  | W   | 85-70   | 2381  |
| 11/29/13 | MERCER               | Lo3 | 108-117 | 2574  |
| 11/30/13 | CINCINNATI CHRISTIAN | W   | 94-58   | 1965  |
| 12/4/13  | at Ball State        | W   | 69-50   | 2953  |
| 12/07/13 | SAINT LOUIS          | L   | 65-67   | 3564  |
| 12/14/13 | LOYOLA MARYMOUNT     | W   | 80-73   | 2548  |

\* - Conference game

### 2013-14 Valparaiso Men's Basketball Valparaiso Team Game-by-Game (as of Dec 19, 2013) All games

#### TEAM STATISTICS

|                      |          |         | [   | Total   |      | 3-Point | ers  | Free thr | ows  |     | Rebou | nds |      |     |     |     |     |     |     |      |
|----------------------|----------|---------|-----|---------|------|---------|------|----------|------|-----|-------|-----|------|-----|-----|-----|-----|-----|-----|------|
| Opponent             | Date     | Score   |     | fg-fga  | pct  | 3fg-fga | pct  | ft-fta   | pct  | off | def   | tot | avg  | pf  | а   | t/o | blk | stl | pts | avg  |
| MURRAY STATE         | 11/08/13 | 77-74   | W   | 24-55   | .436 | 3-13    | .231 | 26-38    | .684 | 14  | 30    | 44  | 44.0 | 24  | 9   | 16  | 3   | 6   | 77  | 77.0 |
| NORTH PARK           | 11/10/13 | 113-50  | W   | 40-57   | .702 | 12-18   | .667 | 21-27    | .778 | 6   | 33    | 39  | 41.5 | 14  | 23  | 10  | 10  | 12  | 113 | 95.0 |
| at Illinois          | 11/13/13 | 52-64   | L   | 17-52   | .327 | 7-18    | .389 | 11-20    | .550 | 9   | 27    | 36  | 39.7 | 20  | 7   | 12  | 5   | 4   | 52  | 80.7 |
| at Ohio              | 11/17/13 | 72-76   | L   | 20-54   | .370 | 6-21    | .286 | 26-32    | .813 | 16  | 27    | 43  | 40.5 | 24  | 8   | 19  | 4   | 5   | 72  | 78.5 |
| at Evansville        | 11/20/13 | 92-100  | L   | 35-57   | .614 | 12-25   | .480 | 10-15    | .667 | 8   | 16    | 24  | 37.2 | 28  | 17  | 15  | 7   | 4   | 92  | 81.2 |
| JAMES MADISON        | 11/23/13 | 81-49   | W   | 29-50   | .580 | 9-20    | .450 | 14-16    | .875 | 12  | 20    | 32  | 36.3 | 17  | 16  | 15  | 0   | 12  | 81  | 81.2 |
| UCF                  | 11/26/13 | 85-70   | W   | 26-48   | .542 | 6-20    | .300 | 27-33    | .818 | 10  | 24    | 34  | 36.0 | 21  | 17  | 9   | 6   | 5   | 85  | 81.7 |
| MERCER               | 11/29/13 | 108-117 | Lot | 35-74   | .473 | 9-29    | .310 | 29-32    | .906 | 11  | 31    | 42  | 36.8 | 29  | 19  | 20  | 0   | 6   | 108 | 85.0 |
| CINCINNATI CHRISTIAN | 11/30/13 | 94-58   | W   | 31-48   | .646 | 8-16    | .500 | 24-33    | .727 | 8   | 38    | 46  | 37.8 | 13  | 25  | 15  | 4   | 4   | 94  | 86.0 |
| at Ball State        | 12/4/13  | 69-50   | W   | 27-56   | .482 | 5-16    | .313 | 10-17    | .588 | 13  | 31    | 44  | 38.4 | 21  | 13  | 16  | 5   | 6   | 69  | 84.3 |
| SAINT LOUIS          | 12/07/13 | 65-67   | L   | 22-58   | .379 | 4-14    | .286 | 17-25    | .680 | 20  | 33    | 53  | 39.7 | 19  | 9   | 17  | 8   | 4   | 65  | 82.5 |
| LOYOLA MARYMOUNT     | 12/14/13 | 80-73   | W   | 21-55   | .382 | 6-17    | .353 | 32-41    | .780 | 20  | 19    | 39  | 39.7 | 20  | 13  | 13  | 5   | 7   | 80  | 82.3 |
| Valparaiso           |          | 988     |     | 327-664 | .492 | 87-227  | .383 | 247-329  | .751 | 147 | 329   | 476 | 39.7 | 250 | 176 | 177 | 57  | 75  | 988 | 82.3 |
| Opponents            |          | 848     |     | 279-713 | .391 | 69-216  | .319 | 221-315  | .702 | 152 | 234   | 386 | 32.2 | 255 | 159 | 138 | 51  | 88  | 848 | 70.7 |

Games played: 12 Points/game: 82.3 FG Pct: 49.2 3FG Pct: 38.3 FT Pct: 75.1 Rebounds/game: 39.7 Assists/game: 14.7 Turnovers/game: 14.8 Assist/turnover ratio: 1.0 Steals/game: 6.3 Blocks/game: 4.8

### 2013-14 Valparaiso Men's Basketball Valparaiso Points-Rebounds-Assists (as of Dec 19, 2013) All games

|                      |          |         |   | 02          | 04         | 05         | 10         | 11       | 14         | 15         |
|----------------------|----------|---------|---|-------------|------------|------------|------------|----------|------------|------------|
| Opponent             | Date     | Score   |   | COLEMAN, JO | DORITY,LAV | CAPOBIANCO | GUEYE,MOUS | YEO,CLAY | FERNANDEZ, | WILLIAMS,L |
| MURRAY STATE         | 11/08/13 | 77-74   | W | 16-8-1      | 9-2-1      | 9-4-1      | 4-6-0      | 5-3-3    | 14-7-0     | 8-1-1      |
| NORTH PARK           | 11/10/13 | 113-50  | W | 14-4-3      | 21-1-1     | 12-4-2     | 9-4-0      | 15-2-5   | 2-8-1      | 6-3-4      |
| at Illinois          | 11/13/13 | 52-64   | L | 15-8-2      | 12-2-2     | 6-3-1      | 0-2-0      | 3-4-0    | 2-5-0      | 5-4-1      |
| at Ohio              | 11/17/13 | 72-76   | L | 11-7-1      | 20-2-3     | 5-4-1      | 7-5-1      | 7-2-0    | 4-5-0      | 2-1-1      |
| at Evansville        | 11/20/13 | 92-100  | L | 12-3-1      | 17-3-3     | 9-1-1      | 6-4-0      | 6-0-1    | 0-1-0      | 8-2-4      |
| JAMES MADISON        | 11/23/13 | 81-49   | W | 16-3-4      | 15-3-5     | 6-3-1      | 4-11-1     | 3-0-2    | 2-2-0      | 12-1-2     |
| UCF                  | 11/26/13 | 85-70   | W | 15-3-3      | 12-3-3     | 14-9-2     | 8-3-1      | 0-0-0    | 2-4-1      | 10-1-4     |
| MERCER               | 11/29/13 | 108-117 | L | 0-1-0       | 31-5-6     | 23-10-2    | 6-6-0      | 3-2-1    | 2-0-0      | 15-4-3     |
| CINCINNATI CHRISTIAN | 11/30/13 | 94-58   | W | DNP         | 2-4-3      | 8-1-4      | 10-4-0     | 11-2-5   | 11-12-0    | 11-8-4     |
| at Ball State        | 12/4/13  | 69-50   | W | 9-7-1       | 16-4-1     | 0-3-1      | 4-3-2      | 9-6-1    | 2-4-0      | 9-4-2      |
| SAINT LOUIS          | 12/07/13 | 65-67   | L | 8-3-2       | 21-4-1     | 14-8-0     | 6-13-2     | 0-0-0    | 0-5-0      | 1-5-2      |
| LOYOLA MARYMOUNT     | 12/14/13 | 80-73   | W | 12-4-2      | 10-2-3     | 7-5-1      | 6-8-0      | 2-0-3    | 4-3-0      | 2-2-1      |

|                      |          |         |   | 22         | 23         | 25         | 32         |
|----------------------|----------|---------|---|------------|------------|------------|------------|
| Opponent             | Date     | Score   |   | DAVIDSON,N | ADEKOYA,JU | PETERS,ALE | CHADWICK,D |
| MURRAY STATE         | 11/08/13 | 77-74   | W | DNP        | 0-0-0      | 12-8-1     | 0-0-1      |
| NORTH PARK           | 11/10/13 | 113-50  | W | 5-3-2      | 11-2-1     | 9-4-3      | 9-2-1      |
| at Illinois          | 11/13/13 | 52-64   | L | 0-0-0      | 2-0-0      | 7-3-1      | 0-0-0      |
| at Ohio              | 11/17/13 | 72-76   | L | DNP        | 0-0-0      | 16-13-1    | 0-0-0      |
| at Evansville        | 11/20/13 | 92-100  | L | DNP        | 4-3-6      | 30-3-1     | DNP        |
| JAMES MADISON        | 11/23/13 | 81-49   | W | 0-0-0      | 8-4-0      | 15-2-1     | DNP        |
| UCF                  | 11/26/13 | 85-70   | W | DNP        | 8-3-0      | 16-3-3     | DNP        |
| MERCER               | 11/29/13 | 108-117 | L | DNP        | 6-3-2      | 22-9-5     | DNP        |
| CINCINNATI CHRISTIAN | 11/30/13 | 94-58   | W | 7-2-5      | 7-8-1      | 13-0-1     | 14-2-2     |
| at Ball State        | 12/4/13  | 69-50   | W | 3-0-0      | 12-8-1     | 5-3-4      | 0-0-0      |
| SAINT LOUIS          | 12/07/13 | 65-67   | L | DNP        | 7-3-0      | 8-6-2      | DNP        |
| LOYOLA MARYMOUNT     | 12/14/13 | 80-73   | W | 0-0-0      | 7-0-1      | 30-8-2     | 0-0-0      |

### 2013-14 Valparaiso Men's Basketball Valparaiso Game-by-Game Highs (as of Dec 19, 2013) All games

| Opponent             | Date     | Score   | Points             | Rebounds                          | Assists   | Steals  | Blocked shots    |
|----------------------|----------|---------|--------------------|-----------------------------------|---|---|------------------|
| MURRAY STATE         | 11/08/13 | 77-74   | 16-COLEMAN, Jordan | 8-PETERS, Alec<br>COLEMAN, Jordan | 3-YEO, Clay   | 1-PETERS, Alec<br>CAPOBIANCO, Bob<br>DORITY, LaVonte<br>YEO, Clay<br>WILLIAMS, Lexus<br>COLEMAN, Jordan | 2-GUEYE, Moussa  |
| NORTH PARK           | 11/10/13 | 113-50  | 21-DORITY, LaVonte | 8-FERNANDEZ, Vas                  | 5-YEO, Clay   | 4-WILLIAMS, Lexus   | 4-FERNANDEZ, Vas |
| at Illinois          | 11/13/13 | 52-64   | 15-COLEMAN, Jordan | 8-COLEMAN, Jordan                 | 2-DORITY, LaVonte<br>COLEMAN, Jordan                                  | 2-GUEYE, Moussa   | 3-GUEYE, Moussa  |
| at Ohio              | 11/17/13 | 72-76   | 20-DORITY, LaVonte | 13-PETERS, Alec                   | 3-DORITY, LaVonte   | 3-PETERS, Alec  | 2-GUEYE, Moussa  |
| at Evansville        | 11/20/13 | 92-100  | 30-PETERS, Alec    | 4-GUEYE, Moussa                   | 6-ADEKOYA, Jubril   | 1-DORITY, LaVonte<br>ADEKOYA, Jubril<br>PETERS, Alec<br>WILLIAMS, Lexus                                 | 4-GUEYE, Moussa  |
| JAMES MADISON        | 11/23/13 | 81-49   | 16-COLEMAN, Jordan | 11-GUEYE, Moussa                  | 5-DORITY, LaVonte   | 4-WILLIAMS, Lexus   | None             |
| UCF                  | 11/26/13 | 85-70   | 16-PETERS, Alec    | 9-CAPOBIANCO, Bo                  | 4-WILLIAMS, Lexus   | 3-CAPOBIANCO, Bo  | 3-CAPOBIANCO, Bo |
| MERCER               | 11/29/13 | 108-117 | 31-DORITY, LaVonte | 10-CAPOBIANCO, Bo                 | 6-DORITY, LaVonte   | 2-WILLIAMS, Lexus   | None             |
| CINCINNATI CHRISTIAN | 11/30/13 | 94-58   | 14-CHADWICK, David | 12-FERNANDEZ, Vas                 | 5-DAVIDSON, Nick<br>YEO, Clay   | 3-WILLIAMS, Lexus   | 2-GUEYE, Moussa  |
| at Ball State        | 12/4/13  | 69-50   | 16-DORITY, LaVonte | 8-ADEKOYA, Jubril                 | 4-PETERS, Alec  | 2-WILLIAMS, Lexus   | 3-GUEYE, Moussa  |
| SAINT LOUIS          | 12/07/13 | 65-67   | 21-DORITY, LaVonte | 13-GUEYE, Moussa                  | 2-WILLIAMS, Lexus<br>PETERS, Alec<br>GUEYE, Moussa<br>COLEMAN, Jordan | 2-DORITY, LaVonte   | 4-GUEYE, Moussa  |
| LOYOLA MARYMOUNT     | 12/14/13 | 80-73   | 30-PETERS, Alec    | 8-PETERS, Alec<br>GUEYE, Moussa   | 3-DORITY, LaVonte<br>YEO, Clay  | 2-ADEKOYA, Jubril   | 2-GUEYE, Moussa  |

### **Individual Career History**

| A | DEK | OYA, | Jubril |
|---|-----|------|--------|
|   |     |      |        |

|         |       |          | Total  |      | 3-Point | :    | F-Throw | s    |     | Rebo | ounds |     |    |    |     |    |     |     | Scori | ng  |
|---------|-------|----------|--------|------|---------|------|---------|------|-----|------|-------|-----|----|----|-----|----|-----|-----|-------|-----|
| Season  | gp-gs | min/avg  | fg-fga | pct  | fg-fga  | pct  | ft-fta  | pct  | off | def  | tot   | avg | pf | fo | ast | to | blk | stl | pts   | avg |
| 2013-14 | 12-6  | 193/16.1 | 27-45  | .600 | 1-8     | .125 | 17-30   | .567 | 7   | 27   | 34    | 2.8 | 15 | 0  | 12  | 9  | 0   | 3   | 72    | 6.0 |
| TOTAL   | 12-6  | 193/16.1 | 27-45  | .600 | 1-8     | .125 | 17-30   | .567 | 7   | 27   | 34    | 2.8 | 15 | 0  | 12  | 9  | 0   | 3   | 72    | 6.0 |

### CAPOBIANCO, Bobby

|          |       |           | Total   |      | 3-Point | [    | F-Throw | s    |     | Rebo | ounds |     |     |    |     |    |     |     | Scori | ng  |
|----------|-------|-----------|---------|------|---------|------|---------|------|-----|------|-------|-----|-----|----|-----|----|-----|-----|-------|-----|
| Season   | gp-gs | min/avg   | fg-fga  | pct  | fg-fga  | pct  | ft-fta  | pct  | off | def  | tot   | avg | pf  | fo | ast | to | blk | stl | pts   | avg |
| 2009-10* | 31-5  | 370/11.9  | 27-68   | .397 | 5-16    | .313 | 11-24   | .458 | 41  | 40   | 81    | 2.6 | 70  | 2  | 11  | 20 | 10  | 12  | 70    | 2.3 |
| 2010-11* | 26-0  | 165/6.3   | 9-19    | .474 | 0-3     | .000 | 8-16    | .500 | 14  | 17   | 31    | 1.2 | 44  | 0  | 6   | 9  | 3   | 3   | 26    | 1.0 |
| 2012-13  | 30-1  | 487/16.2  | 70-127  | .551 | 6-17    | .353 | 32-51   | .627 | 49  | 85   | 134   | 4.5 | 66  | 2  | 20  | 31 | 12  | 14  | 178   | 5.9 |
| 2013-14  | 12-5  | 244/20.3  | 40-68   | .588 | 11-20   | .550 | 22-33   | .667 | 15  | 40   | 55    | 4.6 | 35  | 3  | 17  | 24 | 7   | 7   | 113   | 9.4 |
| TOTAL    | 42-6  | 731/17.4  | 110-195 | .564 | 17-37   | .459 | 54-84   | .643 | 64  | 125  | 189   | 4.5 | 101 | 5  | 37  | 55 | 19  | 21  | 291   | 6.9 |
| All*     | 99-11 | 1266/12.8 | 146-282 | .518 | 22-56   | .393 | 73-124  | .589 | 119 | 182  | 301   | 3.0 | 215 | 7  | 54  | 84 | 32  | 36  | 387   | 3.9 |

\* Statistics from prior team/school

|          |       |         |        |      |         |       | CARTER, | , Keith |     |      |      |     |    |    |     |    |     |     |       |     |
|----------|-------|---------|--------|------|---------|-------|---------|---------|-----|------|------|-----|----|----|-----|----|-----|-----|-------|-----|
|          |       |         | Total  |      | 3-Point | t     | F-Throw | s       |     | Rebo | unds |     |    |    |     |    |     |     | Scori | ing |
| Season   | gp-gs | min/avg | fg-fga | pct  | fg-fga  | pct   | ft-fta  | pct     | off | def  | tot  | avg | pf | fo | ast | to | blk | stl | pts   | avg |
| 2012-13* | 3-0   | 39/13.0 | 3-4    | .750 | 2-2     | 1.000 | 1-3     | .333    | 0   | 3    | 3    | 1.0 | 3  | 0  | 3   | 1  | 0   | 1   | 9     | 3.0 |
| All*     | 3-0   | 39/13.0 | 3-4    | .750 | 2-2     | 1.000 | 1-3     | .333    | 0   | 3    | 3    | 1.0 | 3  | 0  | 3   | 1  | 0   | 1   | 9     | 3.0 |

\* Statistics from prior team/school

|          |       |         |        |      |         |      | CHADWIC | K, Dav | id  |      |      |     |    |    |     |    |     |     |        |     |
|----------|-------|---------|--------|------|---------|------|---------|--------|-----|------|------|-----|----|----|-----|----|-----|-----|--------|-----|
|          |       |         | Total  |      | 3-Point |      | F-Throv | vs     |     | Rebo | unds |     |    |    |     |    |     |     | Scorii | ng  |
| Season   | gp-gs | min/avg | fg-fga | pct  | fg-fga  | pct  | ft-fta  | pct    | off | def  | tot  | avg | pf | fo | ast | to | blk | stl | pts    | avg |
| 2010-11* | 22-0  | 138/6.3 | 16-27  | .593 | 1-8     | .125 | 2-4     | .500   | 6   | 15   | 21   | 1.0 | 11 | 0  | 4   | 4  | 3   | 1   | 35     | 1.6 |
| 2011-12* | 30-0  | 209/7.0 | 19-42  | .452 | 3-10    | .300 | 4-4     | 1.000  | 5   | 22   | 27   | 0.9 | 18 | 0  | 3   | 11 | 7   | 6   | 45     | 1.5 |
| 2013-14  | 7-0   | 49/7.0  | 10-16  | .625 | 2-4     | .500 | 1-4     | .250   | 2   | 2    | 4    | 0.6 | 0  | 0  | 4   | 1  | 1   | 1   | 23     | 3.3 |
| TOTAL    | 7-0   | 49/7.0  | 10-16  | .625 | 2-4     | .500 | 1-4     | .250   | 2   | 2    | 4    | 0.6 | 0  | 0  | 4   | 1  | 1   | 1   | 23     | 3.3 |
| All*     | 59-0  | 396/6.7 | 45-85  | .529 | 6-22    | .273 | 7-12    | .583   | 13  | 39   | 52   | 0.9 | 29 | 0  | 11  | 16 | 11  | 8   | 103    | 1.7 |

\* Statistics from prior team/school

|          |       |          |        |      |         |      | COLEMAN, | Jorda | an  |      |      |     |    |    |     |    |     |     |       |      |
|----------|-------|----------|--------|------|---------|------|----------|-------|-----|------|------|-----|----|----|-----|----|-----|-----|-------|------|
|          |       |          | Total  |      | 3-Point |      | F-Throw  | s     |     | Rebo | unds |     |    |    |     |    |     |     | Scori | ng   |
| Season   | gp-gs | min/avg  | fg-fga | pct  | fg-fga  | pct  | ft-fta   | pct   | off | def  | tot  | avg | pf | fo | ast | to | blk | stl | pts   | avg  |
| 2010-11* | 2-0   | 8/4.0    | 0-1    | .000 | 0-0     | .000 | 0-0      | .000  | 0   | 3    | 3    | 1.5 | 0  | 0  | 1   | 0  | 1   | 0   | 0     | 0.0  |
| 2012-13  | 29-0  | 432/14.9 | 46-109 | .422 | 11-37   | .297 | 25-43    | .581  | 25  | 48   | 73   | 2.5 | 45 | 1  | 11  | 25 | 9   | 18  | 128   | 4.4  |
| 2013-14  | 11-6  | 296/26.9 | 37-87  | .425 | 5-28    | .179 | 49-61    | .803  | 16  | 35   | 51   | 4.6 | 29 | 1  | 20  | 17 | 7   | 8   | 128   | 11.6 |
| TOTAL    | 40-6  | 728/18.2 | 83-196 | .423 | 16-65   | .246 | 74-104   | .712  | 41  | 83   | 124  | 3.1 | 74 | 2  | 31  | 42 | 16  | 26  | 256   | 6.4  |
| All*     | 42-6  | 736/17.5 | 83-197 | .421 | 16-65   | .246 | 74-104   | .712  | 41  | 86   | 127  | 3.0 | 74 | 2  | 32  | 42 | 17  | 26  | 256   | 6.1  |

\* Statistics from prior team/school

|         |       |         |        |      |         |      | DAVIDSO | N, Nic | (   |      |      |     |    |    |     |    |     |     |          |     |
|---------|-------|---------|--------|------|---------|------|---------|--------|-----|------|------|-----|----|----|-----|----|-----|-----|----------|-----|
|         |       |         | Total  |      | 3-Point |      | F-Throw | /s     |     | Rebo | unds |     |    |    |     |    |     |     | Scori    | ng  |
| Season  | gp-gs | min/avg | fg-fga | pct  | fg-fga  | pct  | ft-fta  | pct    | off | def  | tot  | avg | pf | fo | ast | to | blk | stl | pts      | avg |
| 2013-14 | 6-0   | 41/6.8  | 4-8    | .500 | 1-2     | .500 | 6-6     | 1.000  | 1   | 4    | 5    | 0.8 | 0  | 0  | 7   | 2  | 0   | 1   | 15<br>15 | 2.5 |
| TOTAL   | 6-0   | 41/6.8  | 4-8    | .500 | 1-2     | .500 | 6-6     | 1.000  | 1   | 4    | 5    | 0.8 | 0  | 0  | 1   | 2  | 0   | 1   | 15       | 2.5 |

### Individual Career History

### DORITY, LaVonte

|          |       |           | Total   |      | 3-Point |      | F-Throv | vs    |     | Rebo | unds |     |    |    |     |     |     |     | Scori | ing  |
|----------|-------|-----------|---------|------|---------|------|---------|-------|-----|------|------|-----|----|----|-----|-----|-----|-----|-------|------|
| Season   | gp-gs | min/avg   | fg-fga  | pct  | fg-fga  | pct  | ft-fta  | pct   | off | def  | tot  | avg | pf | fo | ast | to  | blk | stl | pts   | avg  |
| 2010-11* | 26-0  | 149/5.7   | 6-19    | .316 | 2-7     | .286 | 4-4     | 1.000 | 2   | 6    | 8    | 0.3 | 14 | 0  | 11  | 14  | 0   | 2   | 18    | 0.7  |
| 2011-12* | 9-7   | 136/15.1  | 8-25    | .320 | 5-11    | .455 | 6-6     | 1.000 | 4   | 6    | 10   | 1.1 | 10 | 0  | 16  | 7   | 0   | 2   | 27    | 3.0  |
| 2012-13  | 25-4  | 533/21.3  | 65-175  | .371 | 23-74   | .311 | 62-75   | .827  | 9   | 21   | 30   | 1.2 | 45 | 0  | 47  | 52  | 2   | 18  | 215   | 8.6  |
| 2013-14  | 12-12 | 354/29.5  | 56-128  | .438 | 22-57   | .386 | 52-62   | .839  | 8   | 27   | 35   | 2.9 | 20 | 0  | 32  | 28  | 1   | 10  | 186   | 15.5 |
| TOTAL    | 37-16 | 887/24.0  | 121-303 | .399 | 45-131  | .344 | 114-137 | .832  | 17  | 48   | 65   | 1.8 | 65 | 0  | 79  | 80  | 3   | 28  | 401   | 10.8 |
| All*     | 72-23 | 1172/16.3 | 135-347 | .389 | 52-149  | .349 | 124-147 | .844  | 23  | 60   | 83   | 1.2 | 89 | 0  | 106 | 101 | 3   | 32  | 446   | 6.2  |

\* Statistics from prior team/school

|         |       |          |        |      |         | F    | ERNANDE  | Z, Vas | hil |      |      |     |    |    |     |    |     |     |       |     |
|---------|-------|----------|--------|------|---------|------|----------|--------|-----|------|------|-----|----|----|-----|----|-----|-----|-------|-----|
|         |       |          | Total  |      | 3-Point |      | F-Throw  | s      |     | Rebo | unds |     |    |    |     |    |     |     | Scori | ng  |
| Season  | gp-gs | min/avg  | fg-fga | pct  | fg-fga  | pct  | ft-fta   | pct    | off | def  | tot  | avg | pf | fo | ast | to | blk | stl | pts   | avg |
| 2012-13 | 27-0  | 197/7.3  | 13-22  | .591 | 0-0     | .000 | 4-14     | .286   | 10  | 28   | 38   | 1.4 | 29 | 0  | 4   | 18 | 14  | 2   | 30    | 1.1 |
| 2013-14 | 12-0  | 187/15.6 | 14-27  | .519 | 0-0     | .000 | 17-28    | .607   | 15  | 41   | 56   | 4.7 | 30 | 2  | 2   | 16 | 11  | 2   | 45    | 3.8 |
| TOTAL   | 39-0  | 384/9.8  | 27-49  | .551 | 0-0     |      |          |        |     |      | 94   | 2.4 | 59 | 2  | 6   | 34 | 25  | 4   | 75    | 1.9 |
|         |       |          |        | •    |         |      |          |        |     |      |      |     |    |    |     |    |     |     |       |     |
|         |       |          |        |      |         |      | GUEYE, M | loussa | 3   |      |      |     |    |    |     |    |     |     |       |     |

|          |       |          | Total  |      | 3-Point |      | F-Throw | s    |     | Rebo | ounds |     |     |    |     |    |     |     | Scori | ng  |
|----------|-------|----------|--------|------|---------|------|---------|------|-----|------|-------|-----|-----|----|-----|----|-----|-----|-------|-----|
| Season   | gp-gs | min/avg  | fg-fga | pct  | fg-fga  | pct  | ft-fta  | pct  | off | def  | tot   | avg | pf  | fo | ast | to | blk | stl | pts   | avg |
| 2011-12* | 12-3  | 96/8.0   | 5-13   | .385 | 0-0     | .000 | 8-12    | .667 | 9   | 13   | 22    | 1.8 | 22  | 0  | 2   | 17 | 11  | 0   | 18    | 1.5 |
| 2012-13* | 36-27 | 556/15.4 | 19-51  | .373 | 0-0     | .000 | 11-26   | .423 | 48  | 93   | 141   | 3.9 | 98  | 3  | 3   | 44 | 52  | 9   | 49    | 1.4 |
| 2013-14  | 12-12 | 226/18.8 | 25-44  | .568 | 0-0     | .000 | 20-23   | .870 | 34  | 35   | 69    | 5.8 | 48  | 4  | 7   | 24 | 26  | 9   | 70    | 5.8 |
| TOTAL    | 12-12 | 226/18.8 | 25-44  | .568 | 0-0     | .000 | 20-23   | .870 | 34  | 35   | 69    | 5.8 | 48  | 4  | 7   | 24 | 26  | 9   | 70    | 5.8 |
| All*     | 60-42 | 878/14.6 | 49-108 | .454 | 0-0     | .000 | 39-61   | .639 | 91  | 141  | 232   | 3.9 | 168 | 7  | 12  | 85 | 89  | 18  | 137   | 2.3 |

\* Statistics from prior team/school

|                  |                |                      |                  |              |                |              | PETERS         | , Alec       |          |          |          |            |          |        |          |          |        |          |            |              |
|------------------|----------------|----------------------|------------------|--------------|----------------|--------------|----------------|--------------|----------|----------|----------|------------|----------|--------|----------|----------|--------|----------|------------|--------------|
|                  |                |                      | Total            |              | 3-Point        |              | F-Throw        | s            |          | Rebo     | unds     |            |          |        |          |          |        |          | Scori      | ing          |
| Season           | gp-gs          | min/avg              | fg-fga           | pct          | fg-fga         | pct          | ft-fta         | pct          | off      | def      | tot      | avg        | pf       | fo     | ast      | to       | blk    | stl      | pts        | avg          |
| 2013-14<br>TOTAL | 12-12<br>12-12 | 370/30.8<br>370/30.8 | 61-122<br>61-122 | .500<br>.500 | 27-58<br>27-58 | .466<br>.466 | 34-44<br>34-44 | .773<br>.773 | 13<br>13 | 49<br>49 | 62<br>62 | 5.2<br>5.2 | 29<br>29 | 0<br>0 | 25<br>25 | 23<br>23 | 1<br>1 | 12<br>12 | 183<br>183 | 15.3<br>15.3 |

### WILLIAMS, Lexus

|         |       |          | Total  |      | 3-Point |      | F-Throw | s    |     | Rebo | unds |     |    |    |     |    |     |     | Scori | ng  |
|---------|-------|----------|--------|------|---------|------|---------|------|-----|------|------|-----|----|----|-----|----|-----|-----|-------|-----|
| Season  | gp-gs | min/avg  | fg-fga | pct  | fg-fga  | pct  | ft-fta  | pct  | off | def  | tot  | avg | pf | fo | ast | to | blk | stl | pts   | avg |
| 2013-14 | 12-6  | 312/26.0 | 30-66  | .455 | 9-28    | .321 | 20-26   | .769 | 6   | 30   | 36   | 3.0 | 24 | 1  | 29  | 21 | 2   | 18  | 89    | 7.4 |
| TOTAL   | 12-6  | 312/26.0 | 30-66  | .455 | 9-28    | .321 | 20-26   | .769 | 6   | 30   | 36   | 3.0 | 24 | 1  | 29  | 21 | 2   | 18  | 89    | 7.4 |

|                  |              |                      |                |              |              |              | YEO, C       | Clay         |        |          |          |            |          |        |          |          |        |        |          |            |
|------------------|--------------|----------------------|----------------|--------------|--------------|--------------|--------------|--------------|--------|----------|----------|------------|----------|--------|----------|----------|--------|--------|----------|------------|
|                  |              |                      | Total          |              | 3-Point      |              | F-Throw      | s            |        | Rebo     | unds     |            |          |        |          |          |        |        | Scori    | ng         |
| Season           | gp-gs        | min/avg              | fg-fga         | pct          | fg-fga       | pct          | ft-fta       | pct          | off    | def      | tot      | avg        | pf       | fo     | ast      | to       | blk    | stl    | pts      | avg        |
| 2013-14<br>TOTAL | 12-1<br>12-1 | 203/16.9<br>203/16.9 | 23-53<br>23-53 | .434<br>.434 | 9-22<br>9-22 | .409<br>.409 | 9-12<br>9-12 | .750<br>.750 | 7<br>7 | 14<br>14 | 21<br>21 | 1.8<br>1.8 | 20<br>20 | 0<br>0 | 21<br>21 | 11<br>11 | 1<br>1 | 4<br>4 | 64<br>64 | 5.3<br>5.3 |